JANUARY 8, 2024

BE IT REMEMBERED that the Board of Commissioners of Montgomery

County, Tennessee, met in regular session, on Monday, January 8, 2024, at

6:00 P.M. Present and presiding, the Hon. Wes Golden, County Mayor (Chairman).

Also present, Lee Harrell, Chief of Staff, Alison Kruger, Chief Deputy of Operations

(County Clerk), John Fuson, Sheriff, Tim Harvey, County Attorney, Jeff Taylor,

Director of Accounts and Budgets, and the following Commissioners:

Joshua Beal Nathan Burkholder Carmelle Chandler Joe Creek Billy Frye Ryan Gallant John Gannon David Harper Jason Knight Michael Lankford Rashidah Leverett Jorge Padro Lisa Prichard Chris Rasnic Rickey Ray David Shelton Autumn Simmons Joe Smith Tangi Smith Jeremiah Walker Walker Woodruff

PRESENT: 21

ABSENT: None

When and where the following proceedings were had and entered of record,

to-wit:

BOARD OF COMMISSIONERS

<u>AGENDA</u>

CALL TO ORDER – Sheriff John Fuson

PLEDGE OF ALLEGIANCE - Commissioner David Harper

INVOCATION – Chaplain Jeremiah Walker

ROLL CALL

<u>CITIZENS TO ADDRESS THE COMMISSION</u> - Any member of the public wishing to make public comment should notify the chair or secretary of the meeting of their desire to speak, or at the time the "Public Comment Period" is called, and they will be allowed to speak as required by the statute and the internal rules as allowed.

PRESENTATIONS - New Highway Dept. Facility Overview -- Highway Supervisor Jeff Bryant

ZONING RESOLUTIONS

- CZ-20-2023 Application of Wanda G. Darnell from AG to E-1
- CZ-21-2023 Application of Carolyn Jackson Houston from AG to R-1
- CZ-22-2023 Application of Arnold Gebers from R-3 to O-1

RESOLUTIONS

24-1-1*	Resolution to Amend the Budgets of Various Funds for Fiscal Year 2024 in Certain Areas of Revenues and Expenditures
24-1-2*	Resolution to Adopt the 2018 Edition of the International Energy Conservation Code with Amendments, and Amendment to the 2018 Residential Code
24-1-3*	Resolution Appropriating Funds from the Opioid Abatement Settlement to Contribute to the Mid-Cumberland Human Resource Agency (MCHRA) in an Amount Not to Exceed Seventy-Five Thousand Dollars (\$75,000) that Will Be Used Towards the Recovery of Those with Substance Use Disorders (SUDS)
24-1-4*	Resolution Authorizing Funding in an Amount Not to Exceed Sixty-Five Thousand Dollars (\$65,000) for Purchase of Property Located on Pageant Lane
24-1-5*	Resolution Amending the Budget of the Montgomery County Election Commission for Replacement Equipment
Adoption:	*Commission Minutes dated December 11, 2023 *County Clerk's Report and Notary List *Nominating Committee Nominations *County Mayor Nominations & Appointments

CONSENT AGENDA

1

*All items in this portion of the agenda are considered to be routine and non-controversial by the County Commission and may be approved by one motion; however, a member of the County Commission may request that an item be removed for separate consideration.

VERBAL REPORTS

1. Health Council – Commissioner Jason Knight

ł

,

REPORTS FILED

- 1. Building & Codes Monthly Reports
- 2. Trustee's Reports
- 3. Accounts & Budgets Reports

ANNOUNCEMENTS

ADJOURN – Sheriff John Fuson

The floor was opened for the Public Comment Period. No speakers came forward.

1

,

,

Jeff Bryant, Highway Supervisor, presented an overview of the new Highway Department Facility.

•

RESOLUTION OF THE MONTGOMERY COUNTY BOARD OF COMMISSIONERS AMENDING THE ZONE CLASSIFICATION OF THE PROPERTY OF WANDA G DARNELL

WHEREAS, an application for a zone change from AG Agricultural District to E-1 Single-Family Estate District has been

submitted by Wanda G Darnell and

WHEREAS, said property is identified as County Tax Map 071, parcel 052.00, containing 1.36 +/- acres, situated in Civil District 13,

located A parcel of land fronting on the southeast frontage of Indian Mound Rd., 970 +/- feet southwest of the Indian mound Rd. & Caps Rd.

intersection; and

WHEREAS, said property is described as follows:

Beginning at a new iron pin in the southeast margin of Indian Mound Road, said iron pin being south 47 degrees 58 minutes 22 seconds west 942.35 feet from the centerline intersection of Caps Road and Indian Mound Road; thence leaving said margin along the Jimmy Huchison property (recorded in Volume 1013, Page 336) south 16 degrees 14 minutes 25 seconds east 144.00 feet to a new iron pin; thence north 69 degrees 58 minutes 09 seconds east 231.00 feet to a new iron pin; thence along the J. E. Hutchison property (recorded in Volume 125, Page 608) south 11 degrees 38 minutes 32 seconds east 210.00 feet to an old iron pin at a 6 inch Hickory Tree; thence along the Cassandra Welch property (recorded in Volume 1214, Page 620) south 76 degrees 54 minutes 55 seconds west 245.66 feet to an old iron pin at a grader blade; thence along the Wanda Darnell property north 23 degrees 06 minutes 58 seconds west 308.44 feet to an old iron pin at a grader blade and in the southerly margin of Indian Mound Road; thence along said margin north 58 degrees 46 minutes 39 seconds east 70.84 feet to the point of beginning.

WHEREAS, the Planning Commission staff recommends APPROVAL and the Regional Planning Commission recommends APPROVAL of said application.

NOW, THEREFORE, BE IT RESOLVED by the Montgomery County Board of County Commissioners assembled in regular session

on this 8th day of January, 2024 that the zone classification of the property of Wanda G Darnell from AG to E-1 is hereby approved.

Duly passed and approved this 8th day of January, 2024.

Sponsor Commissioner

ma Kipu and that the mon Cottain Attested: **County Clerk**

Gunnon Approved

County Mayor



COUNTY ZONING ACTIONS

The following case(s) will be considered for final action at the formal session of the Board of County Commissioners meeting on: Monday, January 8, 2024. The public hearing will be held on: Tuesday, January 2, 2024.

CASENUMBER CZ-20-2023

Applicant: Wanda G Darnell

Location: A parcel of land fronting on the southeast frontage of Indian Mound Rd., 970 +/- feet southwest of the Indian mound Rd. & Caps Rd. intersection.
 Request: AG Agricultural District to E-1 Single-Family Estate District
 County Commission District: 7
 STAFF RECOMMENDATION: APPROVAL
 PLANNING COMMISSION RECOMMENDATION: APPROVAL

CASE NUMBER: CZ-21-2023 Applicant: Carolyn Jackson Houston

 Location: A tract of land located at the southern terminus of Ireland Way. Further identified as South of Dover Rd. & west of S. Liberty Church Rd.
 Request: AG Agricultural District to R-1 Single-Family Residential District
 County Commission District: 7
 STAFF RECOMMENDATION: APPROVAL

PLANNING COMMISSION RECOMMENDATION: APPROVAL

CASE NUMBER: CZ-22-2023 Arnold Gebers Applicant: Dale Brown Agent: A portion of a tract of land fronting on the southeast forntage of SR Highway 76, 1,000 +/-Location: feet northeast of the SR Highway 76 & N. Woodson Rd. intersection. **R-3** Three Family Residential District to Request: O-1 Office District. đ County Commission District: 15 STAFF RECOMMENDATION: DISAPPROVAL PLANNING COMMISSION RECOMMENDATION: APPROVAL

٠. .

<u>CLARKSVILLE-MONTGOMERY COUNTY REGIONAL PLANNING</u> <u>STAFF REVIEW - ZONING</u>

RPC MEETING DATE 12/21/2023

CASE NUMBER: CZ - 20 - 2023

NAME OF APPLICANT: Wanda G Darnell

AGENT:

GENERAL INFORMATION

TAX PLAT: <u>071</u>

PARCEL(S): 052.00

ACREAGE TO BE REZONED: 1.36 +/-

PRESENT ZONING: AG

PROPOSED ZONING: <u>E-1</u>

EXTENSION OF ZONING CLASSIFICATION: <u>NO</u>

PROPERTY LOCATION: <u>A parcel of land fronting on the southeast frontage of Indian Mound Rd.</u> 970 +/- feet southwest of the Indian mound Rd. & Caps Rd. intersection.

CITY COUNCIL WARD: COUNTY COMMISSION DISTRICT: 7 CIVIL DISTRICT: 9

DESCRIPTION OF PROPERTY: An fairly level grassland parcel of land.

APPLICANT'S STATEMENT The property was created in 1974 as 1.36, the owner wishes to bring this property in FOR PROPOSED USE: conformance with zoning. E-1 is the most logical choice.

GROWTH PLAN AREA: <u>RA</u> PLANNING AREA: Woodlawn

PREVIOUS ZONING HISTORY:

CLARKSVILLE-MONTGOMERY COUNTY REGIONAL PLANNING

STAFF REVIEW - ZONING

`		
DEP	ARTMENT COMMENTS CZ 20 2023	
 ☐ FIRE DEPARTMENT ☑ EMERGENCY MANAGEMENT ☑ SHERIFFS DEPT. ☐ DIV. OF GROUND WATER ☐ HOUSING AUTHORITY ☐ COMMON DESIGN REVIEW BOARD ☐ GAS & WATER DEPT. (DIGITAL ONLY) ☐ CUNNINGHAM U/D (DIGITAL ONLY) ☐ EAST MONT. U/D (DIGITAL ONLY) 	 WOODLAWN U/D (DIGITAL ONLY) CITY STREET DEPT. (DIGITAL ONLY) COUNTY HWY. DEPT. (DIGITAL ONLY) COUNTY HWY. DEPT. (DIGITAL ONLY) CEMC (DIGITAL ONLY) CEMC (DIGITAL ONLY) CDE (DIGITAL ONLY) COUNTY BLDG DEPT. (DIGITAL ONLY) SCHOOL SYSTEM OPS. (DIGITAL ONLY) 	
1. CITY ENGINEER/UTILITY DISTRICT:	Department responded. No concerns listed.	
2. STREET DEPARTMENT/ COUNTY HIGHWAY DEPARTMENT: 3. DRAINAGE COMMENTS:	<u>Department responded. No concerns listed.</u> <u>Department responded. No concerns listed.</u>	
J. DAMING COMPLETE		
4. CDE/CEMC:	No Comment(s) Received	
5. FIRE DEPT/EMERGENCY MGT.:	Department responded. No concerns listed.	
6. POLICE DEPT/SHERIFF'S OFFICE:	No Comment(s) Received	
7. CITY BUILDING DEPARTMENT/ COUNTY BUILDING DEPARTMENT:	Department responded. No concerns listed.	
8. SCHOOL SYSTEM:		

ELEMENTARY: WOODLAWN MIDDLE SCHOOL: NEW PROVIDENCE HIGH SCHOOL: NORTHWEST

9. FT. CAMPBELL:

. .

CLARKSVILLE-MONTGOMERY COUNTY REGIONAL PLANNING STAFF REVIEW - ZONING

PLANNING STAFF'S STUDY AND RECOMMENDATION

CZ 20 2023

IMPACT OF PROPOSED USE ON <u>Minimal</u> SURROUNDING DEVELOPMENT:

INFRASTRUCTURE:

WATER SOURCE: WOODLAWN UD

SEWER SOURCE: SEPTIC

STREET/ROAD ACCESSIBILITY: Indian Mound Rd.

DRAINAGE COMMENTS:

RESIDENTIAL DEVELOPMENT

APPLICANT'S ESTIMATES HISTORICAL ESTIMATES

1

LOTS/UNITS:

POPULATION:

APPLICABLE LAND USE PLAN

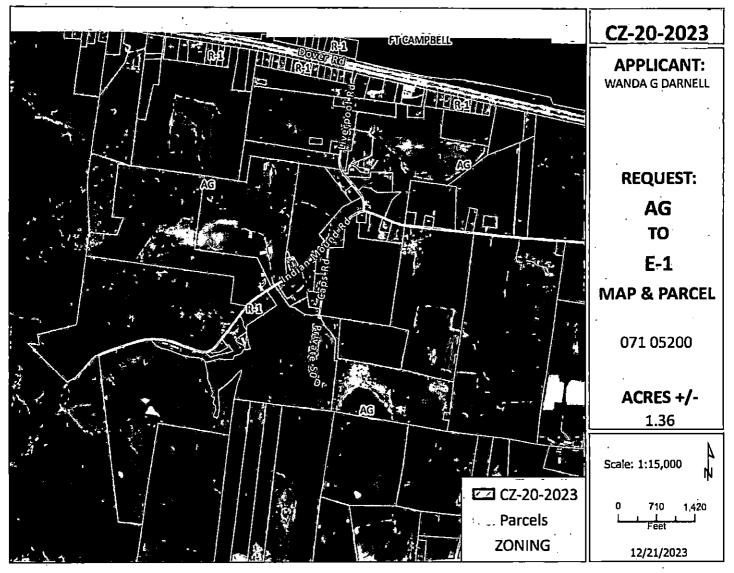
Woodlawn Planning Area- The planning area has access to the "Back Gate" of Ft. Campbell and thus is a favorite off-post venue for military personnel, given its convenient proximity. It is thought that this area has its future more tightly tied to the military reservation than most. U.S. 79 known locally as Dover Road is the major east-west axis in this planning area

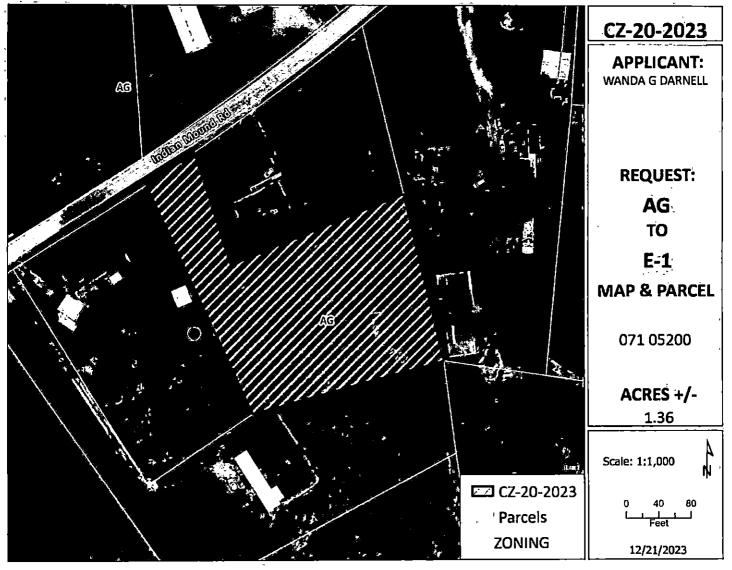
STAFF RECOMMENDATION: APPROVAL

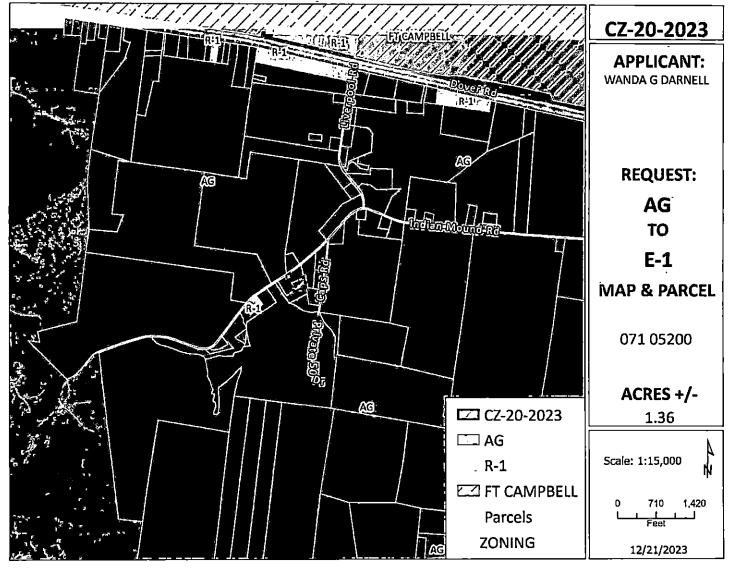
- 1. The proposed zoning request is consistent with the adopted Land Use Plan.
- 2. This request brings an existing lot of record into zoning compliance relative to lot size.
- 3. Adequate infrastructure serves the site & no adverse environmental issues were identified relative to this request

4.

5.







CASE NUMBER:	CZ	20	2023	MEETING DATE 12/21/2023
APPLICANT: V	Wanda (3 Dame	ell	
PRESENT ZONIN	iG A	.G		PROPOSED ZONING E-1
TAX PLAT #	071			PARCEL 052.00
GEN. LOCATION	southwest of the Indian mound Rd. & Caps Rd. intersection.			
*****	******	*****	******	***********

PUBLIC COMMENTS

DISCLAIMER: The items provided in this section have been included as part of the public comment process. The CMCRPC cannot provide assurances to the validity of these items, to include emails, comments, photos, site plans, design details, etc. as they have not been reviewed for the purposes of accuracy and/or regulatory compliance. It is further noted that Site Plans, Subdivision Plans, Design Details, etc. that are submitted as part of this section are non-binding & may be altered prior to seeking CMCRPC approval, with the exception of PUD, MXU-PUD & MLUD Districts.

None received as of 4:30 P.M. on 12/20/2023 (A.L.)

CZ-20-2023

.

On Motion to Adopt by Commissioner Knight, seconded by Commissioner Simmons, the

foregoing Resolution was Adopted by the following roll call vote:

Yeses - 21 Noes -0 Abstentions -0

ABSENT: None

RESOLUTION OF THE MONTGOMERY COUNTY BOARD OF COMMISSIONERS AMENDING THE ZONE CLASSIFICATION OF THE PROPERTY OF CAROLYN JACKSON HOUSTON

WHEREAS, an application for a zone change from AG Agricultural District to R-1 Single-Family Residential District has

been submitted by Carolyn Jackson Houston and

WHEREAS, said property is identified as County Tax Map 053, parcel 172.01, containing 43.7 +/- acres, situated in Civil District 13,

located A tract of land located at the southern terminus of Ireland Way. Further identified as South of Dover Rd. & west of S. Liberty Church

Rd.; and

WHEREAS, said property is described as follows:

Beginning at an existing iron pin at the southwest corner of the Mark S. Ireland, ET UX Property (Volume 548, Page 1436), said point having Tennessee State Plane coordinates of North 807368.60, East 1541326.36; thence South 10 Degrees 35 Minutes 38 Seconds West 1278.63 feet to a point; thence North 82 Degrees 04 Minutes 20 Seconds West 96.66 feet to a point; thence North 81 Degrees 12 Minutes 27 Seconds West 377.78 feet to a point; thence North 82 Degrees 04 Minutes 21 Seconds West 130.45 feet to a point; thence North 83 Degrees 06 Minutes 58 Seconds West 614.95 feet to a point; thence North 09 Degrees 44 Minutes 35 Seconds East 1218.25 feet to a point; thence South 82 Degrees 19 Minutes 26 Seconds East 819.24 feet to a point; thence South 86 Degrees 21 Minutes 57 Seconds East 744.31 feet to the point of beginning.


WHEREAS, the Planning Commission staff recommends APPROVAL and the Regional Planning Commission recommends APPROVAL of said application.

NOW, THEREFORE, BE IT RESOLVED by the Montgomery County Board of County Commissioners assembled in regular session on this 8th day of January, 2024 that the zone classification of the property of Carolyn Jackson Houston from AG to R-1 is hereby approved. Duly passed and approved this 8th day of January, 2024.

Sponsor Commissioner Approved

Attested:

County Clerk



ທີ່ ເວລາ ຄຳ ຄຳ

County Mayor

COUNTY ZONING ACTIONS

The following case(s) will be considered for final action at the formal session of the Board of County Commissioners meeting on: Monday, January 8, 2024. The public hearing will be held on: Tuesday, January 2, 2024.

CASE NUMBER: CZ-20-2023 Applicant: Wanda G Darnell

Location: A parcel of land fronting on the southeast frontage of Indian Mound Rd., 970 +/- feet southwest of the Indian mound Rd. & Caps Rd. intersection. Request: AG Agricultural District to E-1 Single-Family Estate District County Commission District: 7 STAFF RECOMMENDATION: APPROVAL PLANNING COMMISSION RECOMMENDATION: APPROVAL

CASE NUMBERS (CZ-21-2023

Applicant: Carolyn Jackson Houston .

Location: A tract of land located at the southern terminus of Ireland Way. Further identified as South of Dover Rd. & west of S. Liberty Church Rd.

Request: AG Agricultural District to

R-1 Single-Family Residential District

County Commission District: 7

STAFF RECOMMENDATION: APPROVAL

PLANNING COMMISSION RECOMMENDATION: APPROVAL

CASE NUMBER: CZ-22-2023 Applicant: Arnold Gebers Agent: Dale Brown Location: A portion of a tract of land fronting on the southeast forntage of SR Highway 76, 1,000 +/feet northeast of the SR Highway 76 & N. Woodson Rd. intersection. Request: R-3 Three Family Residential District to O-1 Office District. County Commission District: 15 STAFF RECOMMENDATION: DISAPPROVAL PLANNING COMMISSION RECOMMENDATION: APPROVAL

<u>CLARKSVILLE-MONTGOMERY COUNTY REGIONAL PLANNING</u> <u>STAFF REVIEW - ZONING</u>

<u>RPC MEETING DATE</u>	<u>12/21/2023</u>
-------------------------	-------------------

CASE NUMBER: CZ - 21 - 2023

NAME OF APPLICANT: Carolyn Jackson

AGENT:

GENERAL INFORMATION

TAX PLAT: 053

PARCEL(S): <u>172.01</u>

ACREAGE TO BE REZONED: 43.7 +/-

PRESENT ZONING: AG

PROPOSED ZÓNING: <u>R-1</u>

EXTENSION OF ZONING CLASSIFICATION: <u>YES</u>

PROPERTY LOCATION: <u>A tract of land located at the southern terminus of Ireland Way. Further identified as</u> South of Dover Rd. & west of S. Liberty Church Rd.

CITY COUNCIL WARD: COUNTY COMMISSION DISTRICT: 7 CIVIL DISTRICT: 8

DESCRIPTION OF PROPERTY: Grassland with rolling hills and tree lines.

APPLICANT'S STATEMENT To develop the property into a single family subdivision, being an extension of the current FOR PROPOSED USE: subdivision being developed to the north.

GROWTH PLAN AREA: PGA PLANNING AREA: Woodlawn

PREVIOUS ZONING HISTORY:

<u>CLARKSVILLE-MONTGOMERY COUNTY REGIONAL PLANNING</u> <u>STAFF REVIEW - ZONING</u>

	<u>GIANT NEW IEM ZAARAS</u>					
<u>DEP</u>	ARTMENT COMMENT					
 ☐ FIRE DEPARTMENT ☑ EMERGENCY MANAGEMENT ☑ SHERIFFS DEPT. □ DIV. OF GROUND WATER □ HOUSING AUTHORITY □ COMMON DESIGN REVIEW BOARD □ GAS & WATER DEPT. (DIGITAL ONLY) 	WOODLAWN U/D (DIGITAL ONLY) CITY STREET DEPT. (DIGITAL ONLY) COUNTY HWY. DEPT. (DIGITAL ONLY) CEMC (DIGITAL ONLY) CDE (DIGITAL ONLY) ATT (DIGITAL ONLY) POLICE DEPT. (DIGITAL ONLY)	☐ FT. CAMPBELL (DIGITAL ONLY) ☐ IND. DEV. BD. (DIGITAL ONLY) ☐ CHARTER (DIGITAL ONLY) ☑ OTHER				
CUMBERLAND HTS U/D (DIGITAL ONLY) CUNNINGHAM U/D (DIGITAL ONLY) EAST MONT. U/D (DIGITAL ONLY)	CITY BLDG DEPT. (DIGITAL ONLY) COUNTY BLDG DEPT. (DIGITAL ONLY) SCHOOL SYSTEM OPS. (DIGITAL ONLY)	,				
1. CITY ENGINEER/UTILITY DISTRICT:	When water line upgrade is completed	on York Rd. water will be avaiable.				
2. STREET DEPARTMENT/ COUNTY HIGHWAY DEPARTMENT:	Department responded, No concerns li	<u>sted.</u>				
3. DRAINAGE COMMENTS:	Possible sinkholes onsite may impact of	levelopment.				
4. CDE/CEMC:	No Comment(s) Received					
5. FIRE DEPT/EMERGENCY MGT.:	Department responded. No concerns li	stéd.				
6. POLICE DEPT/SHERIFF'S OFFICE:	No Comment(s) Received	No Comment(s) Received				
7. CITY BUILDING DEPARTMENT/ COUNTY BUILDING DEPARTMENT:	Department responded. No concerns li	isted.				
8. SCHOOL SYSTEM:						
ELEMENTARY: WOODLAWN						
MIDDLE SCHOOL: NEW PROVIDENCE						

9. FT. CAMPBELL:

HIGH SCHOOL: NORTHWEST

CLARKSVILLE-MONTGOMERY COUNTY REGIONAL PLANNING

STAFF REVIEW - ZONING

appears to be with the future SR374 ROW. Request to reduce request to stay out of the area.

PLANNING STAFF'S STUDY AND RECOMMENDATION

CZ 21 2023

IMPACT OF PROPOSED USE ON <u>Increased single family residential density.</u> SURROUNDING DEVELOPMENT:

INFRASTRUCTURE:

WATER SOURCE: WOODLAWN UD

SEWER SOURCE: <u>CITY</u>

STREET/ROAD ACCESSIBILITY: Ireland Way-

DRAINAGE COMMENTS:

RESIDENTIAL DEVELOPMENT

APPLICANT'S ESTIMATES HISTORICAL ESTIMATES

85

229

LOTS/UNITS:

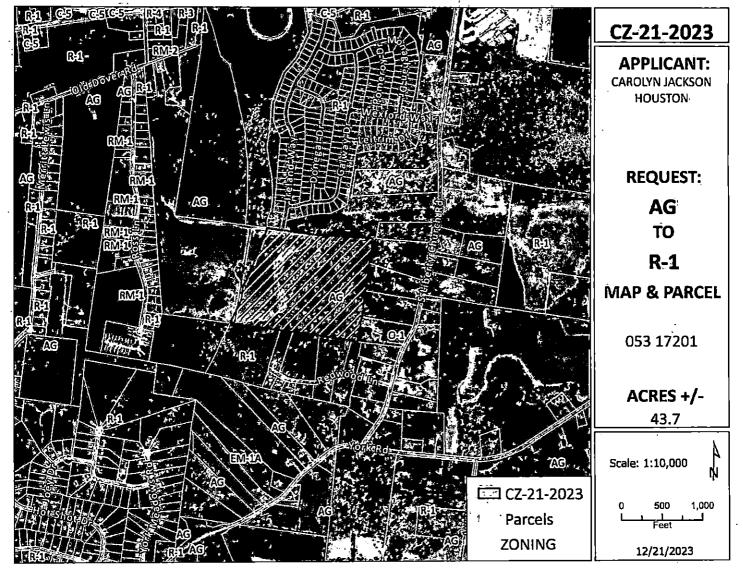
POPULATION:

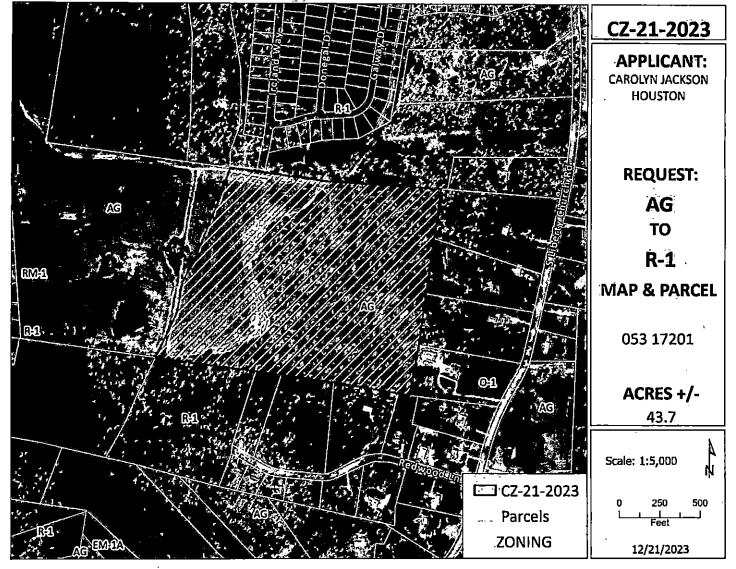
APPLICABLE LAND USE PLAN

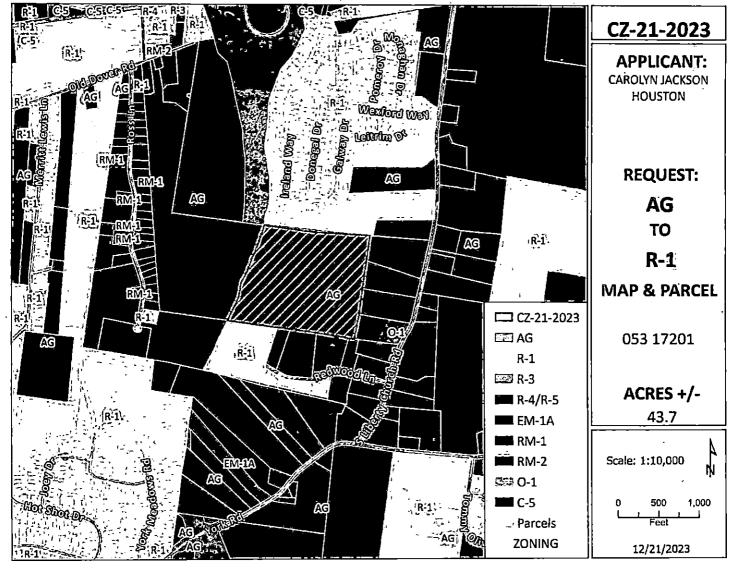
Woodlawn Planning Area- The planning area has access to the "Back Gate" of Ft. Campbell and thus is a favorite off-post venue for military personnel, given its convenient proximity. It is thought that this area has its future more tightly tied to the military reservation than most. U.S. 79 known locally as Dover Road is the major east-west axis in this planning area

STAFF RECOMMENDATION: APPROVAL

- 1. The proposed zoning request is consistent with the adopted Land Use Plan.
- 2. <u>The requested R-1 Single Family Residential Zoning request is an extension of the existing R-1 district to the north & south.</u> The proposed zoning district is in character of the surrounding development pattern.
- 3. The western border of the request appears to be within the future SR374 ROW. At present there is not a metes and bounds description available to establish the proposed ROW boundary. An engineer for the future development has stated that they will avoid creating lots within the future ROW.
- 4. Adequate infrastructure serves the site & no adverse environmental issues were identified relative to this request







CASE NUMBER:	ĊCZ	21	2023	MEETING DATE 12/21/2023		
APPLICANT:	Carolyn	Jacks	on Houston			
PRESENT ZONI	PRESENT ZONING AG			PROPOSED ZONING R-1		
TAX PLAT #	053			PARCEL 172.01		
GEN. LOCATION A tract of land located at the southern terminus of Ireland Way. Further identified as South of Dover Rd. & west of S. Liberty Church Rd.						

DISCLAIMER: The items provided in this section have been included as part of the public comment process. The CMCRPC cannot provide assurances to the validity of these items, to include emails, comments, photos, site plans, design details, etc. as they have not been reviewed for the purposes of accuracy and/or regulatory compliance. It is further noted that Site Plans, Subdivision Plans, Design Details, etc. that are submitted as part of this section are non-binding & may be altered prior to seeking CMCRPC approval, with the exception of PUD, MXU-PUD & MLUD Districts.

None received as of 4:30 P.M. on 12/20/2023 (A.L.)

CZ-21-2023

On Motion to Adopt by Commissioner Chandler, seconded by Commissioner Woodruff, the

foregoing Resolution was Adopted by the following roll call vote:

District	Commissioner	Vote	District	Commissioner	Vote	District	Commissioner	Vote
1	John Gannon	Y	8	Tangi Smith	Y	15	David Harper	Ν
2	Jason Knight	Y	9	Jorge Padro	Y	16	Lisa Prichard	Y
3	Joe Smith	Y	10	Jeremiah Walker	Y	17	Chris Rasnic	Y
4	Rickey Ray	Y	11	Joe Creek	Y	18	Ryan Gallant	Y
5	Rashidah Leverett	Y	12	Carmelle Chandler	Y	19	Billy Frye	Y
6	Michael Lankford	Y	13	Walker Woodruff	Y	20	Autumn Simmons	Y
7	Nathan Burkholder	Y	14	Joshua Beal	Y	21	David Shelton	Y

Yeses - 20 Noes -1 Abstentions -0

ABSENT: None

)

RESOLUTION OF THE MONTGOMERY COUNTY BOARD OF COMMISSIONERS AMENDING THE ZONE CLASSIFICATION OF THE PROPERTY OF ARNOLD GEBERS

WHEREAS, an application for a zone change from R-3 Three Family Residential District to O-1 Office District has been

submitted by Arnold Gebers and

WHEREAS, said property is identified as County Tax Map 063, parcel 052.01 (p/o), containing 0.91 +/- acres, situated in Civil District 13, located A portion of a tract of land fronting on the southeast forntage of SR Highway 76, 1,000 +/- feet northeast of the SR Highway 76 &

N. Woodson Rd. intersection. ; and

WHEREAS, said property is described as follows:

Beginning at a point, said point being the south right of way of Hwy 76, said point being N 49° 54' E for a distance of 930 feet from the centerline intersection of Hwy 76 and N. Woodson Rd, said pin also being the northwestern corner of the herein described parcel; Thence, along said Hwy 76 along a curve, said curve turning to the left, having a radius of 476.45 feet, and whose long chord bears N 38° 14' 29" E for a distance of 79.06 feet to a point on a line; Thence, leaving said Hwy 76 and along an existing zone line for the next 5 calls; S 31° 06' 33" E for a distance of 477.88 feet to a point on a line; Thence, S 58° 53' 27" W for a distance of 126.00 feet to a point on a line; Thence, N 31° 06' 33" W for a distance of 252.00 feet to a point on a line; Thence, N 58° 53' 27" E for a distance of 52.01 feet to a point on a line; Together with and subject to all right of ways, easements, restrictions, covenants and conveyances of record and not of record. Thence, N 31° 06' 33" W for a distance of 198.00 feet to the beginning of a non-tangential curve, said point being the point of beginning.

WHEREAS, the Planning Commission staff recommends DISAPPROVAL and the Regional Planning Commission recommends APPROVAL of said application.

NOW, THEREFORE, BE IT RESOLVED by the Montgomery County Board of County Commissioners assembled in regular session

on this 8th day of January, 2024 that the zone classification of the property of Arnold Gebers from R-3 to O-1 is hereby approved.

Duly passed and approved this 8th day of January, 2024.

Sponsor ohn Gannon Commissioner Approved son Up a marchalt of green authice **County Mayor** Attested: **County Clerk**

COUNTY ZONING ACTIONS

The following case(s) will be considered for final action at the formal session of the Board of County Commissioners meeting on: Monday, January 8, 2024. The public hearing will be held on: Tuesday, January 2, 2024.

CASE NUMBER: CZ-20-2023 Applicant: Wanda G Darnell

Location: A parcel of land fronting on the southeast frontage of Indian Mound Rd., 970 +/- feet southwest of the Indian mound Rd. & Caps Rd. intersection. Request: AG Agricultural District to E-1 Single-Family Estate District County Commission District: 7 STAFF RECOMMENDATION: APPROVAL PLANNING COMMISSION RECOMMENDATION: APPROVAL

CASE NUMBER: CZ-21-2023

Applicant: Carolyn Jackson Houston

Location: A tract of land located at the southern terminus of Ireland Way. Further identified as South of Dover Rd. & west of S. Liberty Church Rd. Request: AG Agricultural District to

R-1 Single-Family Residential District

County Commission District: 7

STAFF RECOMMENDATION: APPROVAL

PLANNING COMMISSION RECOMMENDATION: APPROVAL

CASEINUMBER CZ-22-2023

Applicant: Arnold Gebers
Agent: Dale Brown
Location: A portion of a tract of land fronting on the southeast formtage of SR Highway 76, 1,000 +/feet northeast of the SR Highway 76 & N. Woodson Rd. intersection.
Request: R-3 Three Family Residential District to
O-1 Office District.
County Commission District: 15
STAFF RECOMMENDATION: DISAPPROVAL
PLANNING COMMISSION RECOMMENDATION: APPROVAL

<u>CLARKSVILLE-MONTGOMERY COUNTY REGIONAL PLANNING</u> <u>STAFF REVIEW - ZONING</u>

<u>RPC MEETING DATE</u> 12/21/2023

CASE NUMBER: CZ - 22 - 2023

NAME OF APPLICANT: Arnold Gebers

AGENT: Dale Brown

GENERAL INFORMATION

TAX PLAT: <u>063</u>

PARCEL(S): 052.01 (p/o)

ł

ACREAGE TO BE REZONED: <u>1 +/-</u>

PRESENT ZONING: <u>R-3</u>

PROPOSED ZONING: 0-1

EXTENSION OF ZONING CLASSIFICATION: NO

PROPERTY LOCATION: <u>A portion of a tract of land fronting on the southeast forntage of SR Highway 76, 1,000</u> +/- feet northeast of the SR Highway 76 & N. Woodson Rd. intersection.

CITY COUNCIL WARD: COUNTY COMMISSION DISTRICT: 15 CIVIL DISTRICT: 5

DESCRIPTION OF PROPERTY: An area with an existing log cabin onsite and varying moderate topography nearby.

APPLICANT'S STATEMENT To move Wild Roots Wellness doctor's office into the existing log cabin. FOR PROPOSED USE:

GROWTH PLAN AREA: <u>UGB</u>

PLANNING AREA: Sango

PREVIOUS ZONING HISTORY:

.

<u>CLARKSVILLE-MONTGOMERY COUNTY REGIONAL PLANNING</u> STAFF REVIEW - ZONING

· · · ·	STAFF REVIEW - ZUNING	
DEP	ARTMENT COMMENTS	CZ 22 2023
 ☐ FIRE DEPARTMENT ☑ EMERGENCY MANAGEMENT ☑ SHERIFFS DEPT. ☐ DIV. OF GROUND WATER ☐ HOUSING AUTHORITY ☐ COMMON DESIGN REVIEW BOARD ☑ GAS & WATER DEPT. (DIGITAL ONLY) ☐ CUNNINGHAM U/D (DIGITAL ONLY) ☐ EAST MONT. U/D (DIGITAL ONLY) 	 □ WOODLAWN U/D (DIGITAL ONLY) □ CITY STREET DEPT. (DIGITAL ONLY) ☑ COUNTY HWY. DEPT. (DIGITAL ONLY) ☑ CEMC (DIGITAL ONLY) □ CDE (DIGITAL ONLY) □ ATT (DIGITAL ONLY) □ POLICE DEPT. (DIGITAL ONLY) □ CITY BLDG DEPT. (DIGITAL ONLY) ☑ COUNTY BLDG DEPT. (DIGITAL ONLY) ☑ SCHOOL SYSTEM OPS. (DIGITAL ONLY) 	FT. CAMPBELL (DIGITAL ONLY) IND. DEV. BD. (DIGITAL ONLY) CHARTER (DIGITAL ONLY)
1. CITY ENGINEER/UTILITY DISTRICT:	No Comment(s) Received	
2. STREET DEPARTMENT/ COUNTY HIGHWAY DEPARTMENT: 3. DRAINAGE COMMENTS:	<u>Shift Driveway south on N. Woodson fo</u> Department responded. No concerns lis	
4. CDE/CEMC:	No Comment(s) Received	
5. FIRE DEPT/EMERGENCY MGT.:	Department responded. No concerns lis	ited.
6. POLICE DEPT/SHERIFF'S OFFICE:	No Comment(s) Received	
7. CITY BUILDING DEPARTMENT/ COUNTY BUILDING DEPARTMENT	Department responded. No concerns lis	sted.
8. SCHOOL SYSTEM:		
ELEMENTARY: CARMEL MIDDLE SCHOOL: ROSSVIEW		

9. FT. CAMPBELL:

HIGH SCHOOL: ROSSVIEW

77

<u>CLARKSVILLE-MONTGOMERY COUNTY REGIONAL PLANNING</u> <u>STAFF REVIEW - ZONING</u>

PLANNING STAFF'S STUDY AND RECOMMENDATION

CZ 22 2023

IMPACT OF PROPOSED USE ON <u>Potential for increased traffic light & noise</u>. SURROUNDING DEVELOPMENT:

INFRASTRUCTURE:

WATER SOURCE:

SEWER SOURCE:

STREET/ROAD ACCESSIBILITY: SR Highway 76

DRAINAGE COMMENTS:

RESIDENTIAL DEVELOPMENT

APPLICANT'S ESTIMATES HISTORICAL ESTIMATES

LOTS/UNITS:

POPULATION:

APPLICABLE LAND USE PLAN

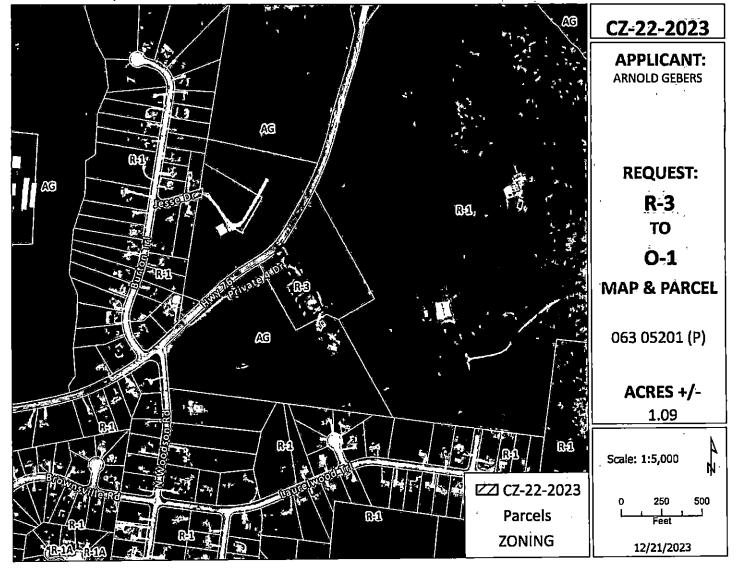
Sango Planning Area: Growth rate for this area is above the overall county average. US 41-A South is the major east-west corridor spanning this area & provides an alternative to 1-24 as a route to Nashville. SR 12 is also a corridor that provides a good linkage to employment, shopping and schools and should continue to support future growth in this portion of the planning area.

STAFF RECOMMENDATION: DISAPPROVAL

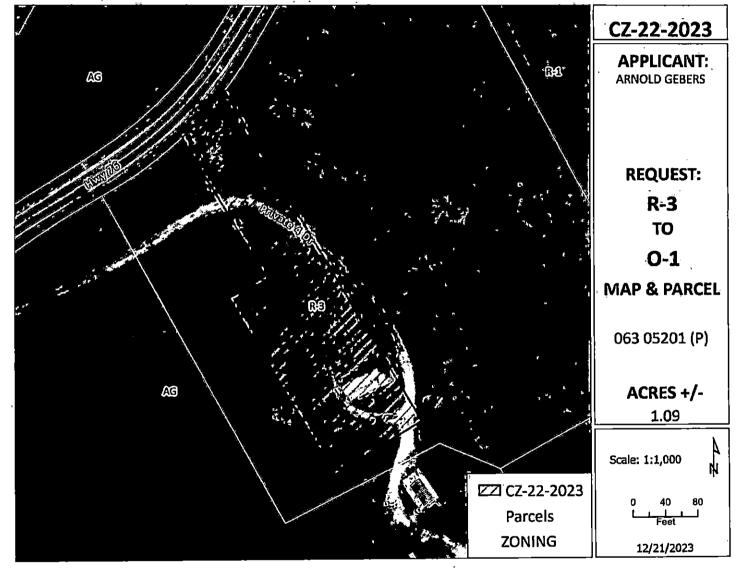
- 1. The proposed zoning request is inconsistent with the adopted Land Use Plan.
- 2. The proposed O-1 Office District is not in character with the surrounding residential & rural development pattern in the immediate area.
- 3. No adverse environmental issues were identified relative to this request

4.

5.

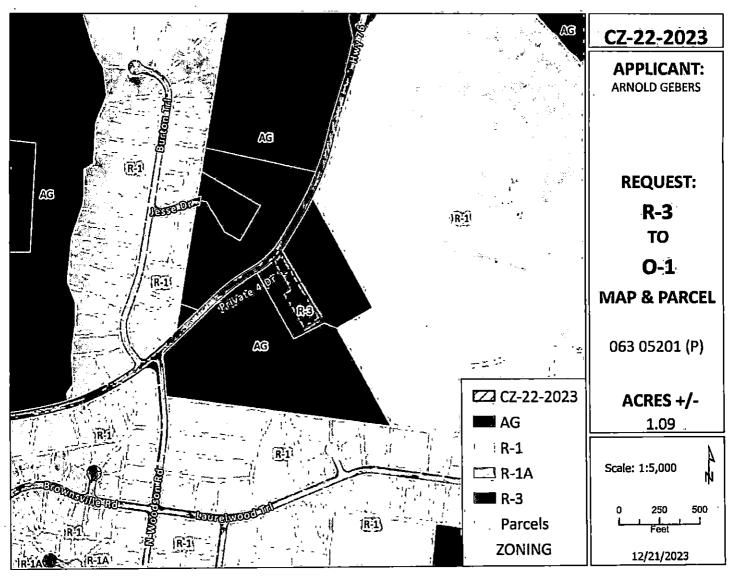


· 018



019

ł. .



· 020

CASE NUMBER:	CZ	22	2023	MEETING DATE 12/21/2023
APPLICANT:	Arnold	Gebers		
PRESENT ZONI	NG R	-3		PROPOSED ZONING 0-1
TAX PLAT #	063			PARCEL 052.01 (p/o)
GEN. LOCATION	A portion of a tract of land fronting on the southeast forntage of SR Highway 76, 1,000 +/- feet northeast of the SR Highway 76 & N. Woodson Rd. intersection.			
· ************************************				

PUBLIC COMMENTS

DISCLAIMER: The items provided in this section have been included as part of the public comment process. The CMCRPC cannot provide assurances to the validity of these items, to include emails, comments, photos, site plans, design details, etc. as they have not been reviewed for the purposes of accuracy and/or regulatory compliance. It is further noted that Site Plans, Subdivision Plans, Design Details, etc. that are submitted as part of this section are non-binding & may be altered prior to seeking CMCRPC approval, with the exception of PUD, MXU-PUD & MLUD Districts.

Copies of emails in the file.



Case #CZ-22-23

1 message

Preston Craig <prestoncraig559@gmail.com> To: rpc@cityofclarksville.com Tue, Dec 12, 2023 at 5:52 PM

Good evening,

I am writing to express my concern, as well as my dislike and unwanting of the proposed zoning change for the Apple Hollow area of Highway 76 and N. Woodson road from Residential to Office.

N. Woodson Road and Clover Hills residents already have seen an explicit increase in crime, thefts, vandilism and unauthorized entries to motor vehicles since the new apartments have been built in the area as well as a massive increase in traffic flow and dangerous intersections and turns from the new streets near the new Mapco and Storage units with the sudden braking and failures to yield at the new intersections which have already caused several wrecks on Highway 76.

North Woodson Road is a residential, 25mph posted speed limit roadway in which I have already called to request extra patrols for vehicles speeding at double or more the posted speeds (as a former Leo who has written many traffic citations, being able to guess a speed within +-5mph was a requirement before being signed off on being able to utilize the radar and lidar guns) and have yet to see any effort made by MCSO for follow through, changing the area to an office zoned space to create more businesses inside of an already over ran residential area would only create more chaos and risk for injury from school children, pets, seniors, etc in the area conducting their day to day activities.

My self as well as my wife strongly oppose further zoning changes to our residential area where we have lived after purchasing our home 3 years ago now. Further encroachment would only drive residents away, which I guess in turn would only further the cities yearning to absorb more land for profit, however it would be detrimental to those of us attempting to raise a family in a community we have grown to love.

Please refrain from this endeavor, or put it to a public vote to the residents in the area and make it well known that it is occurring.

V/r Preston Craig N. Woodson Road Resident 559-930-2482



CZ-22-2023

1 message

'Karen' via GDL_web Planning Commission <rpc@cityofclarksville.com> Reply-To: Karen <nurse.karen@yahoo.com> To: rpc@cityofclarksville.com

Mon, Dec 11, 2023 at 9:54 PM

To Whom it May Concern:

This email is my written notification in opposition of the proposed zoning change to a parcel of land fronting SR 76 and N. Woodson Road from R-3 to O-1.

Below is my list of reasons as to why I oppose this change:

1) SR 76 and N. Woodson Road is an extremely dangerous intersection with a history of motor vehicle accidents...some proving fatal.

2) SR 76 cannot handle the added traffic that this change will bring.

3) N. Woodson Road already has increased traffic due to recent and increased residential building. It is already difficult trying to exit onto N. Woodson from cross streets. Trying to turn onto SR 76 is even more of a difficulty.

4) With the added traffic that residents currently face due to over building and overcrowding, AM traffic backs up from the light at Gateway Plaza as far down as Neptune Drive. The light allows 5-6 cars to go until red. The left turn onto I-24 from SR 76 east has no red arrow which allows that traffic to continuously turn left thus stopping traffic from those traveling west on SR 76 onto 124 adding to the traffic backup down SR 76. I have witnessed many vehicles driving in the center lane and shoulder trying to avoid waiting with many potential accidents.

5) Residents in my Neighborhood (Clover Hills) have already begun seeing low water pressure, strained internet/cable/phone. The utilities are stretched too far now. We cannot add a Business or multiple businesses to the area.

6) Residents in my Neighborhood (Clover Hills) have already seen an increase in home break ins, vehicle break ins, vandalism, trespassing, speeding, and accidents. WE DO NOT NEED MORE!

I 100% object to this proposal. As stated with previous objections that were ignored by the RPC when it comes to building, we DO NOT have the infrastructure to accommodate more building. SR 76 is even more dangerous now and adding to it will put the citizens who live in this area at an even greater risk of injury or death. We do not need businesses in this rural part of the county. PLEASE, PLEASE, PLEASE, for ONCE, listen to the people of Montgomery County.

Thank you,

Karen Peltier Sent from my iPad



Apple Hollow Sango

1 message

Cherie <cheriegigandet@gmail.com> To: rpc@cityofclarksville.com Thu, Dec 14, 2023 at 8:06 PM

It never ceases to amaze me how Clarksville is willingly ruining our area. There is no rhyme or reason to your madness. This terrain is not suitable for R3 or offices. You have already taken our property value down with all of this crap you have shoved down our throats. All about the money. You do not even try to landscape and make it look nice. Look at Murfreesboro and how beautiful they planned out Medical center Pkwy. Leave this side of Hwy76 alone.

Cherie Gigandet 615-495-9953



Re: In favor of rezoning from R3 to O1 the area around 755 North Woodson Rd

'Lee' via GDL_web Planning Commission <rpc@cityofclarksville.com> Reply-To: Lee <ackerstaffer@yahoo.com> To: "rpc@cityofclarksville.com" <rpc@cityofclarksville.com> Thu, Dec 14, 2023 at 8:49 PM

Dear Planning Commission,

I am writing in support of Dr. Dale Brown of Wild Roots Wellness and their request to keep the surrounding area as natural as possible where their new office will be. This request would be to rezone the area from R3 to O1. Dr. Dale Brown is a very well respected Dr. and continues to be at the cutting edge of so much healing with his knowledge and constant learning about how our environment affects our health, especially the importance of being grounded, etc.

Dr. Brown has quite a following who drive many miles for his expertise and we all appreciate the amazing results that he gets especially when patients come to him after they have "tried everything."

It is very exciting to know that he has found an old cabin in a natural setting instead of being in a strip mail. I can only imagine the huge, positive impact this will have on all his patients if they can come to a more natural environment.

I urge you to please keep the area around this old cabin at exit 11 as close to nature as possible. And, I hope that all of you, can meet with Dr. Brown at some point to see how he can keep you healthy, and/or resolve any difficult health issues you or your family might be experiencing. Please rezone this area from an R3 to O1. Thank you for your consideration.

Sincerely, Stephen and L. M. Astier (both patients) 6414 Hoods Branch Rd Springfield, TN 37172



Angela Latta <angela.latta@cityofclarksville.com>

Resonong request

1 message

Rosalie Peckinpaugh <rosaliepeckinpaugh@gmail.com> To: RPc@cityofclarksville.com

. .

Please rezone 755 Nirth Woodson to "01" thank you! Blessing Merry Christmas Rosalie Peckinpaugh Tue, Dec 19, 2023 at 4:55 PM



755 North Woodson to "01"

1 message

Lori Mason <lori_9288@msn.com> To: "RPC@cityofclarksville.com" <RPC@cityofclarksville.com> Tue, Dec 19, 2023 at 9:42 AM

RPC Review Committee,

This is a request to please approve the zoning request of Dr. Dale Brown regarding the property located at 755 Woodson Road.

Dr. Brown has a positive vision for enhancing this property so that it may be utilized by all. Being a holistic doctor, Dr. Brown comes

with a wealth of knowledge to share with our community to utilize the resources of nature to ensure better and more healthier lifestyles.

This property will help ensure this vision to come full circle. The plans of the property are to include a place for families to spend time together and

enjoy the outdoor resources, a space to offer the community educational opportunities that will help citizens learn the possibilities to maintain a healthy lifestyle

as well as alternative to prescription medications, in the event that the resources to produce prescribed medicines become extinctic.

Dr. Brown plans to make the accessibility to the property less impactful to the traffic in the area by relocating entrances. This project will not produce

a large or negative impact on the area.

We see no reason in not going forward with the zoning after having discussed it with Dr. Dale Brown.

We thank you for your consideration and time.

Lori J. Mason 130 Lawn Street Clarksville, TN 37040 lori_9288@msn.com 931-220-2644

Elmer E. Downing 3190 Trough Springs Road Clarksville, TN 37043 931-278-5355



Rezoning 755 North Woodson to "01"

1 message

Thu, Dec 14, 2023 at 10:40 AM

Rick Ragsdale <ragsdaleandsons5@gmail.com> To: RPC@cityofclarksville.com

Regional Planning Commission

I would like to see the above area rezoned for the availability of Wild Roots wellness center to acquire the ground needed to further their vision and give more opportunity to their clients to better themselves.

Thank you for your consideration to this matter.

Thank you, **Rick Ragsdale** *RAGSDALE & SONS Dickson/Montgomery County ragsdaleandsons5@gmail.com*

١

402-217-0864





Rezoning 755 North Woodson to "01"

1 message

Rick Ragsdale <rragsdale1964@gmail.com> To: RPC@cityofclarksville.com Thu, Dec 14, 2023 at 10:37 AM

Regional Planning Commission

I would like to see the above area rezoned for the availability of Wild Roots wellness center to acquire the ground needed to further their vision and give more opportunity to their clients to better themselves.

Thank you for your consideration to this matter.

Rick Ragsdale



Rezoning Request Support

1 message

Natasha Kurth <ndkurth23@gmail.com> To: rpc@cityofclarksville.com Thu, Dec 14, 2023 at 10:15 AM

Good morning Montgomery County Regional Planning Commission,

I am writing in support of APPROVING the zoning request for 755 North Woodson to "O1".

٠.

_


If you need more details as to why, please feel free to contact me.

Thank you,

Tasha

Natasha Kurth, MBA, MHA, IHP 608-797-2977

ſ



755 N Woodson rezoning for O1

1 message

Jackie Pinson <jackielpinson@gmail.com> To: rpc@cityofclarksville.com Thu, Dec 14, 2023 at 1:46 PM

I think this would be a great addition to the Sango community & am in favor of the rezoning!

Jackie Pinson Sent from my iPhone

ĺ





755 North Woodson

1 message

Thu, Dec 14, 2023 at 5:09 PM

Kelly Snavely <snavelyfamily@gmail.com> To: "rpc@cityofclarksville.com" <rpc@cityofclarksville.com>

I am for the rezoning of this property! The potential owners are going to keep it natural as a haven for people to come and spend time there and do not plan to make it into a strip mall or the like.

_ -- _



755 N Woodson Drive.

1 message

Mon, Dec 18, 2023 at 12:54 PM

1

Matthew Stell <mattstellrealtor@gmail.com> To: rpc@cityofclarksville.com

To whom it may concern, It is my understanding that the decision to rezone this property so it can be used for an office is up for debate. In normal circumstances that property might seem odd zoned for office but I know the The Brown family and the Wild Roots community they have built well. Their intent for that land will benefit their clients, customers and those who find them in the future. That property is a perfect place for them to integrate their current office with the nature God provided us with. I hope that you will choose in favor of helping create this space for our community which has been looking for more opportunities like this as we have grown. Thank you.

Matthew Stell - Realtor®

Legion Realty Veterans Realty Service c:815.980.9231



Rezoning Support for 755 North Woodson to "01"

1 message

Mon, Dec 18, 2023 at 8:27 AM

Joe McMillin (Joe McMillin) <jrmcmi3@gmail.com> To: RPC@cityofclarksville.com

Thank you for taking to time to read my support. My name is Joseph McMillin. I currently have had great health strides and success utilizing the services at Wild Roots Wellness. Their proposed use for the property would benefit myself and many others currently and in the future. The amount of resources they could provide for more people would greatly grow. I fully support their request for rezoning and I am certain everyone else will as well. Thank you!

Sent from my iPhone



Re-zoning 755 North Woodson Rd.

1 message

Pat Samler <patsamler@gmail.com> To: Rpc@cityofclarksville.com

Fri, Dec 15, 2023 at 4:33 PM

I am emailing you to ask you to kindly consider rezoning

755 North Woodson Rd. in order for Wild Roots Chiropractic Clinic to reside there! We very much need a clinic like this in this area of town and I have SO many friends and colleagues that agree! Thank you so much for your consideration!

والمواقع المراجب والمراجب والمراجع المراجع المستحد والمراجع والمراجع والمواجع والمراجع والمراجع والمراجع

Pat Samler



Rezoning for N Woodson and 76

1 message

Fri, Dec 15, 2023 at 10:43 AM

Helen Brazil <brazilhm@gmail.com> To: RPC@cityofclarksville.com

I would like to send a letter in support of the rezoning for the property on the corner of N Woodson and hwy 76, the apple orchard farm. I know for many of us in the area a rezoning sign can be scary and unsettling, and most of us moved here for the same reasons, a small piece of country living. I am a bradbury farms resident and I would really like to see the commercialism stay no closer than it's already come to our homes, but this small chiropractic business with agricultural elements will be a great asset to our community.

This particular rezoning would insure that condos or apartments don't go there, which is the last thing anyone in the area wants for the space. We all see what's happened just closely up the road with the continued strip malls and apartments... and this could preserve the land, while adding something of value(and keeping the eye sores out) to our community. Please consider the rezoning of this property, for a great use and asset to our community. Thanks, Helen Milberg, an Adams TN resident and active participant in the Clarksville community.

Sent from my iPhone



Rezoning of 755 N Woodson

1 message

Brittnye Kelley <brittnye.k@gmail.com> To: RPC@cityofclarksville.com Fri, Dec 15, 2023 at 7:35 AM

To whom it may concern,

I am writing today in support of rezoning 755 N Woodson for O1. I am fortunate enough to have known Dr. Dale and his wife Anna for a couple years now and I believe in their vision for this property. Clarksville has completely blown up over the last few years with strip malls and restaurants opening up on every corner. But it's usually the same few places over and over. Clarksville needs a nature pass like the Browns are envisioning! They truly care about people and I think what they have planned for this property will be so good for the people of Clarksville.

Thank you for your time, Brittnye Thompson



rezoning consideration

1 message

LaNette Chittenden <blchittenden@gmail.com> To: RPC@cityofclarksville.com Fri, Dec 15, 2023 at 7:10 AM

Dear Planning Commission,

Thank you for your service to our community.

Please consider rezoning the property at 755 North Woodson to 01. The vision that Wild Roots Wellness has for this property is encouraging ... enjoying what is there already and its natural surroundings vs just clear cutting and throwing up new buildings.

I believe they would be good stewards of the property, as well as add enrichment to the area.

Thank you for your time and consideration. Sincerely, B.L. Chittenden

2



Approve rezoning request for 755 North Woodson to "01"

1 message

Ashlee Ragsdale <fireinme7@gmail.com> To: rpc@cityofclarksville.com Thu, Dec 14, 2023 at 1:25 PM

Hello!

I am writing this email to ask you to consider approving the rezoning request for 755 North Woodson to "01". They have a beautiful vision for this property that will only benefit the people of Clarksville. This land would allow them to truly give back to the community in ways they never could before.

Thank you for your consideration,

-Ashlee

CZ-22-2023

.

On Motion to Adopt by Commissioner Beal, seconded by Commissioner Gannon, the foregoing

.

Resolution was Adopted by the following roll call vote:

,

District	Commissioner	Vote	District	Commissioner	Vote	District	Commissioner	Vote
1	John Gannon	Y	8	Tangi Smith	Y	15	David Harper	Y
2	Jason Knight	Y	9	Jorge Padro	Y	16	Lisa Prichard	Y
3	Joe Smith	Y	10	Jeremiah Walker	· Y	17	Chris Rasnic	Y
4	Rickey Ray	Y	11	Joe Creek	Y	18	Ryan Gallant	Y
5	Rashidah Leverett	Y	12	Carmelle Chandler	Y	19	Billy Frye	Y
6	Michael Lankford	Y	13	Walker Woodruff	Y	20	Autumn Simmons	Y
7	Nathan Burkholder	Y	14	Joshua Beal	Y	21	David Shelton	Y

Yeses -21 Noes -0 Abstentions -0

ABSENT: None

.

The following Resolutions and Items were Adopted and Approved as part of the Consent Agenda:

(Resolution 24-1-1 was pulled from the Consent Agenda to be voted on separately.)

- 24-1-2 Resolution to Adopt the 2018 Edition of the International Energy Conservation Code with Amendments, and Amendment to the 2018 Residential Code
- 24-1-3 Resolution Appropriating Funds from the Opioid Abatement Settlement to Contribute to the Mid-Cumberland Human Resource Agency (MCHRA) in an Amount not to exceed Seventy-Five Thousand Dollars (\$75,000) that will be used towards the Recovery of those with Substance Use Disorders (SUDS)
- 24-1-4 Resolution Authorizing Funding in an Amount not to exceed Sixty-Five Thousand Dollars (\$65,000) for Purchase of Property Located on Pageant Lane
- 24-1-5 Resolution Amending the Budget of the Montgomery County Election Commission for Replacement Equipment
 - Commission Minutes December 11, 2023
 - County Clerk's Report

1

- Nominating Committee Nominations
- County Mayor Nomination and Appointments

RESOLUTION TO ADOPT THE 2018 EDITION OF THE INTERNATIONAL ENERGY CONSERVATION CODE WITH AMENDMENTS, AND AMENDMENT TO THE 2018 RESIDENTIAL CODE

WHEREAS, the Montgomery County Board of Commissioners has determined that it is in the best interest of the citizens of this county to adopt the 2018 Codes relating to energy, in order to remain compliant with Tennessee Code Annotated (T.C.A.) § 68-120-101-(b)(5)(A); and amended; and

WHEREAS, on July 1, 2023, Public Chapter 312 became effective directs, among other things, that exempt jurisdictions cannot be more stringent than the currently adopted state energy code language; and

WHEREAS, the existing code for Montgomery County, Tennessee was adopted in Resolution 20-10-6 must be amended to comply with all applicable State requirements now existing.

NOW, THEREFORE, BE IT RESOLVED by the Montgomery County Board of Commissioners assembled in Regular Session on this 8th day of January 2024, that Resolution 20-10-6 is hereby amended to comply with now existing state law and Resolution 20-10-6 adopting the 2018 Editions is hereby amended and that to that extent any existing Resolutions to the contrary are hereby repealed in that respect only.

BE IT FURTHER RESOLVED that :

- 1. Unless otherwise provided by applicable law or the provisions of this chapter, the required minimum codes and standards for the construction of one (1) and two (2) family dwellings, townhouses, and additions thereto of thirty (30) square feet or more of interior space in the State of Tennessee shall be those prescribed in the following publications:
 - a. International Residential Code (IRC), 2018 edition which was adopted by Resolution 20-10-6, amended as follows:
 - Section N1102.4.1.2 (R402.4.1.2) Testing is replaced with Section N1102.4.2.1 Testing Option and Section N1102.4.2.2 Visual Inspection from 2009 IRC.
 - ii. Section N1103.3.3 (R403.3.3) Duct Testing (Mandatory) and Section N1103.3.4 (R403.3.4) Duct Leakage (Prescriptive) are optional.
 - iii.
- Table N1102.1.2 (R402.1.2) Insulation and Fenestration Requirement by Component and Table N1102.1.4 (R402.1.4) Equivalent U-Factors from 2018 ONE AND TWO FAMILY DWELLINGS AND TOWNHOUSES CHAPTER 0780-02-23 (Rule 0780-02-23-.02, continued) December, 2022 (Revised) 3 IRC are replaced with Table N1102.1 Insulation and Fenestration Requirements by Component and Table N1102.1.2 Equivalent U-Factor from 2009 IRC.

- iv. Section N1102.4.4 (R402.4.4) Rooms Containing Fuel-Burning Appliances is deleted in its entirety.
- v. Table N1102.1 Insulation and Fenestration Requirements by Component in the 2009 edition is adopted and amended by adding the following as footnote "I": "Log walls complying with ICC400 and with a minimum average wall thickness of 5" or greater shall be permitted in Zone 3 when a Fenestration U-Factor of .50 or lower is used, a Skylight U-Factor of .65 or lower is used, a Glazed Fenestration SHGC of .30 or lower is used, a 90 AFUE Furnace is used, an 85 AFUE Boiler is used, and a 9.0 HSPF Heat Pump (heating) and 15 SEER (cooling) are used."
- vi. Table N1102.1 Insulation and Fenestration Requirements by Component in the 2009 edition is adopted and amended by adding the following as footnote "m": "Log walls complying with ICC400 and with a minimum average wall thickness of 5" or greater shall be permitted in Zone 4 when a Fenestration U-Factor of .35 or lower is used, a Skylight U-Factor of .60 or lower is used, a 90 AFUE Furnace is used, an 85 AFUE Boiler is used, and a 9.0 HSPF Heat Pump (heating) and 15 SEER (cooling) are used."
- b. International Energy Conservation Code (IECC), 2018 edition is adopted, as published by the ICC, except that:
 - Section R402.4.1.2 Testing is deleted and replaced with Section 402.4.2.1 Testing Option and Section 402.4.2.2 Visual Inspection Option from 2009 IECC.
 - ii. Section R403.3.3 Duct Testing (Mandatory) and Section R403.3.4 Duct Leakage (Prescriptive) are optional.
 - Table 402.1.2 Insulation and Fenestration Requirements by Component and Table R402.1.4 Equivalent U-Factors are deleted and replaced with Table 402.1.1 Insulation and Fenestration Requirements by Component and Table 402.1.3 Equivalent U-Factors 2009 IECC. (2) Paragraph (1) of this rule shall not be construed as adopting any provision of the cited publications which establishes:
 - (a) Any provision superseded by law;
 - (b) An optional or recommended, rather than mandatory, standard or practice; or
 - (c) Any agency, procedure, fees, or penalties for administration or enforcement purposes inconsistent with these rules.
- 2. Paragraph 1 of this rule shall not be construed as adopting any provision of the cited publications which establishes:
 - a. Any provision superseded by law; (b) An optional or recommended, rather than mandatory, standard or practice; or
 - b. Any agency, procedure, fees, or penalties for administration or enforcement purposes inconsistent with these rules.
- 3. The provisions of the cited publications adopted by reference in paragraph (1) shall govern the manner in which:

- a. The codes and standards are applied to construction of one (1) and two (2) family dwellings, townhouses, and additions thereto of thirty (30) or more square feet of interior space as defined in this chapter;
- b. Occupancies and types of construction are classified for the purpose of determining minimum requirements of the codes and standards;
- c. The specific requirements of the codes and standards may be modified to permit the use of alternate materials or methods of construction.

BE IT FURTHER RESOLVED that this resolution shall take effect and be in force from and after its passage on the 8th day of January 2024, public welfare requiring it.

Duly passed and approved the 8th day of January, 2024. Sponsor eeter, Building Commissioner Commissione non Approved Wes Golden, County Mayor

<u>HOM KALL CD mbchalt of Jucan Cothell</u> Teresa Cottrell, County Clerk Attested 2



RESOLUTION APPROPRIATING FUNDS FROM THE OPIOID ABATEMENT SETTLEMENT TO CONTRIBUTE TO THE MID-CUMBERLAND HUMAN RESOURCE AGENCY (MCHRA) IN AN AMOUNT NOT TO EXCEED SEVENTY-FIVE THOUSAND DOLLARS (\$75,000) THAT WILL BE USED TOWARDS THE RECOVERY OF THOSE WITH SUBSTANCE USE DISORDERS (SUDS)

WHEREAS, Montgomery County Government has been awarded funding through the Opioid Abatement Settlement; and

WHEREAS, these funds may be used towards the prevention and treatment of opioid substance abuse; and

WHEREAS, the Mid-Cumberland Human Resource Agency (MCHRA) realizes stable housing plays a vital role in a person's recovery from substance use disorders (SUDs) and that the inability for individuals to pay rent and the threat of losing housing can lead to stress triggering substance abuse and relapse; and

WHEREAS, the MCHRA has identified the need to provide housing for people in recovery from substance use disorders (SUDs); and

WHEREAS, MCHRA is requesting additional funding for a Neighborhood Service Center that will provide a safe, supportive place for residents and community members to engage in various recovery services such as case management, outpatient treatment, and wraparound services; and

WHEREAS, the state of Tennessee and Houston, Robertson and Williamson counties have already provided funding and Dickson, Humphreys, Rutherford, Stewart, Trousdale and Wilson counties are in the process of receiving commission approval to provide funding for the Neighborhood Service Center; and

WHEREAS, MCHRA has requested funding from Montgomery County in the amount of seventy-five thousand dollars (\$75,000) in support of the Apres Townhomes Neighborhood Service Center.

NOW THEREFORE BE IT RESOLVED, by the Montgomery County Board of Commissioners assembled in regular session on this 8th day of January 2024, that funding in the amount of seventy-five thousand dollars (\$75,000) be contributed to the Mid-Cumberland Human Resource Agency to be used towards the Apres Townhomes Neighborhood Service Center.

Sponsor Wes Gelden Commissioner Bannon Approved Wes Golden, County Mavor

Duly approved this 8th day of January 2024.

Attested

1 pp (attiell

TENNESSEE COUNTIES THAT ARE PLANNING TO PROVIDE FUNDING TO THE MCHRA NEIGHBORHOOD SERVICE CENTER

<u>Counties (and other governmental entities) that have already approved and provided</u> <u>funding</u>

- State of Tennessee (\$120,489)
- Houston (\$20,000)
- Robertson (\$26,000)
- Williamson (\$100,000)

Counties awaiting commission approval to provide funding

- Montgomery (\$75,000)
- Stewart (\$20,000)

Counties still in the request phase for funding

- Dickson (\$50,000)
- Humphreys (\$30,000)
- Rutherford (\$100,000)
- Sumner (\$75,000)



après

Founded in 1974, the Mid-Cumberland Human Resource Agency (MCHRA) is an independent, non-profit organization committed to helping individuals and communities become more self-sufficient. Mid-Cumberland makes a positive difference in the lives of Tennesseans by working in partnership with them to foster independent living and, in the process, restore hope and dignity to their lives.

MCHRA has extensive and varied expertise with the recovery community and serves the following counties: Cannon, Cheatham, Dickson, Hickman, Houston, Humphreys, Lewis, Perry, Rutherford, Stewart, Sumner, Trousdale, and Williamson Counties. MCHRA has over 35 years of experience operating the Community Corrections Program and Misdemeanor Management Services in 22 courts throughout 13 Counties and 6 Judicial Districts.

MCHRA has a history of successful programming, with an 8.4% recidivism rate among participants in its court appointed programming. Additionally, MCHRA has Tennessee Department of Mental Health and Substance Abuse Services (TDMHSAS) licensure to teach Alcohol & Drug DUI School as well as licensure to facilitate Day Reporting Centers for the Tennessee Department of Correction (TDOC). MCHRA works daily with licensed detox centers, treatment providers, both residential and out-patient services, recovery courts, sober living communities, mental health service providers, and other recovery services.

Understanding the Need

Housing for people in recovery is difficult to find.


Stable housing plays a vital role in a person's recovery from substance use disorders (SUDs). An inability to pay rent and the threat of losing housing can lead to stress triggering substance misuse and relapse.[1] People experiencing homelessness who also have SUDs typically find it difficult to address their substance use without a safe place to live. They often use alcohol or drugs to cope with the dangers of life on the streets.[2] Unfortunately, individuals who complete a treatment program and return to their former housing arrangements may be exposed to the same social and neighborhood environment that facilitated the addiction, which can lead to a relapse. As such, housing is a critical aspect of recovery, supporting re-entry into the community after completing substance abuse treatment.[3] **In the Mid-Cumberland area alone, fatal overdoses have increased each year from 2017-2021, or a 118% increase over the period.[4]** The availability of recovery housing in Middle Tennessee remains a challenge for those being released from incarceration, with criminal justice involvement, and/or a SUD or co-occurring disorder. Changes in the quantity, affordability, and increased housing insecurity during and after the COVID-19 pandemic have given rise to an increased population in need of recovery housing in Middle Tennessee.

[1] Rajita Sinha, "Chronic Stress, Drug Use, and Vulnerability to Addiction,"Annals of the New York Academy of Sciences, July 2018, https://www.ncbi.nlm.nih.gov/pmc/articles/PMC2732004/.

[2] Timothy Johnson, "Homelessness and Drug Use," American Journal of Preventive Medicine, Vol. 32, Issue 6, June 2007, https://www.ajpmonline.org/article/S0749-3797(07)00104-3/pdf.

[3] https://thda.org/pdf/Recovery-Housing-Issue-Brief-FINAL.pdf

[4] https://www.tn.gov/health/health-program-areas/pdo/pdo/data-dashboard.html



OUR PROJECT oprès

Provide safe, quality, and affordable housing with wrap-around recovery services to support Tennesseans building a life of recovery.

What we will accomplish.

In April 2023, MCHRA was awarded funding through the TDMHSAS Creating Homes Initiative (CHI) for the construction of Phase I, eight two bedroom townhomes. Après Townhomes is a long-term residential housing solution to support Tennesseans with Substance Use Disorders (SUDs) achieve their recovery goals and re-establish their lives within the community.

The completed development will provide 19 twobedroom residential housing units for individuals with Substance Use Disorders (SUDs), specifically those with opioid use, and will be a National Alliance for Recovery Residents (NARR) Level 3 facility.

Available Services.

Après Townhomes will be a "one stop shop" for residents to receive evidence-based curriculums and wrap around services within the complex. Any service not available onsite, will be identified and the individual will be referred to another qualified provider. On-site services will include:

- EMPLOYMENT ASSISTANCE
- TRANSPORTATION
- WRAPAROUND AND RECOVERY SUPPORT
- FAMILY SUPPORT AND REUNIFICATION

Timeline

The estimated time to complete Phase I of the building and infrastructure is 12 months. Our first residents are expected to move into their new homes starting Fall 2024.

Funding Needed for a Neighborhood Service Center

Total costs for this project are: \$600,000

To promote individualized growth the Neighborhood Service Center (NSC) will provide a safe, supportive place for residents and community members to engage in a variety of recovery services including Alcohol Anonymous (AA), Narcotics Anonymous (NA), Celebrate Recovery, Bible study, and others. The Après team recognizes each person's recovery journey is unique.

Additional services within this space will include Case Management, Outpatient Treatment, and wraparound services. Community partners will be able come on-site to share resources and information with residents during scheduled times. The NSC will also serve as the transportation hub to connect residents to appointments, employment, and other legal obligations. Finally, the NSC will provide a dedicated space for the Department of Children's Services (DCS) to hold supervised visitations to assist families with reunification.

QUICK FACTS

WHAT WE HAVE TODAY.

MCHRA has purchased the site on Highway 70 in Burns, TN within Dickson County. Tennessee Department of Mental Health has dedicated funding for Phase 1.

COST TO RESIDENTS.

Après will charge residents \$150 per week. Any other basic needs will be provided through partner agency support.

PHASE 1.

Après Townhomes will provide housing to Males with substance use and/or co-occurring disorders.

ELIGIBILITY.

Residents cannot be on the sex offender registry and must have completed detox, inpatient, and/or residential programming prior to placement, or released from jail and sober, with clean drug screen.

SAFE AND SECURE.

24/7 security on-site.

UNDERSTANDING OUR IMPACT

Ensure we are internally evaluating our progress by developing measurable goals and objectives. MCHRA will have a continuous review process and ensure we are collecting data allowing for informed decisions.

Increase access for individuals with substance use disorder (SUD) to safe, stable, and affordable housing.

OBJECTIVE 1: CREATE HOUSING RESOURCES/SUPPORTS BETWEEN TREATMENT AND RECOVERY. **OBJECTIVE 2:** PROVIDE CONNECTION TO HOUSING TO 72 INDIVIDUALS AT APRÈS TOWNHOMES; THE FIRST PERSON BEING HOUSED BY FALL 2024.

OBJECTIVE 3: PROMOTE A RECOVERY ORIENTED, RESILIENCY - FOCUSED, TRAUMA INFORMED SERVICE PROVISION AND

CONNECTION FOR ADULTS, AND FAMILIES, WHICH IS EVIDENCE BASED, AND CULTURALLY COMPETENT.*

OBJECTIVE 4: INCREASE COMMUNITY AWARENESS AND COLLABORATION AROUND SUDS AND RECOVERY THROUGH OUTREACH TO REDUCE BARRIERS TO LONG-TERM HOUSING AND RECOVERY IN MIDDLE TENNESSEE."

Consider the diverse population we intend to serve and the barriers they face. MCHRA will identify focus populations in Middle Tennessee experiencing disparate access, use, and outcomes related to housing and address those through Après. MCHRA will partner with local and statewide providers to implement strategies to assist persons of diverse culture, religious, racial, and linguistic backgrounds, disability status, socioeconomic status, gender, and sexual orientation to access culturally reflective treatment and recovery support.

Remember that no single intervention can reduce opioid dependence and death. Ensuring the services MCHRA refers to, and directly provide, allow for increased opportunities for individuals to make changes and move their recovery forward into the next chapter of their lives. Every path to long-term change is different and providing options for recovery and improved quality of life is directly connected to MCHRA's mission.

Address barriers of residents. Addressing the need for housing is one component of Après as it will increase financial stability, facilitate changes in physical, mental, and emotional health for residents, reduce transportation barriers and provide social sober activities. MCHRA will use assessments to identify individual barriers and develop actionable care plans with residents to reduce/eliminate those obstacles.

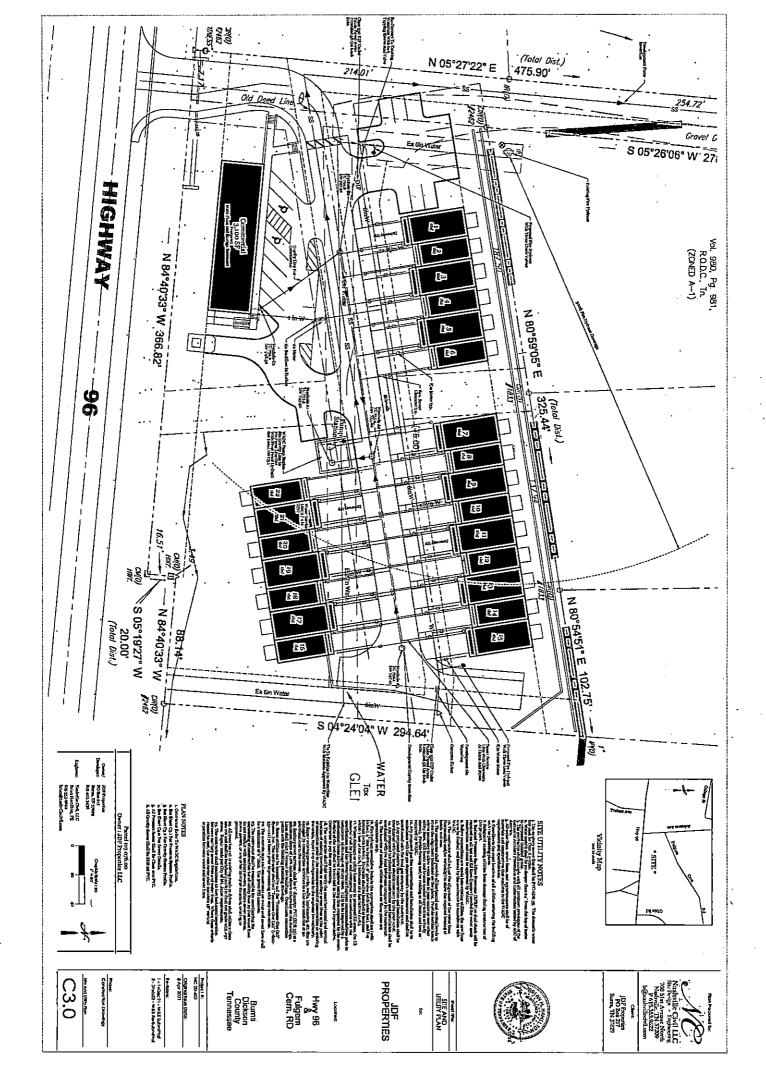
Provide staff with relevant training to best meet the changing needs of the target population. Regular and relevant training is vital to ensuring adherence to best practices and standards, and implementation of specific practices or evidence-based activities.

CALL TO ACTION

MCHRA is seeking opportunities to fund the Neighborhood Service Center and identify housing and recovery resources for individuals across Middle Tennessee.

Please contact Jane Hamrick. Executive Director at <u>rane.hamrick.aimchra.com</u> to discuss how your organization gas help this vulnerable recovery population reach their goals of becoming productive citizens







Human Resource Agency

October 17, 2023

Mayor Wes Golden County Mayor, Montgomery County Montgomery County Court House P.O. Box 365 Clarksville, TN 37043

Dear Mayor Golden,

The Mid-Cumberland Human Resource Agency (MCHRA) is expanding our Community Corrections and Misdemeanor Management Programs! A project summary is attached, our goal—to provide safe, quality, and affordable housing with wrap-around recovery services, which will support Middle Tennesseans who are building a life of recovery.

MCHRA has received an award thru the Tennessee Department of Mental Health to complete Phase 1, eight two-bedroom townhomes. We are requesting \$75,000 of Montgomery County's Opioid allocation to use as matching funds for the Neighborhood Service Center (NSC), a central hub for wrap around resident services. Please let me know if you need any additional information.

Your continued interest and support of our mission is appreciated,

Jamese .

Jane Hamrick Executive Director

Attachment

mchra.com

OPIOID FUNDING APPLICATION Montgomery County

Applying Agency: Mid-Cumberland Human Resource Agency

Federal Identification Number (FEIN#): 62-0923487

Project Name: Après Townhomes Nelghborhood Service Center

Amount Requested: \$75,000.00

Contact person for matters involving the proposal:

Name: Jane Hamrick

Title: Executive Director

Phone Number: 615-850-3912

Email Address: Jane.hamrick@mchra.com

Person authorized to sign contract if grant is awarded:

Name: Jane Hamrick

Title: Executive Director

Phone Number: 615-850-3912

Email Address: Jane.hamrick@mchra.com

Complete the Single-Year Grant Application or Two-Year Grant Application, depending on your organization's request.

APPLICATION FOR SINGLE-YEAR GRANT FUNDING

PROJECT INFORMATION

MCHRA is requesting \$75,000.00 of the Montgomery County Opioid Funding to support the construction of the area-wide Neighborhood Service Center.

Please choose the one area that best describes your agency's work.

O Addiction counseling/therapy

O Addiction treatment facility

O Drug prevention

Drug testing

Transitional housing

Other: Permanent

Supportive

Select the population(s) served by your organization.

O Youth/adolescents

O High-risk individuals

O Individuals seeking counseling/therapy

O_Individuals seeking-recovery options

O Family members or loved ones impacted by addiction

O Other

How many individuals will be served by your organization in the upcoming year?

O 100=499

O 500 – 999

O 1,000 - 1,500

○ >1,500

Please select the area(s) that best describe the goal(s) of this proposed program.

Treat Opioid Use Disorder ("OUD"): Support treatment of OUD and any co-occurring Substance Use Disorders ("SUD") or Mental Health ("MH") conditions through evidence-based strategies or programs that may include the expansion of treatment availability, expansion of telehealth, withdrawal management services, and support for evidence-based services that adhere to the American Society of Addiction Medicine continuum of care for OUD and any co-occurring condition.

Support Reople in Treatment and Recovery: Support people in recovery from OUD and cooccurring SUD/MH conditions through evidence-based strategies or programs that may include counseling, access to housing, transportation to treatment, and case-management.

- Connections to Care: Connect people who have or are at risk of developing OUD and any co-occurring SUD/MH conditions through evidence-based programs or strategies that may include ensuring health care providers are screening for OUD and other risk factors and know how to appropriately counsel and treat a patient for OUD treatment, providing training for Screening, Brief Intervention, and Referral Treatment ("SBIRT") in key areas (health, schools, colleges, criminal justice, and probation), and supporting crisis stabilization centers and assistance programs for individuals with OUD.
- Addressithe Needs of Griminal Justice Involved Persons: Address the needs of persons with OUD and any co-occurring SUD/MH conditions who are involved in, are at risk of becoming involved in, or are transitioning out of the criminal justice system through evidence-informed programs or strategies.
- Support the Needs of Pregnant or Parenting Women and Their Families, Including Babies with Neonatal Abstinence Syndrome ("NAS"): Address the needs of pregnant and parenting women with OUD and any co-occurring SUD/MH conditions, and the needs of their families, including babies with NAS through evidence-based programs or strategies that may include treatment, recovery services, training for obstetricians or other healthcare personnel, offering home-based wrap-around services to persons with OUD and co-occurring conditions such as parent skill training, and providing support for services, and funding related to children being removed from the home and/or being placed in foster care due to custodial opioid abuse.
- Preventing Over-Prescribing: Support efforts to prevent over-prescribing and ensure appropriate prescribing and dispensing of opioids through evidence-based programs or strategies that may include training for health care providers, support for non-opioid pain treatment alternatives, supporting enhancements or improvements to Prescription Drug Monitoring Programs ("PDMPs"), increasing electronic prescribing to prevent diversion or forgery, and educating dispensers on appropriate opioid dispensing.
- Prevent Misuse of Opioids: Support efforts to discourage or prevent misuse of opioids through evidence-based programs or strategies that may include funding media campaigns to prevent opioid misuse, public education related to drug disposal, drug takeback disposal or destruction programs, supporting evidence-informed prevention programs and curricula to address opioid-misuse or related SUD/MH conditions, and supporting access to mental health services for young people.
- Harm Reduction: Support efforts to prevent or reduce overdose deaths or other opioid-related harms through evidence-based programs that may include increasing availability and distribution of drugs that treat overdoses, training and education regarding drugs that treat overdoses, public education relating to immunity and Good Samaritan laws, syringe service programs and other evidence-informed programs to reduce harms associated with intravenous drug use, expanding access to testing and treatment for

infectious diseases resulting from intravenous opioid use, supporting program harm reduction services, and supporting screening for fentanyl in routine clinical toxicology testing.

First Responders: Support education of law enforcement or other first responders regarding appropriate practices and precautions when dealing with fentanyl or other drugs; and provision of wellness and support services for first responders and others who experience secondary trauma associated with opioid-related emergency events.

Research: Support opioid abatement research including monitoring, surveillance, data collection and evaluation of OUD treatment and prevention strategies, research non- opioid treatment of chronic pain, research on harm reduction and prevention efforts, and research to reduce and deter opioid misuse.

Other: Other goal(s) that do not align with the areas defined above. Please provide a brief description. (50 words)

PROJECT NARRATIVE

Provide a clear and thorough overview of the project including major activities that will be conducted as part of this project. Your response should include any information and data specific to the identified need and intended results. With each activity include who will implement it including their roles and responsibilities. (500 words)

The Mid-Cumberland Human Resource Agency (MCHRA) is an independent, non-profit organization committed to helping individuals and communities become more self-sufficient. MCHRA purchased a property in Burns, Tennessee, for \$600,000 to develop Après Townhomes, a new permanent supportive housing community. The 19-unit townhome development will house 72 men living with substance use disorder (SUD), including a target population of those with an Opioid Use Disorder (OUD). This permanent supportive housing community will be a NARR (National Alliance for Recovery Residences) Level 3 Facility, with behavioral therapies and recovery services offered onsite. Après Townhomes will serve the Mid-Cumberland region including Montgomery County.

MCHRA currently works with drug courts, mental health courts, and recovery courts, as well as other sober living communities and detox providers, in a 13-county area. We will leverage those relationships to identify potential residents while ensuring accessibility to safe and affordable housing, evidence-based curriculums, and wrap-around recovery services. Increasing the number of safe, affordable, quality, permanent, and supportive housing options for Tennesseans with mental illness and/or SUDs who are reentering the community from prisons and jails or have a history of incarceration in the Mid-Cumberland area will remediate inequalities in care seen in our targeted population.

MCHRA has secured funding for 8 of the 19 townhomes and is requesting \$75,000.00 from Montgomery County Oploid Funding to support construction of an on-site Neighborhood Service Center (the Center). The Center will serve as a central location for residents to participate in selfhelp recovery groups and receive wrap-around services. Once the homes are completed and movein ready, residents will have access to more than 25 certified support service program opportunities, including, but not limited to, Moral Reconation Therapy (MRT), Cognitive Behavior Therapy (CBT), Relapse Prevention, and Thinking for a Change. Après Townhomes will also allow residents to participate in FDA-approved Medication for Opioid Use Disorder (MOUD) and Alcohol Use Disorder (MAUD) in conjunction with behavioral therapies and recovery services. MCHRA staff will provide residents with courses in relapse prevention, family support services, anger management, codependency, and family financial management. MCHRA is dedicated to providing evidence-based curricula and tailored programs to ensure individuals receive the services needed after their initial assessment and intake.

The Center will provide a place for residents to engage in recovery services. These may include Alcoholics Anonymous, Narcotics Anonymous, Celebrate Recovery, and spiritual study to promote individualized growth and to recognize each person's recovery journey is different. The Center will house case management, outpatient treatment, and wrap-around services such as employment coaches who will be working to immediately connect residents with local employment partners. The Center will also serve as the transportation hub to connect residents to appointments, employment, and other legal obligations. Finally, MCHRA will have a dedicated space within the Center for the Department of Children's Services to hold supervised visitations to assist families with reunification.

MCHRA will serve Tennesseans ready to lead a life of recovery and Après Townhomes will provide affordable and safe housing in the Mid-Cumberland region. This housing comes not long after the devastating 2021 flooding and losses felt by many in our catchment area including Montgomery, Humphreys, and Hickman Counties.

What are the goals, objectives, and strategies/activities for this project? (500 words)

Goals and Objectives:

Goal 1: Secure funding for the construction of the Après Townhomes Neighborhood Service Center (the Center).

Objective 1: Within 6 months of creating a business plan, secure internal and community partner investments for the Center.

Objective 2: Within 12-months of creating a business plan, break ground and complete construction of the Center.

Objective 3: Within 3 months of starting direct resident services out of the Center, collect and report on client-level measures and outcomes.

April Clark, Program Director for 31 years, will oversee the daily implementation and success of the Après Townhome project. Ms. Clark, in conjunction with Jane Hamrick, MCHRA Executive Director 38 years, and Kevin Rye, CFO 31 years, will report back to the County as directed. If awarded, MCHRA will utilize these and other designated funding for the Neighborhood Service Center to be constructed at the same time as the eight TDMHSAS funded townhomes. *It is important to note that the acquired property is correctly zoned and shovel ready.* Parallel to the construction phase of the project, MCHRA staff will create all forms, documentation, policies and procedures, staffing plans, and database enhancements to support program development.

As residents begin to move in, there will be ongoing intakes, assessments, provision of direct outpatient services, recovery supports, employment, and transportation services occurring in the Neighborhood Service Center. This multi-purpose building will also house MCHRA support staff and 24-hour security to ensure residents have access to a range of services and supports so they feel safe while residing at Après Townhomes.

MCHRA plans to share successes, challenges, and lessons learned with the broader community about funding, construction, implementation, and resident outcomes through several internal and external mechanisms. In addition to being compliant with any County reporting requirements, MCHRA will prepare reports for all board members, investors, and community partners at a minimum quarterly describing the project; timeline accomplishments and adjustments; and progress toward goals and objectives. MCHRA will also share outcomes at statewide trainings as appropriate or where proposals can be submitted.

What evidence suggests that your project will be beneficially impactful to the treatment, recovery, and/or prevention of Opioid Use Disorder or other qualified use? (150 words)

These townhomes will continue to positively impact Middle Tennesseans for years to come by reducing housing insecurity and fatal overdoses. Housing is a critical aspect of recovery, supporting re-entry into the community after completing treatment. As previously mentioned, Après Townhomes will be a NARR Level III residence. This designation emphasizes resident leadership, governance, and mutual aid. Level IIIs offer nonclinical support services delivered by certified peer specialists or recovery coaches in the recovery houses. Peer support specialists and coaches are fully endorsed by SAMHSA (Substance Abuse and Mental Health Services Administration) as integral components of recovery housing. Recovery housing and other types of Peer Recovery Support Services (PRSS) have emerged as efficacious interventions utilizing lived experience to assist others in achieving and maintaining recovery (Smelson et al., 2013; Tracey et al., 2011). Outpatient treatment, medication policies, and drug testing are components of the Après Townhome model, recommended by SAMHSA, and complement the effectiveness of recovery housing.

Provide detailed demographics of the audience you plan to serve or reach and how the population was selected. Include an estimate of how many people you reasonably predict to impact through this project and percentage of those who are Montgomery County residents. (150 words)

Après Townhomes will house up to 72 individuals at a given time. The population to be served is adult males in the Mid-Cumberland catchment area who have substance use and/or co-occurring mental health disorders. Residents cannot be on the sex offender registry and must have completed detox, inpatient, and/or residential programming prior to placement or released from jail and sober.

The number of Montgomery County residents will be a direct result of eligible referrals from the County. MCHRA will identify focus populations experiencing disparate access, use, and outcomes related to housing and address those through Après Townhomes. MCHRA will partner with local and statewide providers to implement strategies to assist persons of diverse backgrounds to access culturally reflective treatment and recovery support.

Please complete the Project Implementation Work Plan to indicate a) activities & timelines; b) person(s) responsible for completing activities; c) project costs; and anticipated outcomes.

OUTCOMES

How will you evaluate this project to determine if goals are met? (150 words)

MCHRA will know that the project goals have been met once all funds needed to complete the construction of the Center are secured, and the physical building is constructed. Progress toward construction outcomes will be reviewed monthly in accordance with the proposed timeline created with the developer. Once residents move in, MCHRA will prepare reports for all investors and

community partners at a minimum quarterly describing the project; timeline accomplishments and adjustments; and progress toward goals and objectives. MCHRA will share outcomes at statewide trainings as appropriate or where proposals can be submitted. Data will be collected on Après Townhome residents and entered into the MCHRA's JustWare data system. This will enable MCHRA to review resident characteristics; service referral and attendance; progress on individuals' recovery goals; changes in recovery capital; etc. This information can be used to further report on the impact of permanent supportive housing in the Mid-Cumberland area.

Please describe the expected outcomes/ impact of the project. A copy of each product developed should be included in your final report. (200 words)

While the funding request is to support one-time construction costs, permanent supportive housing impacts residents by decreasing substance use, reducing the probability of relapse, lowering rates of incarceration, increasing incomes, increasing employment, and improving family functioning, among others (https://narronline.org/wp-content/uploads/2018/04/recoveryhousingtoolkit_final.pdf). These and other variables will be collected by MCHRA on each resident throughout their time in services and while living on the property. Creating a safe space for individuals to receive core services and support will provide a unique opportunity for sustained recovery among residents.

If your proposal is chosen for funding, how will the project be sustained after the grant ends? Will the project become part of your organization's budget? If no, why? What financial impact will this grant have? (75 words)

After the 12-month project period, the remaining construction costs will be absorbed by funding from various state, local, and private entities. This is part of the program development plan created by MCHRA. Additionally, once Après Townhomes are occupied, each resident will pay rent at a rate of \$150.00 a week. The rent will be used to repay MCHRA for the original investment through depreciation over the next 40 years.

Please provide a brief description of <u>other</u> project(s) your agency/organization has successfully implemented. (150 words)

MCHRA has extensive and varied expertise with the recovery community and serves the following counties: Cheatham, Montgomery, Houston, Humphreys, Stewart, Williamson, Hickman, Lewis, Perry, Sumner, Rutherford, Cannon, and Trousdale.

MCHRA has 35+ years of experience operating the Community Corrections Program and Misdemeanor Management Services (CCP/MMS) in 22 courts throughout 13 counties and 7 judicial districts. MCHRA, through our CCP/MMS, is exceptionally experienced and very successful in providing accountability for clients who are serving time on house arrest and participating in substance abuse services. CCP/MMS is an intensive supervision program where clients report as often as twice per week in the beginning. Clients are required to check in and out of their homes every day; by doing so, they receive day-for-day credit toward completing their prison sentences as if they were actually in prison. This experience will be invaluable as we manage the Après Townhomes, a NARR Level 3 (Supervised) Facility.

BUDGET NARRATIVE

The total construction cost of the Neighborhood Service Center is \$600,000.00. MCHRA is a dedicated community partner of 49 years and is creating permanent supportive housing accessible to the Mid-Cumberland area, inclusive of Montgomery County. MCHRA is asking for \$75,000.00 or approximately 7.6% of the Montgomery County Opioid Funding for this project. MCHRA's esteemed board has already voted to dedicate \$120,840.00 to the construction of the Neighborhood Service Center and Agency management is in the process of securing the remaining funds from private and other collaborative partners. Specifically, MCHRA is in the process of securing funds from other Mid-Cumberland counties for a pending total of \$129,160.00. Finally, MCHRA has an additional \$250,000.00 in requests pending from foundations.

A summary of the funding is provided below:

- Mid-Cumberland Human Resource Agency: \$120,840.00 (confirmed)
- Partner Counties: \$154,160.00 (pending)
- Montgomery County: \$75,000.00 (requested)
- Foundation: \$250,000.00 (pending)

Total cost of Neighborhood Service Center: \$600,000.00

There are no other intended uses of the funds beyond construction.

Have you received grant funding from another federal, state, city, county, or public/ private entity to fund this or other related projects? <u>YES</u> NO If YES, please explain (100 words)

In April 2023, MCHRA was awarded a CHI 3.0 Grant through the Tennessee Department of Mental Health and Substance Abuse Services (TDMHSAS). This grant includes a \$1,700,000.00 investment for one-time infrastructure costs, as well as \$69,497.00 for recurring annual operational costs to begin at the time of start of occupancy/operations. The infrastructure portion of the grant provides MCHRA with the capital to complete 8 of the 19 townhomes in the community. Additionally, the MCHRA board has allocated \$120,840.00 toward the construction of the Center.

Is your organization charging a fee or billing insurance for services provided in the project defined above? YES NO

For the purposes of this project, MCHRA is requesting funds to support the construction of the

Center. It is currently anticipated that the funds will support the construction of the Center. The physical building would be completed within the 12-month project period; however, evidence-based services may not start until after the 12-month period ends.

If you receive only partial funding for this project, will you still be able to effectively use funds for the identified purpose? If so, how? (150 words)

Any funds received through the Montgomery County Opioid Funding opportunity will solely be used to support the construction of the Neighborhood Service Center. Having dedicated case management, recovery support, employment, transportation, and wraparound services on the property available to residents is invaluable to helping individuals rebuild their lives and pursue longterm recovery. MCHRA will continue to seek other funding sources to complete the construction of the Center, but these funds will allow the townhomes and the Center construction to occur simultaneously.

		RECOVERY RESIDENCE LEVELS OF SUPPORT					
NARR National Association of Recovery Residences		LEVEL I Peer-Run	LEVEL II Monitored	LEVEL III Supervised	LEVEL IV Service Provider		
	ADMINISTRATION	 Democratically run Manual or P& P 	 House manager or senior resident Policy and Procedures 	 Organizational hierarchy Administrative oversight for service providers Policy and Procedures Licensing varies from state to state 	 Overseen organizational hierarchy Clinical and administrative supervision Policy and Procedures Licensing varies from state to state 		
SIANDARDS CRITERIA	SERVICES	 Drug Screening House meetings Self help meetings encouraged 	 House rules provide structure Peer run groups Drug Screening House meetings Involvement in self help and/or treatment services 	 Life skill development emphasis Clinical services utilized in outside community Service hours provided in house 	 Clinical services and programming are provided in house Life skill development 		
	RESIDENCE	Generally single family residences	 Primarily single family residences Possibly apartments or other dwelling types 	Varies – all types of residential settings	 All types – often a step down phase within care continuum of a treatment center May be a more institutional in environment 		
	STAFF	 No paid positions within the residence Perhaps an overseeing officer 	At least 1 compensated position	 Facility manager Certified staff or case managers 	 Credentialed staff 		

· · ·

.

.

. .

RESOLUTION AUTHORIZING FUNDING IN AN AMOUNT NOT TO EXCEED SIXTY-FIVE THOUSAND DOLLARS (\$65,000) FOR PURCHASE OF PROPERTY LOCATED ON PAGEANT LANE

WHEREAS, Montgomery County is constructing a new facility and is in need of property in close proximity to the new facility; and

WHEREAS, Montgomery County has located a willing seller who is willing to sell property that would be suitable; and

WHEREAS, the property located along the west side of Pageant Lane about 300+/- feet south of Crossland Ave. (Map & Parcel Number 066M-015.00) would be useful to the services provided by the Montgomery County; and

WHEREAS, the cost would be in an amount not to exceed sixty-five thousand dollars (\$65,000) for the property and any costs associated with such closing; and

WHEREAS, there are funds available in the FY'23-'24 budget that are to be used towards the purchase of land.

NOW THEREFORE BE IT RESOLVED, by the Montgomery County Board of County Commissioners assembled in Regular Session on this 8th day of January 2024 that the budget of the Montgomery County Capital Projects fund be amended to add an amount not to exceed sixty-five thousand dollars (\$65,000) to be used for the purchase of the aforementioned property above located on the west side of Pageant Lane.

Duly passed and approved this 8th day of January, 2024.

Sponsor upervisor Brvant Commissione 8hr Approved Wes Golden, County Mayor

Attested

RESOLUTION AMENDING THE BUDGET OF THE MONTGOMERY COUNTY ELECTION COMMISSION FOR REPLACEMENT EQUIPMENT

WHEREAS, Montgomery County is one of the fastest growing communities in Tennessee and the Montgomery County Election Commission must continue to efficiently and effectively meet the needs of the citizens of Montgomery County; and

WHEREAS, the Montgomery County Election Commission utilizes a variety of equipment to run the elections of Montgomery County in an efficient and accurate method, and some of that equipment has reached the end of its lifespan and must be replaced; and

WHEREAS, the Montgomery County Election Commission has identified a need to upgrade 44 of its 88 KnowInk poll pads, due to inability to update the equipment security software as the poll pads have reached the end of useful life.

NOW, THEREFORE, BE IT RESOLVED by the Montgomery County Board of Commissioners assembled in regular session on this 8th day of January 2024, that the Montgomery County Election Commission's Fiscal Year 2024 operating budget is hereby amended as follows for the replacement of 44 KnowInk Poll Pads:

101-51500-00000-51-57310	Data Processing	\$.22,000.00
	TOTAL FUNDING NEEDED	\$ 22,000.00

Duly approved this 8th day of January 2024.

Sponsor	Elideth Black
-	Elizabeth Black, Administrator of Elections
Commissioner	Raberett
	Rashidah heverett
	70

Wes Golden, County Mayor

Junea athel Attested

COUNTY COMMISSION MINUTES FOR

DECEMBER 11, 2023

SUBMITTED FOR APPROVAL JANUARY 8, 2024

BE IT REMEMBERED that the Board of Commissioners of Montgomery

County, Tennessee, met in regular session, on Monday, December 11, 2023, at 6:00 P.M. Present and presiding, the Hon. Wes Golden, County Mayor (Chairman). Also present, Lee Harrell, Chief of Staff, Teresa Cottrell, County Clerk, John Fuson, Sheriff, Tim Harvey, County Attorney, Jeff Taylor, Director of Accounts and Budgets, and the following Commissioners:

Joshua Beal Nathan Burkholder Carmelle Chandler Billy Frye Ryan Gallant John Gannon David Harper Jason Knight Michael Lankford Rashidah Leverett Lisa Prichard Chris Rasnic Rickey Ray David Shelton Autumn Simmons Tangi Smith Walker Woodruff

PRESENT: 17

ABSENT: Joe Creek, Jorge Padro, Joe Smith, and Jeremiah Walker (4)

When and where the following proceedings were had and entered of record,

to-wit:

The floor was opened for the Public Comment Period. No speakers came forward.

The following Zoning Resolutions were Adopted:

- CZ-18-2023 Resolution of the Montgomery County Board of Commissioners Amending the Zone Classification of the Property of Jack Frazier, Joe Frazier, Jason Frazier 387 Norris Hankook Rd. Big Rock, TN 37023
- CZ-19-2023 Resolution of the Montgomery County Board of Commissioners Amending the Zone Classification of the Property of Johnny Goad

The following Zoning Resolution Failed:

CZ-16-2023 Resolution of the Montgomery County Board of Commissioners Amending the Zone Classification of the Property of Stiltz Iron Inc. – Cooper Boudreau

The following Resolutions and Items were Adopted and Approved as part of the Consent Agenda:

- 23-12-1 Resolution of the Montgomery County Board of Commissioners Approving Amendments to the 2023-24 School Budget
- 23-12-2 Resolution by the Montgomery County Child Advocacy Center Accepting Additional Grant Funds from the Children's Advocacy Centers of Tennessee and Amending the Budget of the Montgomery County Child Advocacy Center in the Amount of Ninety-Two Thousand Four Hundred Forty-Eight Dollars (\$92,448)
- 23-12-3 Resolution Amending the Budget of the Montgomery County Emergency Medical Service (EMS) for the Addition of One Assistant Chief of Administration Position
- 23-12-4 Resolution to Accept Hazard Mitigation Grant Program (HMGP) DR-4476-0002 Montgomery County Early Warning Sirens Project and Appropriate Funds
- 23-12-6 Resolution Authorizing the Execution and Delivery of a Site Location and Development Agreement with the City of Clarksville, Tennessee, the Industrial Development Board of the County of Montgomery and LG Chem America Advanced Materials, Inc.
 - Commission Minutes November 13, 2023
 - County Clerk's Report
 - Nominating Committee Nominations
 - County Mayor Nomination and Appointments

Commissioner Padro arrived at 6:14 P.M. The Minutes shall reflect 18 Present and 3 Absent for the remainder of the meeting.

The following Resolution was Adopted:

23-12-5 Resolution to Support Legislation to Prohibit a Person from Concurrently Serving on a County Commission and a Local Legislative Body of a Municipality

Reports Filed:

- 1. Building & Codes Monthly Reports
- 2. CMCSS Quarterly Project Report
- 3. CMCSS Quarterly FinanceReport
- 4. Trustee's Reports
- 5. Accounts & BudgetsReports

The Board was adjourned at 6:21 P.M.

Submitted by:

)UON 20 O I Teresa Cottrell County Clerk SEAL

County Clerk's Report January 8, 2024

Comes Teresa Cottrell, County Clerk, Montgomery County, Tennessee, and presents the County Clerk's Report for the month of December 2023.

I hereby request that the persons named on the list of new applicants to the office of Notary Public be elected. The Oaths of the Sheriff's Deputy and Deputy County Officials are approved as taken.

This report shall be spread upon the minutes of the Board of County

Commissioners.

This the 8th day of January 2024.

alottal



OATH OF DEPUTY SHERIFF

NAME	OFFICE	DATE
Joshua Beck	Deputy Sheriff	12/18/2023

OATHS OF DEPUTY COUNTY OFFICIALS

NAME	OFFICE	DATE
Jessica Caselli	Deputy Register	12/18/2023
Alessia Cavazos	Deputy Register	12/18/2023

10 ° 1

.

MONTGOMERY COUNTY CLERK TERESA COTTRELL COUNTY CLERK 350 PAGEANT LANE SUITE 502 CLARKSVILLE TN 37040 Telephone 931-648-5711 Fax 931-572-1104

Notaries to be elected January 08,2024

1

ł

÷

Ŧ

÷

2

NAME	HOME ADDRESS AND PHONE	BUSINESS ADDRESS AND PHONE
1. SOYOUNG AN	1767 OAK FOREST DR CLARKSVILLE TN 37043 404 782 1070	101 LIFES GOOD WAY CLARKSVILLE TN 37040
2. TAMMY LYNN EARP	813 WEATHERBY DR CLARKSVILLE TN 37040 931 444 7605	813 WEATHERBY DR CLARKSVILLE TN 37040 9312202676
3. YOLANDA R EZEKIEL	4620 SANGO RD CLARKSVILLE TN 37043 912 257 2882	222 2ND AVE SOUTH STE 2100 NASHVILLE TN 37201 615 252 2136
4. REBECCA DAWN FISHER	4409 THOMASVILLE RD CHAPMANSBORO TN 37035 615 506 0971	2197 MADISON ST ATE 101 CLARKSVILLE TN 37043 931 645 2124
5. JESSICA FLECK	1321 BARBARA DR CLARKSVILLE TN 37043 615 506 3586	3180 FT CAMPBELL BLVD CLARKSVILLE TN 37042 931 431 5758
6. RACHEL FOGLE	1512 AMBLEWOOD WAY CLARKSVILLE TN 37043 904-885-5916	110 9TH AVE S NASHVILLE TN 37203 904 885 5916
7. KAREN GRIMES	1204 CHAGFORD DRIVE CLARKSVILLE TN 37040 931-257-6362	
8. LEAHJON S HEFLIN	3139 HWY 46 INDIAN MOUND TN 37079 931 327 2611	629 NORTH RIVERSIDE DRIVE CLARKSVILLE TN 37040 9316454512
9. DIANDRA MARIE HILMO	1037 HARDING DR CLARKSVILLE TN 37042 334 447 9702	251 DOVER ROAD CLARKSVILLE TN 37042 931 905 7960
10. MEGAN HITE	3000 DALTON SMITH CT APT 1800- CLARKSVILLE TN 37043 256-426-7141	· · · · ·
11. RODNEY D LIFSEY	300 ABELINE DR CLARKSVILLE TN 37043 931 320 5841	135 COMMERCE ST CLARKSVILLE TN 37040 931 648 0656
12. TABITHA MCCLOUD	78 EAST FORK DR APT 3 CLARKSVILLE TTN 37042 615-830-0167	107 W CONCORD CLARKSVILLE TN 37042 931 553 1010

MONTGOMERY COUNTY CLERK TERESA COTTRELL COUNTY CLERK 350 PAGEANT LANE SUITE 502 CLARKSVILLE TN 37040 Telephone 931-648-5711 Fax 931-572-1104

Notaries to be elected January 08,2024

ŝ,

:

Ì

NAME	HOME ADDRESS AND PHONE	BUSINESS ADDRESS AND PHONE
	802 BIGLEN RD APT B	107 W CONCORD DR
13. CORY MCKIE JR	CLARKSVILLE TN 37042	CLARKSVILLE TN 37042
	803 397 9338	803 397 9338
1	153 MAURÉEN DR APT B	251 DOVER ROAD
14. RENE LYNNE MEYERS	CLARKSVILLE TN 37043	CLARKSVILLE TN 37042
	719 482 4137	931 905 7960
	274 CRANKLIN CIR	308 S 2ND STREET
15. THERESA R MILLS	CLARKSVILLE TN 37042	CLARKSVILLE TN 37041
	931 220 9179	931 552 1480
π.	3389 MELISSA LN	
16. RUESHANNA MORRIS	CLARKSVILLE TN 37042	
·	347 570 8933	
	920 TREY PHILLIPS DR	1477 TINY TOWN RD
17. KATHERINE MORTON	CLARKSVILLE TN 37042	CLARKSVILLE TN 37042
	931-639-4158	931 436 2140
	1000 GARFIELD WAY	124 DUNBAR CAVE RD
18. JOSHUA ONEILL	CLARKSVILLE TN 37042	
	706 325 2747	CLARKSVILLE TN 37043
	3039 CORE DR	2050 LOWES DR
19. HELLY PATEL	CLARKSVILLE TN 37042	CLARKSVILLE TN 37042
	224-800-4444	9314316800
*		411 ALFRED THÙN RD
20. KIRSTEN M PENISTON	PALMYRA TN 37142	CLARKSVILLE TN 37040
	937 205 8247	931 647 0029
	1028 FOXMOOR DR	312 ROSĂ L PARKS AVE
21. SHELBY A PRESSLEY	CLARKSVILLE TN 37042	NASHVILLE TN 37243
	931 561 9095	6157418890
	691 ANDERSON RD	691 ANDERSON RD
22. ELAINE D PRICE	CLARKSVILLE TN 37043	CLARKSVILLE TN 37043
	931 358 9607	931 206 8622
	1231 MADISON ST	308 SOUTH SECOND ST
23. LARRY A ROCCONI JR	CLARKSVILLE TN 37040	CLARKSVILLE TN 37040
	931 320 5291	931 552 1480
4 y.	633 WOODHAVEN DR	2050 LOWES DR
24. JESSICA SCOTT	CLARKSVILLE TN 37042	CLARKSVILLE TN 37040
· .	787-415-6600	9314316800
	2740 TRENTON RD APT 2106	2700 WILMA RUDOLPH BLVD
25. ETHAN SEESHOLTZ	CLARKSVILLE TN 37040	CLARKSVILLE TN 37040
	931-249-8377	9315528686

MONTGOMERY COUNTY CLERK TERESA COTTRELL COUNTY CLERK 350 PAGEANT LANE SUITE 502 CLARKSVILLE TN 37040 Telephone 931-648-5711 Fax 931-572-1104

Notaries to be elected January 08,2024

NAME	HOME ADDRESS AND PHONE	BUSINESS ADDRESS AND PHONE
26. STEPHANIE E SKINNER	1552 TYLERTOWN RD APT 102 CLARKSVILLE TN 37040 540 842 1110 3828 BENJAMIN DR	1552 TYLERTOWN RD APT 102 CLARKSVILLE TN 37040 540 842 1110
27. V GAIL SMITH	CLARKSVILLE TN 37040 931 624 1167	à= à= à
28. BRITTNEY STEWART		CLARKSVILLE TN 37040 931 218 7800
29. JANE SWARTZ	INDIAN MOUND TN 37079 931 220 5147	2540 MADISON ST STE C CLARKSVILLE TN 37043 931 410 3030
30. DWIGHT THOMAS JR	231 SMITHSON LANE UNIT C CLARKSVILLE TN 37040 615-906-2223	325 COMMERCW ST CLARKSVILLE TN 37040 931-648-7036
31. COLAINA J TOWNSEND	333 WINTER TERRACE LANE CLARKSVILLE TN 37040 202 615 9796	500 C ST SW WASHINGTON DC 20472
32. JENNIFER VIETZKE	3676 PRESTWICKE PL ADAMS TN 37010 615-210-5665	3676 PRESTWICKE PL ADAMS TN 37010 931 320 9780
33. C WALKER	113 HICKRY TRACE RD 2 CLARKSVILLE TN 37040 615 715 0630	124 DUNBAR CAVE RD CLARKSVILLE TN 37043 931 245 8800

NOMINATING COMMITTEE

January 8, 2024

AGRICULTURE COMMITTEE

Amy Barrett eligible for re-appointment of a second two-year term to expire January 2026.

Leonard Adkins eligible for re-appointment of a third two-year term to expire January 2026.

Commissioner David Harper nominated to replace Commissioner Nathan Burkholder for a two-year term to expire January 2026.

Commissioner Rickey Ray nominated to replace Commissioner Michael Lankford for a two-year term to expire January 2026.

JAIL AND JUVENILE DETENTION COMMITTEE

Commissioner Carmelle Chandler nominated to replace Commissioner Lisa Prichard for a two-year term to expire January 2026.

Commissioner Chris Rasnic nominated to replace Commissioner Ryan Gallant for a two-year term to expire January 2026.

MUSEUM BOARD

Dan Black eligible for re-appointment of a second three-year term to expire January 2027.

Larry Richardson eligible for re-appointment of a second three-year term to expire January 2027.

Jane Olson nominated to replace Wes Sumner for a three-year term to expire January 2027.

NOMINATING COMMITTEE

Commissioner Rashidah Leverett nominated to replace Commissioner Rickey Ray from Districts 4, 5, 20 or 21 for a two-year term to expire January 2026.

Commissioner Ryan Gallant nominated to replace Commissioner Chris Rasnic from Districts 2, 14, 17, or 18 for a two-year term to expire January 2026.

SCHOOL LIAISON COMMITTEE

Commissioner David Harper nominated to replace Commissioner John Gannon from Districts 1, 3, 15, or 19 for a two-year term to expire January 2026.

Commissioner Autumn Simmons nominated to replace Commissioner Rashidah Leverett from Districts 4, 5, 20, or 21 for a two-year term to expire January 2026.

Commissioner Nathan Burkholder nominated to replace Commissioner Walker Woodruff from Districts 6, 7, 13, or 16 for a two-year term to expire January 2026.

Commissioner Chris Rasnic nominated to replace Commissioner Ryan Gallant from Districts 2, 14, 17, or 18 for a two-year term to expire January 2026.

COUNTY MAYOR NOMINATIONS

January 8, 2024

ANIMAL CARE AND CONTROL COMMITTEE.

Commissioner John Gannon nominated to replace Commissioner Joshua Beal for his first two-year term to expire January 2026.

Jennifer Ware has been filling the unexpired term of Tom Creech and is nominated to serve her first two-year term to expire January 2026.

Dr. Jennifer Whitbeck nominated to serve an additional two-year term to expire January 2026.

COMMUNITY CORRECTIONS ADVISORY BOARD

William Vogle (Robertson Co Commission) is nominated to replace Patsy Gregory for a three-year term with term to expire November 2026.

Rob Martin (Defense Attorney) nominated to replace Reid Poland for a three-year term to expire November 2026.

Diva Wilkens (Probation Officer) nominated to serve another three-year term with term to expire November 2026.

Melissa Kline (Non-Profit Agency) nominated to replace Mary Davila for a two-year term with term to expire November 2025.

Sonya Hobbs (Non-Profit Agency) nominated to serve another two-year term with term to expire November 2025.

Tony Eldridge (Private Citizen) nominated to serve another two-year term with term to expire November 2025.

Tonya Mullins (Private Citizen) nominated to replace Patrice Hannah for a two-year term to expire November 2025.

Jason White (Private Citizen) nominated to serve another two-year term with term to expire November 2025.

PUBLIC BUILDING AUTHORITY

Wes Sumner has been filling the unexpired term of John Gannon and is nominated to serve an additional six-year term to expire December 2029.

PURCHASING COMMITTEE

,

.

Commissioner Billy Frye nominated to replace Commissioner Jorge Padro to serve a one-year term to expire January 2025.

Commissioner Walker Woodruff nominated to replace Commissioner Nathan Burkholder to serve a one-year term to expire January 2025.

Commissioner Tangi Smith nominated to replace Commissioner Carmelle Chandler to serve a oneyear term to expire January 2025.

Commissioner David Shelton nominated to replace Commissioner Jason Knight to serve a one-year term to expire January 2025.

,

COUNTY MAYOR APPOINTMENTS

January 8, 2024

BUDGET COMMITTEE

Commissioner Joshua Beal is appointed to replace Commissioner Gannon and serve a one-year term to expire January 2025.

Commissioner Michael Lankford is appointed to replace Commissioner Rashidah Leverett to serve a one-year term to expire January 2025.

Commissioner Autumn Simmons is appointed to serve another one-year term to expire January 2025.

Commissioner Joe Smith is appointed to serve another one-year term to expire January 2025.

STORM WATER BOARD OF APPEALS

Cindy Greene is appointed replace Grant Shaw (Lay Member) for a two-year term to expire January 2026.

Shannon Heim is appointed replace Allen Caldwell (Lay Member) for a two-year term to expire January 2026.

Ed Neely is appointed replace Stanley Calhoun (Alternate) for a two-year term to expire January 2026.

E-911 EMERGENCY COMMINICATION DISTRICT BOARD

Commissioner David Harper is reappointed for another four-year term to expire January 2028.

Chief Deputy John Smith is reappointed for another four-year term to expire January 2028.

Jimmy Winters is appointed for a four-year term to expire January 2028.

On Motion to Adopt by Commissioner Shelton, seconded by Commissioner Walker, the

foregoing Consent Agenda items were Adopted and Approved by the following roll call vote:

District	Commissioner	Vote	District	Commissioner	Vote	District	Commissioner	Vote
1	John Gannon	Y	8	Tangi Smith	Y	15	David Harper	Y
2	Jason Knight	Y	9	Jorge Padro	Y	16	Lisa Prichard	Y
3	Joe Smith	Y	10	Jeremiah Walker	Y	17	Chris Rasnic	Y
4	Rickey Ray	Y	11	Joe Creek	Y	18	Ryan Gallant	Y
5	Rashidah Leverett	Y	12	Carmelle Chandler	• Y	19	Billy Frye	Y
6	Michael Lankford	Y	13	Walker Woodruff	Y	20	Autumn Simmons	Y
7	Nathan Burkholder	Y	14	Joshua Beal	Y	21	David Shelton	Y
7	Nathan Burkholder	Y	14	Joshua Beal	Y	21	David Shelton	Y

Yeses - 21 Noes -0 Abstentions -0

ABSENT: None

. .

RESOLUTION TO AMEND THE BUDGETS OF VARIOUS FUNDS FOR FISCAL YEAR 2024 IN CERTAIN AREAS OF REVENUES AND EXPENDITURES

WHEREAS, the Director of Accounts and Budgets has performed continuing reviews of the status of funding needs and the receipts of revenues anticipated in support of the various budgets; and

WHEREAS, the County Commission desires to appropriate funding to these expenditure accounts from various sources including revenues, designated fund balances, and/or other sources within the funds in which those accounts operate.

NOW THEREFORE BE IT RESOLVED, by the Montgomery County Board of Commissioners, assembled in regular business session this 8th day of January 2024 that the budgets for various funds for FY24 be amended as to revenues and expenditures, according to the attached Account Schedule 1.

Duly passed and approved this 8th day of January 2024.

Sponsor

Commissioner

Approved

Wes Golden, County Mayor

500

Attested Teresa Cottrell, Count potrail

(This Resolution was Amended by the following roll call vote.)

Montgomery County Government Schedule 1 General Fund Budget

Budget Intereste Amended 1/20/2023 (Decrose) Budget ESTIMATED REVENUES (Decrose) Budget 00130 CURRENT PROPERTY TAX \$2,200,000 \$2,200,000 00120 TRUSTEE COLLECTIONS - BA \$30,000 \$30,000 00120 TRUSTEE COLLECTIONS - BA \$30,000 \$30,000 0140 INTEREST & PENALTY \$300,000 \$40,000 01612 PMTS IN LIEU OF TAXES - \$753 \$763 0162 PMTS IN LIEU OF TAXES - \$15,327 \$91,53,27 0162 PMTS IN LIEU OF TAXES - \$25,000 \$2,500,000 0250 LITIGATION TAX - GENERAL \$39,000 \$80,000 0250 LITIGATION TAX - GENERAL \$30,000 \$2,000,000 0260 LITIGATION TAX - GENERAL \$30,000 \$2,000,000 0270 BUSINES TAX \$2,000,000 \$2,000,000 0270 BUSINES TATE TELECOMMUNICA - - Teal Local Taxes \$2,205,090 \$92,205,090 1120 ANIMAL REGISTRATION 195,000 1,500,000 1120 ANIMAL REGISTRATION 195,000 1,600 1120 ANIMAL REG		2023-2024	Proposed	2023-2024
1/30/2023 (Pecress) Budget ESTIMATED REVENUES 1/30/2023 Budget Lacal Taxes 50.10 CURENT PROPERTY TAX 82,200,000 800,000 40.13 OLIRENT PROPERTY TAX 82,200,000 800,000 40.12 TRUSTEE'S COLLECTIONS - BA 30,000 300,000 40.12 TRUSTEE'S COLLECT 500,000 500,000 40.140 INTEREST & PENALTY 300,000 1,640,000 1,640,000 40.161 PMTS IN LIEU OF TAXES - 915,327 915,327 915,327 40.250 UNTGATION TAX- GENERAL 390,000 390,000 402000 40.250 UNTGATION TAX- GENERAL 390,000 390,000 4030,000 40.250 UNTGATION TAX- GENERAL 390,000 400,000 400,000 40.320 BANK EXCISE TAX 400,000 400,000 400,000 40.320 BANK EXCISE TAX 400,000 195,000 1130,000 41.320 ANIMAL REGISTRATION 195,000 195,000 1130,000 1130 ANIMAL REGISTRATION 190,000 1,500,000 1,500,000 1130 ANIMAL REGISTRATION 195,000 1,500,000 </th <th></th> <th></th> <th></th> <th>7.5.5.7. (C.1.5.6.)</th>				7.5.5.7. (C.1.5.6.)
Local Taxes 92,200,000 82,200,000 4012 OURRENT PROPERTY TAX 82,200,000 800,000 40125 TRUSTEE'S COLLECTIONS - BA 30,000 30,000 40125 TRUSTEE'S COLLECTIONS - BA 30,000 500,000 40130 CIRCUIT/CHANCERY COLLECT 500,000 500,000 40152 PMTS IN LIEU OF TAXES - 763 763 40162 PMTS IN LIEU OF TAXES - 915,327 915,327 40250 LITICATION TAX - GENERAL 390,000 390,000 40250 LITICATION TAX - SECIAL P 80,000 80,000 40201 UTICATION TAX - SECIAL P 80,000 40,000 402030 UTICATION TAX - SECIAL P 80,000 40,000 402030 UTICATION TAX - SECIAL P 80,000 40,000 402030 WHOLESALE BER TAX 400,000 40,000 40303 INTERTATITE TELECOMMUNICA - - - - - - 41120 ANIMAL REGISTRATION 195,000 1130,00,000 1130 ANIMAL NACINTATION 10,000 10,000 1130 ANIMAL NEGISTRATION 1,500,000 1,500,000 <t< th=""><th></th><th></th><th></th><th></th></t<>				
Local Taxes 92,200,000 82,200,000 4012 OURRENT PROPERTY TAX 82,200,000 800,000 40125 TRUSTEE'S COLLECTIONS - BA 30,000 30,000 40125 TRUSTEE'S COLLECTIONS - BA 30,000 500,000 40130 CIRCUIT/CHANCERY COLLECT 500,000 500,000 40152 PMTS IN LIEU OF TAXES - 763 763 40162 PMTS IN LIEU OF TAXES - 915,327 915,327 40250 LITICATION TAX - GENERAL 390,000 390,000 40250 LITICATION TAX - SECIAL P 80,000 80,000 40201 UTICATION TAX - SECIAL P 80,000 40,000 402030 UTICATION TAX - SECIAL P 80,000 40,000 402030 UTICATION TAX - SECIAL P 80,000 40,000 402030 WHOLESALE BER TAX 400,000 40,000 40303 INTERTATITE TELECOMMUNICA - - - - - - 41120 ANIMAL REGISTRATION 195,000 1130,00,000 1130 ANIMAL NACINTATION 10,000 10,000 1130 ANIMAL NEGISTRATION 1,500,000 1,500,000 <t< th=""><th></th><th></th><th>· · · · · · · · · · · · · · · · · · ·</th><th></th></t<>			· · · · · · · · · · · · · · · · · · ·	
40110 CURRENT PROPERTY TAX \$2,200,000 \$2,200,000 40121 TRUSTES COLLECTIONS - A \$80,000 \$80,000 40122 TRUSTES COLLECTIONS - BA \$30,000 \$50,000 40130 CIRCUT/CHANCERY COLLECT \$50,000 \$50,000 40140 INTEREST & PENALTY \$300,000 \$40,000 40151 PMTS IN LIEU OF TAXES - 763 763 40162 PMTS IN LIEU OF TAXES - \$15,527 \$915,327 40250 UTIGATION TAX - GENERAL \$30,000 \$2,600,000 40250 UTIGATION TAX - SECIAL P \$80,000 \$80,000 40250 UTIGATION TAX - SECIAL P \$80,000 \$40,000 40250 UTIGATION TAX - SECIAL P \$80,000 \$40,000 40320 BANK EXCISE TAX \$2,000,000 \$40,000 40320 BANK EXCISE TAX \$400,000 \$40,000 40320 BANK EXCISE TAX \$400,000 \$40,000 40320 BANK EXCISE TAX \$400,000 \$40,000 41320 ANIMAL REGISTRATION \$195,000 \$190,000 1130 ANIMAL REGISTRATION \$195,000 \$1,600,000 1140 CABLE TV FRANCHISE \$30,000 \$30,0000				
40120 TRUSTEE'S COLLECTIONS - BA 800,000 800,000 40125 TRUSTEE COLLECTIONS - BA 30,000 30,000 40130 CIRCUTYCHANCERY COLLECT 500,000 500,000 40140 INTEREST & PENALTY 300,000 300,000 40161 PMTS IN LIEU OF TAXES - 763 763 40122 PMTS IN LIEU OF TAXES - 915,327 915,327 40220 HOTEL TAX 2,500,000 2,500,000 40220 LITIGATION TAX - GENERAL 390,000 300,000 40220 LITIGATION TAX - GENERAL 390,000 400,000 40270 BUSINESS TAX 2,000,000 2,000,000 40270 BUSINESS TAX 400,000 400,000 40330 WHOLESALE BEER TAX 400,000 400,000 40330 WHOLESALE BEER TAX 400,000 400,000 41120 ANIMAL REGISTRATION 195,000 195,000 41130 ANIMAL REGISTRATION 195,000 1,500,000 41120 ANIMAL REGISTRATION 10,000 30,000 4120 OPTHER PERMITS 300,000 41400,000 4120 ANIMAL REGISTRATION 10,000 1,500,000 4120 A		62 200 000		000 000 000
40125 TRUSTEE COLLECTIONS - BA 30,000 30,000 40130 CRCUIT/CHANCERY COLLECT 500,000 500,000 40140 INTERTS & PENALTY 300,000 1,640,000 40161 PMTS IN LIEU OF TAXES - 763 763 40162 PMTS IN LIEU OF TAXES - 915,327 915,327 40250 LITIGATION TAX - GENERAL 390,000 2,500,000 40250 LITIGATION TAX - SENERAL 390,000 80,000 40250 LITIGATION TAX - SENERAL 390,000 40,000 40250 LITIGATION TAX - SENERAL 390,000 40,000 40250 BUSINESS TAX 2,000,000 40,000 40320 BANK EXCISE TAX 400,000 40,000 40330 WHOLESALE BEER TAX 400,000 40,000 40330 WHOLESALE BEER TAX 400,000 10,000 41120 ANIMAL REGISTRATION 195,000 195,000 41130 ANIMAL VACCINATION 10,000 10,000 41140 CABLE TY FRANCHISE 300,000 300,000 4150 OTHER PERMITS 375,000 375,000 4150 OTHER PERMITS 375,000 2,410,000 4110 CABLE P				
40130 CIRCUIT/CHANCERY COLLECT 500,000 500,000 40140 INTEREST & PENALTY 300,000 300,000 40161 PMTS IN UEU OF TAXES - 753 753 40162 PMTS IN UEU OF TAXES - 915,327 915,327 40220 HOTEL, MOTEL TAX 2,500,000 2,600,000 40220 HOTEL, MOTEL TAX 2,500,000 390,000 40220 HOTEL, MATEL AX 2,000,000 2,000,000 40230 LITIGATION TAX - GENERAL 390,000 4000,000 40230 UNITERST TAX 2,000,000 2,000,000 40330 WHOLESALE BEER TAX 400,000 400,000 40330 WHOLESALE BEER TAX 400,000 400,000 40330 WHOLESALE BEER TAX 400,000 400,000 41120 ANIMA REGISTRATION 195,000 195,000 41130 ANIMA REGISTRATION 195,000 10,000 41140 CABLE TV FRANCHISE 300,000 300,000 41200 PENMITS 3,0000 300,000 41200 VILING PERMITS 30,000 30,000 41200 DITHER SCISTS 2,410,000 2,412,000 2120 OFFICERS COSTS		-		
40140 INTEREST & PENALTY 300,000 300,000 40151 PMTS IN LIEU OF TAKES - 763 773 40152 PMTS IN LIEU OF TAKES - 915,327 915,327 40250 LITIGATION TAX - GENERAL 390,000 390,000 40250 LITIGATION TAX - SECAL P 80,000 300,000 4020 LITIGATION TAX - SECAL P 80,000 40,000 40320 BMTK EXISE TAX 2,000,000 40,000 40320 BMTK EXISE TAX 400,000 40,00,000 40330 WHOLESALE BEER TAX 400,000 40,00,000 40330 WHOLESALE BEER TAX 400,000 40,0000 40330 WHOLESALE BEER TAX 400,000 10,000 40330 WHOLESALE BEER TAX 400,000 10,000 4130 ANIMAL REGISTRATION 195,000 15,000 1130 ANIMAL REGISTRATION 195,000 15,000 1140 CABLE TY FRANCHISE 300,000 300,000 1140 CABLE TY FRANCHISE 300,000 300,000 1130 ANIMAL VACCINATION 195,000 14,000 1140 CABLE TY FRANCHISE 300,000 300,000 1140 CABLE PERMITS <td></td> <td></td> <td></td> <td></td>				
40161 PMTS IN LIEU OF TAXES - 763 763 40162 PMTS IN LIEU OF TAXES - 1,640,000 1,640,000 01638 PMTS IN LIEU OF TAXES - 915,327 915,327 40220 HOTEL/MOTEL TAX 2,500,000 2,500,000 00260 LITGATION TAX - SERIAL 390,000 80,000 00260 LITGATION TAX - SERIAL 390,000 2,000,000 40220 BUSINESS TAX 2,000,000 2,000,000 40320 WIDESALE BEER TAX 450,000 400,000 40330 WHOLESALE BEER TAX 450,000 400,000 40330 WHOLESALE BEER TAX 400,000 400,000 40330 WHOLESALE BEER TAX 400,000 150,000 4120A ANIMAL REGISTRATION 195,000 150,000 4120 ANIMAL REGISTRATION 195,000 1,500,000	-			
40162 PMTS IN LIEU OF TAXES - U 1,640,000 1,640,000 40163 PMTS IN LIEU OF TAXES - 915,327 915,327 915,327 40220 HOTEL,MOTEL TAX 2,500,000 2,500,000 40250 LITIGATION TAX - GENERAL 390,000 390,000 40260 UTIGATION TAX - SPECIAL P 80,000 2,000,000 40270 BUSINESS TAX 450,000 400,000 40330 UNCLESALE BEER TAX 400,000 400,000 40330 UNCLESALE BEER TAX 400,000 400,000 40330 UNCLESALE BEER TAX 400,000 195,000 40330 UNCLESALE BEER TAX 400,000 195,000 41120 ANIMAL REGISTRATION 195,000 195,000 1130 ANIMAL REGISTRATION 195,000 10,000 41130 ANIMAL REGISTRATION 195,000 10,000 4130 ADIMAL VACCINATION 10,000 10,000 4130 ADIMAL VACCINATION 10,000 10,000 4140 CABLE TV FRANCHISE 300,000 30,000 4150 PULMBINO PERMITS 375,000 375,000 1540 PULMBINO PERMITS 375,000 14,000 4140 DU				•
40163 PMTS IN LIEU OF TAXES - 915,327 915,327 40220 UTIGATION TAX - GENERAL 390,000 390,000 40250 UTIGATION TAX - SPECIAL P 80,000 2000,000 40250 UTIGATION TAX - SPECIAL P 80,000 40,000 40220 BUSINESS TAX 2,000,000 40,0000 40320 BANK EXCISE TAX 400,000 40,0000 40320 BANK EXCISE TAX 400,000 40,0000 40330 WHOLESALE BEER TAX 400,000 40,0000 40330 INTERSTATE TELECOMMUNICA - - 7 Total Local Taxes 92,205,090 - 92,205,090 1120 ANIMAL VACCINATION 10,000 10,000 300,000 41120 ANIMAL VACCINATION 10,000 1,0000 300,000 41130 ANIMAL VACCINATION 10,000 1,0000 300,000 41140 CABLE TV FRANCHISE 30,000 30,000 30,000 41520 BUILDING PERMITS 35,000 1,500,000 41,000 4140 CABLE TV FRANCHISE 2,410,000 2,410,000 2,410,000 42120 OFFICERS COSTS 2,0000 2,0000	•			
40220 HOTEL/MOTEL TAX 2,500,000 2,500,000 40250 LITIGATION TAX - GENERAL 390,000 390,000 40250 LITIGATION TAX - SPECIAL P 80,000 40,000 40270 BUSINESS TAX 2,000,000 2,000,000 40320 BANK EXCISE TAX 450,000 450,000 40330 WHOLESALE BEER TAX 400,000 400,000 40350 INTERSTATE TELECOMMUNICA - - 7 total Local Taxes 92,205,090 - 92,205,090 1120 ANIMAL REGISTRATION 195,000 195,000 10,000 1130 ANIMAL VACCINATION 10,000 10,000 10,000 1140 CABLE TV FRANCHISE 300,000 300,000 300,000 11540 PULMBING PERMITS 3,5000 300,000 300,000 1540 PULMBING PERMITS 3,0000 300,000 14,600 1540 PULMBING PERMITS 3,0000 300,000 2110 FINES 2,410,000 Fines, Forfeitures & Penalties 2,410,000 14,600 14,600 2110 FINES 14,000 1,600 2,600,00 21210 CURTROOM SECURTY	•••••••••••••••••••••••••••••••••••••••			
40250 LITIGATION TAX - GENERAL 390,000 390,000 40260 LITIGATION TAX - SPECIAL P 80,000 2,000,000 40270 BUINESS TAX 2,000,000 400,000 40320 BANK EXCISE TAX 450,000 400,000 40330 WHOLESALE BEER TAX 400,000 195,000 41120 ANIMAL REGISTRATION 195,000 10,000 41130 ANIMAL VACCINATION 10,000 10,000 41140 CABLE TV FRANCHISE 300,000 30,000 11500 OTHER FEMITS 375,000 375,000 11500 OTHER PERMITS 375,000 21200 CPHCERS COSTS 20,000 21200 CPHCERS COSTS 20,000 20,000 21200 CPHCERS COSTS 20,000 9,000 21210 DURT		•		
40260 LITIGATION TAX-SPECIAL P 80,000 80,000 40270 BUSINESS TAX 2,000,000 2,000,000 40320 BANK EXCISE TAX 450,000 450,000 40330 WHOLESALE BEER TAX 400,000 400,000 40330 WHOLESALE BEER TAX 400,000 10,000 41120 ANIMAL REGISTRATION 195,000 15,000,000 41130 ANIMAL REGISTRATION 10,000 1,000 1520 BUILDING PERMITS 30,000 30,000 1520 BUILDING PERMITS 30,000 30,000 1520 BUILDING PERMITS 30,000 42,40,000 1520 BUILDING PERMITS 30,000 42,40,000 1520 DUILDING PERMITS 30,000 42,40,000 1410 PUILEER PERMITS 2,4	• • • • • •			
40270 BUSINESS TAX 2,000,000 2,000,000 40320 BANK EXCISE TAX 450,000 450,000 40330 WHOLESALE BEER TAX 400,000 400,000 40350 INTERSTATE TELECOMMUNICA - - 7 total Local Taxes 92,205,090 - 92,205,090 1120 ANIMAL REGISTRATION 195,000 195,000 100,000 1130 ANIMAL VACCINATION 10,000 10,000 10,000 1140 CABLE TV FRANCHISE 300,000 300,000 300,000 1150 ONIMAL VACCINATION 10,000 1,500,000 1,500,000 1140 CABLE TV FRANCHISE 300,000 300,000 300,000 1150 ONIMAL VACCINATION 10,000 1,600 1,600 1150 OTHER PERMITS 375,000 375,000 2,410,000 1150 OTHER PERMITS 375,000 20,000 20,000 2120 OFFICERS COSTS 2,000,00 20,000 20,000 21210 OFFICERS COSTS 2,000 2,000 2,000 21210 OFFICERS COSTS 2,500 2,500 2,500 21212 CIRCU		•		•
40320 BANK EXCISE TAX 450,000 450,000 40330 WHOLESALE BEER TAX 400,000 400,000 40350 INTERSTATE TELECOMMUNICA - - 70tal Local Taxes 92,205,090 - 92,206,090 1120 ANIMAL REGISTRATION 195,000 195,000 195,000 1130 ANIMAL VACCINATION 10,000 10,000 30,000 1140 CABLE TV FRANCHISE 300,000 30,000 30,000 11500 OTHER PERMITS 375,000 - 2,410,000 1590 OTHER PERMITS 375,000 - 2,410,000 1210 FINES 14,000 - 2,410,000 12110 FINES 14,000 14,000 14,000 12110 FINES 14,000 14,000 14,000 12110 FINES 1,600 1,600 1,600 12110 FINES 1,600 1,600 1,600 12110 FINES 1,600 1,800 2,230,000 12120 DIFFICERS COSTS 2,250,00 2250,00 2210,000 121210 CURTROOM SECURITY - CIR 7,500 <t< td=""><td></td><td>•</td><td></td><td></td></t<>		•		
40330 WHOLESALE BEER TAX 400,000 400,000 40350 INTERSTATE TELECOMMUNICA - - Total Local Taxes 92,206,090 - 92,206,090 Licenses & Permits - - - 41120 ANIMAL REGISTRATION 195,000 10,000 10,000 41120 ANIMAL REGISTRATION 195,000 300,000 300,000 41120 ANIMAL REGISTRATION 10,000 1,500,000 1,500,000 41520 BUILDING PERMITS 30,000 300,000 300,000 41540 PULMBING PERMITS 30,000 375,000 2,440,000 41540 PULMBING PERMITS 375,000 375,000 2,400,000 Fines, Forfeitures & Permits 2,440,000 4,4000 4,4000 42110 FINES 14,000 14,000 14,000 42110 FINES 14,000 14,000 14,000 42120 OUNT FREES 1,600 1,600 42120 OUNT FREES 1,600 1,800 42190 DATA ENTRY FEES CIRCUIT 9,000 42300 4210 DUNG COURT FREES 10,000 <				
40350 INTERSTATE TELECOMMUNICA 92,205,090 92,206,090 Icenses & Permits 92,200,000 195,000 41120 ANIMAL REGISTRATION 195,000 195,000 41130 ANIMAL VACCINATION 10,000 10,000 41140 CABLETV FRANCHISE 300,000 300,000 41520 BUILDING PERMITS 3,5000 30,000 41540 PLUMBING PERMITS 375,000 375,000 41590 OTHER PERMITS 375,000 - 41590 OTHER PERMITS 375,000 - 42110 FINES 1,4000 - 2,410,000 42110 FINES 1,4000 14,000 14,000 42120 OFFICERS COSTS 20,000 20,000 20,000 42141 DRUG COURT FEES 1,600 1,600 1,600 42190 DATA ENTRY FEES -CIRCUIT 9,000 9,000 42190 135,000 135,000 42191 COURT ROOM SECURITY - CIR 7,500 7,500 7,500 250 42190 DATA ENTRY FEES - CIRCUIT 9,000 20,000 20,000 220,000 42310 CIRCUIT COURT VICTIMS AS		•		
Total Local Taxes 92,206,090 - 92,206,090 Licenses & Permits 41120 ANIMAL REGISTRATION 195,000 195,000 41130 ANIMAL VACCINATION 10,000 10,000 41140 CABLE TV FRANCHISE 300,000 300,000 41520 BUILDING PERMITS 1,500,000 1,500,000 41540 PULMBING PERMITS 30,000 300,000 41500 BUILDING PERMITS 30,000 300,000 41500 BUILDING PERMITS 375,000 2,410,000 Fines, Forfeitures & Pernits 2,410,000 2,410,000 Fines, Forfeitures & Penolties 42110 FINES 14,000 14,000 42120 DEFICERS COSTS 20,000 20,000 20,000 42142 VETERANS TREATMENT COURT 1,800 1,800 1,800 42120 CIRCUNT COURT VICTINS AS 3,525 3,525 3,525 42310 FINES 135,000 135,000 135,000 42310 FINES 135,000 135,000 135,000 42310 FINES 135,000 20,000 20,000 42310 FINES 135,000 1		400,000		400,000
Licenses & Permits 41120 ANIMAL REGISTRATION 195,000 195,000 41130 ANIMAL VACCINATION 10,000 10,000 41140 CABLE TV FRANCHISE 300,000 300,000 41540 BUILDING PERMITS 1,500,000 1,500,000 41540 PULMBING PERMITS 30,000 30,000 41540 PULMBING PERMITS 375,000 375,000 7total Licenses & Permits 2,410,000 - 42110 FINES 14,000 14,000 42120 OFFICERS COSTS 20,000 20,000 42120 OFFICERS COSTS 20,000 20,000 42140 FINES 1,600 1,600 42140 COURT FEES 1,600 1,800 42190 DATA ENTRY FEES-CIRCUIT 9,000 42000 42191 COURTROOM SECURITY - CIR 7,500 7,500 42110 FINES - LITTERING 255 3,525 42310 FINES 135,000 135,000 42310 FINES - LITTERING 250 225,000 42310 FINES - LITTERING 250 20,000 42310 FINES - LITTERING 20,000 <				-
41120 ANIMAL REGISTRATION 195,000 195,000 41130 ANIMAL VACCINATION 10,000 10,000 41140 CABLE TV FRANCHISE 300,000 1,500,000 41520 BUILDING PERMITS 1,500,000 30,000 41540 PULMBING PERMITS 30,000 30,000 41540 PULMBING PERMITS 375,000 375,000 7 total Licenses & Permits 2,410,000 - 7 total Licenses & Permits 14,000 14,000 7 total Licenses & Permits 2,410,000 - 7 total Licenses & Permits 1,600 1,600 7 total Licenses & Permits 1,600 1,600 7 total Licenses & Clarcuit 9,000 <td>Total Local Taxes</td> <td>92,206,090</td> <td>-</td> <td>92,208,090</td>	Total Local Taxes	92,206,090	-	92,208,090
41130 ANIMAL VACCINATION 10,000 10,000 41140 CABLE TV FRANCHISE 300,000 300,000 41540 PLUMBING PERMITS 1,500,000 30,000 41540 PLUMBING PERMITS 30,000 30,000 41590 OTHER PERMITS 375,000 - 7000 - 2,410,000 - 7100 14,000 - 2,410,000 7100 2,710,000 - 2,410,000 7100 7,500 375,000 20,000 7100 2,000 20,000 20,000 7100 14,000 14,000 14,000 7100 20,000 20,000 20,000 7110 FINES 1,600 1,800 7110 QURTROS TREATMENT COURT 1,800 1,800 7110 QURTROS SCISTS 3,525 3,525 7110 QURTROS TREATMENT COURT 15,000 135,000 71100 135,000 20,000 20,000 71100 135,000 20,000 20,000 <tr< td=""><td>Licenses & Permits</td><td></td><td></td><td></td></tr<>	Licenses & Permits			
41140 CABLE TV FRANCHISE 300,000 300,000 41520 BUILDING PERMITS 1,500,000 1,500,000 41590 OTHER PERMITS 30,000 30,000 41590 OTHER PERMITS 375,000 375,000 <i>Total Licenses & Permits</i> 2,410,000 - 2,410,000 <i>Fines, Forfeitures & Permits</i> 2,410,000 - 2,410,000 <i>Fines, Forfeitures & Permits</i> 2,000 20,000 20,000 42110 FINES 14,000 1,600 1,600 42120 OFFICERS COSTS 20,000 20,000 20,000 42141 DRUG COURT FEES 1,600 1,600 1,800 42190 DATA ENTRY FEES - CIRCUIT 9,000 9,000 7,500 42191 OURTROOM SECURITY - CIR 7,500 7,500 7,500 42131 FINES - LITTERING 250 225,000 225,000 42300 OFFICERS COSTS 225,000 225,000 225,000 42340 OFFICERS COSTS 225,000 20,000 20,000 42340 OFFICERS COSTS 20,000 20,000 20,000 20,000	41120 ANIMAL REGISTRATION	195,000		195,000
41520 BUILDING PERMITS 1,500,000 1,500,000 41540 PLUMBING PERMITS 30,000 30,000 701 BUILDING PERMITS 375,000 375,000 701 Licenses & Permits 2,410,000 - 701 Licenses & Permits 2,410,000 - 701 Licenses & Permits 2,410,000 - 701 Licenses & Permits 2,000 20,000 701 Licenses & Permits 20,000 20,000 701 Licenses & Permits 20,000 20,000 701 Licenses & Permits 20,000 20,000 701 Licenses & Permits 1,600 1,600 7100 COURT FEES 1,600 1,600 7100 COURT FEES 1,600 1,800 7110 COURT ROOM SECURITY - CIR 7,500 7,500 7110 COURT VICTIMS AS 3,525 3,525 72310 FINES 135,000 135,000 72311 FINES - LITTERING 250 225,000 72320 OFFICERS COSTS 225,000 220,000 72320 GAME & FISH FINES 500 500 72320 JALL FEES GENERAL	41130 ANIMAL VACCINATION	10,000		10,000
41540 PLUMBING PERMITS 30,000 30,000 41590 OTHER PERMITS 375,000 375,000 Total Licenses & Permits 2,410,000 - 2,410,000 Fines, Forfeitures & Penalties 42110 FINES 14,000 14,000 42120 OFFICERS COSTS 20,000 20,000 42140 FUNES 1,600 1,600 42142 VETERANS TREATMENT COURT 1,800 1,800 42190 DATA ENTRY FEES - CIRCUIT 9,000 9,000 42192 CIRCUIT COURT VICTIMS AS 3,525 3,525 42310 FINES 135,000 135,000 42310 FINES 135,000 250 250 42320 OFFICERS COSTS 225,000 225,000 225,000 42330 GAME & FISH FINES 500 500 42300 24340 250,000 20,000 42341 DRUG COURT FEES 20,000 20,000 20,000 20,000 20,000 42320 OFFICERS COSTS 225,000 250 250 250 250 250 250 250 250 250 250,000	41140 CABLE TV FRANCHISE	300,000		300,000
41590 OTHER PERMITS 375,000 375,000 Total Licenses & Permits 2,410,000 - 2,410,000 Fines, Forfeitures & Penalties 42110 FINES 14,000 14,000 42110 FINES 14,000 14,000 14,000 42141 DRUG COURT FEES 1,600 1,600 42142 VETERANS TREATMENT COURT 1,800 1,800 42190 DATA ENTRY FEES -CIRCUIT 9,000 4,000 42191 COURTROOM SECURITY - CIR 7,500 7,500 42310 FINES 135,000 135,000 42310 FINES 135,000 135,000 42310 FINES 135,000 250 42320 OFFICERS COSTS 225,000 225,000 42330 GAME & FISH FINES 500 500 42341 DRUG COURT FEES 20,000 20,000 42342 VETERANS TREATMENT COURT 15,000 15,000 42342 VETERANS TREATMENT COURT 15,000 20,000 42342 UTERES GENERAL SESSIO 20,000 20,000 42342 OFFICERS COSTS 15,000 15,000 42392 GEN SESSIONS VICTI	41520 BUILDING PERMITS	1,500,000		1,500,000
Total Licenses & Permits 2,410,000 - 2,410,000 Fines, Forfeitures & Penolties 42110 FINES 14,000 14,000 42120 OFFICERS COSTS 20,000 20,000 42141 DRUG COURT FEES 1,600 1,600 42142 VETERANS TREATMENT COURT 1,800 1,800 42190 DATA ENTRY FEES - CIRCUIT 9,000 9,000 42191 COURTROOM SECURITY - CIR 7,500 7,500 42320 INES 135,000 135,000 42310 FINES 135,000 135,000 42311 FINES - LITTERING 250 250 42320 OFFICERS COSTS 225,000 225,000 42330 GAME & FISH FINES 500 500 42330 GAME & FISH FINES 500 15,000 42340 DUT REATMENT COURT 1,000 12,000 42380 DUI TREATMENT FINES 20,000 20,000 42390 DATA ENTRY FEE-GENERAL S 63,000 63,000 42390 DATA ENTRY FEE-GENERAL S 63,000 63,000 42390 DATA ENTRY FEE-GENERAL S 5,000 1,700 42420 OFFICERS COSTS <td>41540 PLUMBING PERMITS</td> <td>30,000</td> <td></td> <td>30,000</td>	41540 PLUMBING PERMITS	30,000		30,000
Fines, Forfeitures & Penalties 42110 FINES 14,000 14,000 42120 OFFICERS COSTS 20,000 20,000 42141 DRUG COURT FEES 1,600 1,600 42142 VETERANS TREATMENT COURT 1,800 1,800 42190 DATA ENTRY FEES -CIRCUIT 9,000 9,000 42192 CIRCUIT COURT VICTIMS AS 3,525 3,525 42310 FINES 135,000 135,000 42310 FINES 135,000 250 42310 FINES 250 250 42310 FINES 2500 2500 42300 OFFICERS COSTS 225,000 225,000 42330 GAME & FISH FINES 500 500 42341 DRUG COURT FEES 20,000 20,000 42340 DRUG COURT FEES 20,000 20,000 42340 DRUG COURT FEES 20,000 20,000 42380 DUI TREATMENT FINES 20,000 20,000 42390 DATA ENTRY FEE-GENERAL S 63,000 63,000 42420 OFFICERS COSTS 15,000 15,000 42420 OFFICERS COSTS 15,000 15,000 <td>41590 OTHER PERMITS</td> <td>375,000</td> <td></td> <td>375,000</td>	41590 OTHER PERMITS	375,000		375,000
42110 FINES 14,000 14,000 42120 OFFICERS COSTS 20,000 20,000 42141 DRUG COURT FEES 1,600 1,600 42142 VETERANS TREATMENT COURT 1,800 1,800 42190 DATA ENTRY FEES - CIRCUIT 9,000 9,000 42191 COURTROOM SECURITY - CIR 7,500 7,500 42192 CIRCUIT COURT VICTIMS AS 3,525 3,525 42310 FINES 135,000 135,000 42311 FINES - LITTERING 250 250 42320 OFFICERS COSTS 225,000 225,000 42330 GAME & FISH FINES 500 500 42341 DRUG COURT FEES 20,000 20,000 42342 VETERANS TREATMENT COURT 15,000 12,000 42342 VETERANS TREATMENT COURT 15,000 20,000 42342 OFFICERS COSTS 20,000 20,000 42342 OFFICERS COSTS 1,000 42400 42420 OFFICERS COSTS 1,000 1,000 <	Total Licenses & Permits	2,410,000	-	2,410,000
42120 OFFICERS COSTS 20,000 20,000 42141 DRUG COURT FEES 1,600 1,600 42142 VETERANS TREATMENT COURT 1,800 1,800 42190 DATA ENTRY FEES - CIRCUIT 9,000 9,000 42191 COURT ROOM SECURITY - CIR 7,500 7,500 42192 CIRCUIT COURT VICTIMS AS 3,525 3,525 42310 FINES 135,000 135,000 42311 FINES - LITTERING 250 250 42320 OFFICERS COSTS 225,000 225,000 42330 GAME & FISH FINES 500 500 42342 VETERANS TREATMENT COURT 15,000 15,000 42342 VETERANS TREATMENT COURT 15,000 20,000 42342 VETERANS TREATMENT COURT 15,000 20,000 42350 JAIL FEES GENERAL SESSIO 20,000 20,000 42380 DUI TREATMENT FINES 20,000 20,000 42390 DATA ENTRY FEE-GENERAL S 63,000 60,000 42420 OFFICERS COSTS 15,000 15,000 42420 OFFICERS COSTS 15,000 15,000 42420 OFFICERS COSTS 15,000	Fines, Forfeitures & Penalties			
42141 DRUG COURT FEES 1,600 1,600 42142 VETERANS TREATMENT COURT 1,800 1,800 42190 DATA ENTRY FEES - CIRCUIT 9,000 9,000 42191 COURTROOM SECURITY - CIR 7,500 7,500 42192 CIRCUIT COURT VICTIMS AS 3,525 3,525 42310 FINES 135,000 135,000 42311 FINES - LITTERING 250 250 42320 OFFICERS COSTS 225,000 225,000 42330 GAME & FISH FINES 500 500 42340 UR COURT FEES 20,000 20,000 42341 DRUG COURT FEES 20,000 20,000 42342 VETERANS TREATMENT COURT 15,000 15,000 42380 DUI TREATMENT FINES 20,000 20,000 42390 DATA ENTRY FEE-GENERAL S 63,000 63,000 42390 DATA ENTRY FEE-GENERAL S 63,000 60,000 42420 OFFICERS COSTS 15,000 15,000 42420 OFFICERS COSTS 15,000 15,000 42420 OFFICERS COSTS 15,000 25,000 42420 OFFICERS COSTS 35,000 35,000 42420 OFFICERS COSTS 35,000 35,000 <td>42110 FINES</td> <td>14,000</td> <td></td> <td>14,000</td>	42110 FINES	14,000		14,000
42142 VETERANS TREATMENT COURT 1,800 1,800 42190 DATA ENTRY FEES - CIRCUIT 9,000 9,000 42191 COURTROOM SECURITY - CIR 7,500 7,500 42192 CIRCUIT COURT VICTIMS AS 3,525 3,525 42310 FINES 135,000 135,000 42311 FINES - LITTERING 250 250 42320 OFFICERS COSTS 225,000 225,000 42330 GAME & FISH FINES 500 500 42341 DRUG COURT FEES 20,000 20,000 42350 JAIL FEES GENERAL SESSIO 200,000 20,000 42380 DUI TREATMENT COURT 15,000 15,000 42390 DATA ENTRY FEE-GENERAL S 63,000 60,000 42390 DATA ENTRY FEE-GENERAL S 63,000 60,000 42420 OFFICERS COSTS 1,700 1,700 42420 OFFICERS COSTS 15,000 20,000 42420 OFFICERS COSTS 15,000 10,020 42420 OFFICERS COSTS 15,000 1,000 42420 OFFICERS COSTS 15,000 10,250 42420 OFFICERS COSTS 15,000 10,020 42420 OFFICERS COSTS 1,000 1,000	42120 OFFICERS COSTS	20,000		20,000
42190 DATA ENTRY FEES - CIRCUIT 9,000 9,000 42191 COURTROOM SECURITY - CIR 7,500 7,500 42192 CIRCUIT COURT VICTIMS AS 3,525 3,525 42310 FINES 135,000 135,000 42311 FINES - LITTERING 250 250 42320 OFFICERS COSTS 225,000 225,000 42330 GAME & FISH FINES 500 500 42341 DRUG COURT FEES 20,000 20,000 42342 VETERANS TREATMENT COURT 15,000 15,000 42350 JAIL FEES GENERAL SESSIO 200,000 20,000 42380 DUI TREATMENT FINES 20,000 20,000 42390 DATA ENTRY FEE-GENERAL S 63,000 60,000 42390 DATA ENTRY FEE-GENERAL S 1,700 1,700 42420 OFFICERS COSTS 15,000 15,000 42420 OFFICERS COSTS 15,000 10,020 42420 OFFICERS COSTS 10,250 10,250	42141 DRUG COURT FEES	1,600		1,600
42191 COURTROOM SECURITY - CIR 7,500 7,500 42192 CIRCUIT COURT VICTIMS AS 3,525 3,525 42310 FINES 135,000 135,000 42311 FINES - LITTERING 250 250 42320 OFFICERS COSTS 225,000 225,000 42330 GAME & FISH FINES 500 500 42341 DRUG COURT FEES 20,000 20,000 42350 JAIL FEES GENERAL SESSIO 200,000 200,000 42380 DUI TREATMENT COURT 15,000 15,000 42390 DATA ENTRY FEE-GENERAL S 63,000 63,000 42392 GEN SESSIONS VICTIM ASSE 60,000 60,000 42420 OFFICERS COSTS 15,000 15,000 42420 OFFICERS COSTS 35,000 35,000 42430 DATA ENTRY FEE-JUVENILE 10,250 10,250 42530 DATA ENTRY FEE -CHANCERY 5,000 5,000	42142 VETERANS TREATMENT COURT	1,800		1,800
42192 CIRCUIT COURT VICTIMS AS 3,525 3,525 42310 FINES 135,000 135,000 42311 FINES - LITTERING 250 250 42320 OFFICERS COSTS 225,000 225,000 42330 GAME & FISH FINES 500 500 42341 DRUG COURT FEES 20,000 20,000 42342 VETERANS TREATMENT COURT 15,000 15,000 42350 JAIL FEES GENERAL SESSIO 200,000 200,000 42380 DUI TREATMENT FINES 20,000 20,000 42390 DATA ENTRY FEE-GENERAL S 63,000 63,000 42392 GEN SESSIONS VICTIM ASSE 60,000 60,000 42420 OFFICERS COSTS 15,000 15,000 42420 OFFICERS COSTS 15,000 15,000 42420 OFFICERS COSTS 15,000 10,250 42420 OFFICERS COSTS 35,000 35,000 42420 OFFICERS COSTS 35,000 35,000 42520 OFFICERS COSTS 35,000 35,000 42530 DATA ENTRY FEE-JUVENILE 10,250 10,250 42530 DATA ENTRY FEE -CHANCERY 5,000 5,000 42610 FINES 1,000 1,000	42190 DATA ENTRY FEES - CIRCUIT	9,000		9,000
42310 FINES 135,000 135,000 42311 FINES - LITTERING 250 250 42320 OFFICERS COSTS 225,000 225,000 42330 GAME & FISH FINES 500 500 42341 DRUG COURT FEES 20,000 20,000 42350 JAIL FEES GENERAL SESSIO 200,000 200,000 42350 JAIL FEES GENERAL SESSIO 200,000 200,000 42380 DUI TREATMENT FINES 20,000 200,000 42390 DATA ENTRY FEE-GENERAL S 63,000 63,000 42392 GEN SESSIONS VICTIM ASSE 60,000 60,000 42420 OFFICERS COSTS 15,000 1,700 42420 OFFICERS COSTS 15,000 15,000 42420 OFFICERS COSTS 15,000 10,020 42420 OFFICERS COSTS 15,000 10,020 42430 DATA ENTRY FEE-JUVENILE 10,250 10,250 42530 DATA ENTRY FEE-JUVENILE 10,250 10,250 42530 DATA ENTRY FEE -CHANCERY 5,000 5,000 42530 DATA ENTRY FEE -CHANCERY 5,000 30,000 42610 FINES 1,000 1,000 </td <td>42191 COURTROOM SECURITY - CIR</td> <td>7,500</td> <td></td> <td>7,500</td>	42191 COURTROOM SECURITY - CIR	7,500		7,500
42311 FINES - LITTERING 250 250 42320 OFFICERS COSTS 225,000 225,000 42330 GAME & FISH FINES 500 500 42341 DRUG COURT FEES 20,000 20,000 42342 VETERANS TREATMENT COURT 15,000 15,000 42350 JAIL FEES GENERAL SESSIO 200,000 200,000 42380 DUI TREATMENT FINES 20,000 20,000 42390 DATA ENTRY FEE-GENERAL S 63,000 63,000 42392 GEN SESSIONS VICTIM ASSE 60,000 60,000 42420 OFFICERS COSTS 15,000 15,000 42420 OFFICERS COSTS 15,000 10,250 42420 OFFICERS COSTS 35,000 35,000 42430 DATA ENTRY FEE-JUVENILE 10,250 10,250 42530 DATA ENTRY FEE-JUVENILE 10,250 10,250 42530 DATA ENTRY FEE -CHANCERY 5,000 5,000 42610 FINES 1,000 1,000	42192 CIRCUIT COURT VICTIMS AS	3,525		3,525
42320 OFFICERS COSTS 225,000 225,000 42330 GAME & FISH FINES 500 500 42341 DRUG COURT FEES 20,000 20,000 42342 VETERANS TREATMENT COURT 15,000 15,000 42350 JAIL FEES GENERAL SESSIO 200,000 200,000 42380 DUI TREATMENT FINES 20,000 200,000 42390 DATA ENTRY FEE-GENERAL S 63,000 63,000 42392 GEN SESSIONS VICTIM ASSE 60,000 60,000 42420 OFFICERS COSTS 15,000 17,000 42420 OFFICERS COSTS 15,000 15,000 42420 OFFICERS COSTS 15,000 15,000 42420 OFFICERS COSTS 15,000 15,000 42420 OFFICERS COSTS 15,000 10,250 42420 OFFICERS COSTS 35,000 35,000 42420 OFFICERS COSTS 35,000 35,000 42420 OFFICERS COSTS 10,250 10,250 42420 OFFICERS COSTS 35,000 35,000 42520 OFFICERS COSTS 35,000 35,000 42530 DATA ENTRY FEE -UVENILE 10,250 10,020 42530 DATA ENTRY FEE S 30,000 30,000 <	42310 FINE5	135,000		135,000
42330 GAME & FISH FINES 500 500 42341 DRUG COURT FEES 20,000 20,000 42342 VETERANS TREATMENT COURT 15,000 15,000 42350 JAIL FEES GENERAL SESSIO 200,000 200,000 42380 DUI TREATMENT FINES 20,000 200,000 42390 DATA ENTRY FEE-GENERAL S 63,000 63,000 42392 GEN SESSIONS VICTIM ASSE 60,000 60,000 42420 OFFICERS COSTS 15,000 1,700 42420 OFFICERS COSTS 15,000 25,000 42420 OFFICERS COSTS 15,000 25,000 42420 OFFICERS COSTS 35,000 35,000 42420 OFFICERS COSTS 10,250 10,250 42420 OFFICERS COSTS 35,000 35,000 42430 DATA ENTRY FEE-JUVENILE 10,250 10,250 42520 OFFICERS COSTS 35,000 35,000 42530 DATA ENTRY FEE -CHANCERY 5,000 5,000 42530 DATA ENTRY FEE -CHANCERY 5,000 30,000 42610 FINES 1,000 1,000 42610 FINES 42610 FINES 30,000	42311 FINES - LITTERING	250		250
42341 DRUG COURT FEES 20,000 20,000 42342 VETERANS TREATMENT COURT 15,000 15,000 42350 JAIL FEES GENERAL SESSIO 200,000 200,000 42380 DUI TREATMENT FINES 20,000 20,000 42390 DATA ENTRY FEE-GENERAL S 63,000 63,000 42392 GEN SESSIONS VICTIM ASSE 60,000 60,000 42420 OFFICERS COSTS 15,000 1,700 42420 OFFICERS COSTS 15,000 15,000 42420 OFFICERS COSTS 15,000 15,000 42420 OFFICERS COSTS 15,000 15,000 42490 DATA ENTRY FEE-JUVENILE 10,250 10,250 42520 OFFICERS COSTS 35,000 35,000 42530 DATA ENTRY FEE -CHANCERY 5,000 5,000 42530 DATA ENTRY FEE -CHANCERY 5,000 5,000 42610 FINES 1,000 1,000 42610 FINES 30,000 30,000 42610	42320 OFFICERS COSTS	225,000		225,000
42342 VETERANS TREATMENT COURT 15,000 42350 JAIL FEES GENERAL SESSIO 200,000 42380 DUI TREATMENT FINES 20,000 42390 DATA ENTRY FEE-GENERAL S 63,000 42392 GEN SESSIONS VICTIM ASSE 60,000 42420 OFFICERS COSTS 15,000 42420 OFFICERS COSTS 15,000 42420 OFFICERS COSTS 15,000 42490 DATA ENTRY FEE-JUVENILE 10,250 42490 DATA ENTRY FEE-JUVENILE 10,250 42530 DATA ENTRY FEE-JUVENILE 10,250 42530 DATA ENTRY FEE-SUVENILE 10,250 42530 DATA ENTRY FEE -CHANCERY 5,000 42610 FINES 1,000 42610 FINES 1,000 42610 FINES 30,000 42610 FINES 30,000 42610 FINES 1,000 42610 FINES 1,000 42610 FINES 30,000 4290 OTHER FINES/FORFEITS/PEN 18,300	42330 GAME & FISH FINES	500		500
42350 JAIL FEES GENERAL SESSIO 200,000 200,000 42380 DUI TREATMENT FINES 20,000 20,000 42390 DATA ENTRY FEE-GENERAL S 63,000 63,000 42392 GEN SESSIONS VICTIM ASSE 60,000 60,000 42420 OFFICERS COSTS 1,700 1,700 42420 OFFICERS COSTS 15,000 15,000 42420 OFFICERS COSTS 15,000 25,000 42490 DATA ENTRY FEE-JUVENILE 10,250 10,250 42520 OFFICERS COSTS 35,000 35,000 42530 DATA ENTRY FEE-JUVENILE 10,250 10,250 42530 DATA ENTRY FEE-CHANCERY 5,000 5,000 42610 FINES 1,000 1,000 42610 FINES 1,000 30,000 42610 FINES 30,000 30,000 42610 PROCEEDS-CONFISCATED PROPERTY 3,000 3,000 42990 OTHER FINES/FORFEITS/PEN 18,300 18,300	42341 DRUG COURT FEES	20,000		20,000
42380 DUI TREATMENT FINES 20,000 20,000 42390 DATA ENTRY FEE-GENERAL S 63,000 63,000 42392 GEN SESSIONS VICTIM ASSE 60,000 60,000 42410 FINES 1,700 1,700 42420 OFFICERS COSTS 15,000 15,000 42420 OFFICERS COSTS 15,000 15,000 42450 JAIL FEES 25,000 25,000 42490 DATA ENTRY FEE-JUVENILE 10,250 10,250 42520 OFFICERS COSTS 35,000 35,000 42530 DATA ENTRY FEE-JUVENILE 10,250 10,250 42530 DATA ENTRY FEE -CHANCERY 5,000 5,000 42610 FINES 1,000 1,000 42610 FINES 1,000 30,000 42611 DRUG COURT FEES 30,000 30,000 42910 PROCEEDS-CONFISCATED PROPERTY 3,000 3,000 42990 OTHER FINES/FORFEITS/PEN 18,300 18,300	42342 VETERANS TREATMENT COURT	15,000		15,000
42390 DATA ENTRY FEE-GENERAL S 63,000 63,000 42392 GEN SESSIONS VICTIM ASSE 60,000 60,000 42410 FINES 1,700 1,700 42420 OFFICERS COSTS 15,000 15,000 42450 JAIL FEES 25,000 25,000 42490 DATA ENTRY FEE-JUVENILE 10,250 10,250 42520 OFFICERS COSTS 35,000 35,000 42530 DATA ENTRY FEE-JUVENILE 10,250 10,250 42530 DATA ENTRY FEE-CHANCERY 5,000 5,000 42610 FINES 1,000 1,000 42611 DRUG COURT FEES 30,000 30,000 42910 PROCEEDS-CONFISCATED PROPERTY 3,000 3,000 42990 OTHER FINES/FORFEITS/PEN 18,300 18,300	42350 JAIL FEES GENERAL SESSIO	200,000		200,000
42392 GEN SESSIONS VICTIM ASSE 60,000 60,000 42410 FINES 1,700 1,700 42420 OFFICERS COSTS 15,000 15,000 42450 JAIL FEES 25,000 25,000 42490 DATA ENTRY FEE-JUVENILE 10,250 10,250 42520 OFFICERS COSTS 35,000 35,000 42530 DATA ENTRY FEE-CHANCERY 5,000 5,000 42610 FINES 1,000 1,000 42641 DRUG COURT FEES 30,000 30,000 42910 PROCEEDS-CONFISCATED PROPERTY 3,000 3,000 42990 OTHER FINES/FORFEITS/PEN 18,300 18,300	42380 DUI TREATMENT FINES	20,000		20,000
42410 FINES 1,700 1,700 42420 OFFICERS COSTS 15,000 15,000 42450 JAIL FEES 25,000 25,000 42490 DATA ENTRY FEE-JUVENILE 10,250 10,250 42520 OFFICERS COSTS 35,000 35,000 42530 DATA ENTRY FEE-CHANCERY 5,000 5,000 42610 FINES 1,000 1,000 42611 DRUG COURT FEES 30,000 30,000 42910 PROCEEDS-CONFISCATED PROPERTY 3,000 3,000 42990 OTHER FINES/FORFEITS/PEN 18,300 18,300	42390 DATA ENTRY FEE-GENERAL S	63,000		63,000
42420 OFFICERS COSTS 15,000 15,000 42450 JAIL FEES 25,000 25,000 42490 DATA ENTRY FEE-JUVENILE 10,250 10,250 42520 OFFICERS COSTS 35,000 35,000 42530 DATA ENTRY FEE-CHANCERY 5,000 5,000 42610 FINES 1,000 1,000 42641 DRUG COURT FEES 30,000 30,000 42990 OTHER FINES/FORFEITS/PEN 18,300 18,300	42392 GEN SESSIONS VICTIM ASSE	60,000		60,000
42450 JAIL FEES 25,000 25,000 42490 DATA ENTRY FEE-JUVENILE 10,250 10,250 42520 OFFICERS COSTS 35,000 35,000 42530 DATA ENTRY FEE-CHANCERY 5,000 5,000 42610 FINES 1,000 1,000 42641 DRUG COURT FEES 30,000 30,000 42990 OTHER FINES/FORFEITS/PEN 18,300 18,300	42410 FINES	1,700		1,700
42490 DATA ENTRY FEE-JUVENILE 10,250 10,250 42520 OFFICERS COSTS 35,000 35,000 42530 DATA ENTRY FEE -CHANCERY 5,000 5,000 42610 FINES 1,000 1,000 42641 DRUG COURT FEES 30,000 30,000 42910 PROCEEDS-CONFISCATED PROPERTY 3,000 3,000 42990 OTHER FINES/FORFEITS/PEN 18,300 18,300	42420 OFFICERS COSTS	15,000		15,000
42520 OFFICERS COSTS 35,000 35,000 42530 DATA ENTRY FEE -CHANCERY 5,000 5,000 42610 FINES 1,000 1,000 42641 DRUG COURT FEES 30,000 30,000 42910 PROCEEDS-CONFISCATED PROPERTY 3,000 3,000 42990 OTHER FINES/FORFEITS/PEN 18,300 18,300	42450 JAIL FEES	25,000		25,000
42530 DATA ENTRY FEE -CHANCERY 5,000 5,000 42610 FINES 1,000 1,000 42641 DRUG COURT FEES 30,000 30,000 42910 PROCEEDS-CONFISCATED PROPERTY 3,000 3,000 42990 OTHER FINES/FORFEITS/PEN 18,300 18,300	42490 DATA ENTRY FEE-JUVENILE	10,250		10,250
42610 FINES 1,000 1,000 42641 DRUG COURT FEES 30,000 30,000 42910 PROCEEDS-CONFISCATED PROPERTY 3,000 3,000 42990 OTHER FINES/FORFEITS/PEN 18,300 18,300	42520 OFFICERS COSTS	35,000		35,000
42641 DRUG COURT FEES 30,000 30,000 42910 PROCEEDS-CONFISCATED PROPERTY 3,000 3,000 42990 OTHER FINES/FORFEITS/PEN 18,300 18,300		5,000		5,000
42910 PROCEEDS-CONFISCATED PROPERTY 3,000 3,000 42990 OTHER FINES/FORFEITS/PEN 18,300 18,300	42610 FINES	1,000		1,000
42990 OTHER FINES/FORFEITS/PEN 18,300 18,300	42641 DRUG COURT FEES	30,000		30,000
	42910 PROCEEDS-CONFISCATED PROPERTY			3,000
Total Fines. Forfeitures & Penalties 940.425 - 940.425	42990 OTHER FINES/FORFEITS/PEN			18,300
	Total Fines, Forfeitures & Penaltles	940,425		940,425

.

Charges for Current Services

.

	-			
43120 PATIENT CHARGES	6,900,000		6,900,000	
43140 ZONING STUDIES	4,500		4,500	
43190 OTHER GENERAL SERVICE CH	55,000		55,000	
43340 RECREATION FEES	17,000		17,000	. •
43350 COPY FEES	10,200		10,200	
43365 ARCHIVE & RECORD MANAGEM	475,500		475,500	
43366 GREENBELT LATE APPLICATI			· · · -	
43370 TELEPHONE COMMISSIONS	436,000		436,000	
43380 VENDING MACHINE COLLECTI	68,000	•	68,000	
43383 TITLING & REGISTRATION	180,000		180,000	
43392 DATA PROCESSING FEES -RE	80,000		80,000	
43393 PROBATION FEES	27,000		27,000	
43394 DATA PROCESSING FEES - S	30,000		30,000	анан сайтан с
43395 SEXUAL OFFENDER FEE - SH	18,000		18,000	
43395 DATA PROCESSING FEE-COUN	30,000		30,000	
43990 OTHER CHARGES FOR SERVIC	4,200		4,200	
Total Charges for Current Services	8,335,400		8,335,400	· · ·
Totos charges for carrent services				• • • •
Other Local Revenues			•	
44110 INTEREST EARNED	3,000,000		3,000,000	
44120 LEASE/RENTALS	325,320		325,320	
44140 SALE OF MAPS	3,000	-	3,000	
44145 SALE OF RECYCLED MATERIA	-		-	
44170 MISCELLANEOUS REFUNDS	313,000		313,000	
44530 SALE OF EQUIPMENT	5,000		5,000	
101-54110-00000-54-44530	-	22,851	22,851	Sale of Equipment
44990 OTHER LOCAL REVENUES	459,355		459,355	-
Total Other Local Revenues	4,105,675	22,851	4,128,526	
Fees Received from County Officials		1	2 100 000	•
45510 COUNTY CLERK	2,100,000		2,100,000	
45520 CIRCUIT COURT CLERK	700,000		700,000	
45540 GENERAL SESSIONS COURT C	1,700,000		1,700,000	
45550 CLERK & MASTER	425,000		425,000	
45560 JUVENILE COURT CLERK	200,000		200,000	
45580 REGISTER	1,300,000		1,300,000	
45590 SHERIFF	70,000		70,000	
45610 TRUSTEE	5,000,000		5,000,000	-
Total Fees Received from County Officials	11,495,000		11,495,000	-
State of Tennessee				
46110 JUVENILE SERVICES PROGRA	580,011		580,011	
46190 OTHER GENERAL GOVERNMENT GRANT			-	
46210 LAW ENFORCEMENT TRAINING	65,400		65,400	
46290 OTHER PUBLIC SAFETY GRANT		•	_	•
46390 OTHER HEALTH & WELFARE G	330,100		330,100	
46430 LITTER PROGRAM	91,300		91,300	
46490 OTHER PUBLIC SAFETY GRANTS	-			
46810 FLOOD CONTROL	3,500		3,500	
46830 BEER TAX	20,000		20,000	
46835 VEHICLE CERTIFICATE OF T	27,000		27,000	
46840 ALCOHOLIC BEVERAGE TAX	400,000		400,000	
	2,200,000		2,200,000	
46851 STATE REVENUE SHARING -	290,000		2,200,000	: .
46852 REVENUE SHARING-TELECOM				1
46880 BOARD OF JURORS	- 15,000		15,000	
46890 PRISONER TRANSPORTATION	400,000		400,000	
46915 CONTRACTED PRISONER BOAR	15,164		15,164	
46960 REGISTRAR'S SALARY SUPPL	4,202,302		4,202,302	
46980 OTHER STATE GRANTS	4,202,502	20,000		Voting Machine Gran
* ADA 24200 00000 CA 40000 00004		20,000		-
101-51500-00000-51-46980-G2301	-		U Q(11) # 1	
46990 OTHER STATE REVENUES	990,000	20.000	990,000	-
	990,000 9,629,777	20,000	990,000 9,649,777	-
46990 OTHER STATE REVENUES		20,000		-
46990 OTHER STATE REVENUES Total State of Tennessee Federal Revenues		20,000		-
46990 OTHER STATE REVENUES Total State of Tennessee	9,629,777	20,000	9,649,777	-

47700 ASSET FORFEITURE FUNDS	292,000		292,000	
47990 OTHER DIRECT FEDERAL REV	393,067		393,067	_
Total Federal Revenues	1,219,727	•	1,179,727	-
Other Governments & Citizen Groups				
48110 PRISONER BOARD	-		-	
48130 CONTRIBUTIONS	350,784		350,784	•
48140 CONTRACTED SERVICES	264,000	•	264,000	
48610 DONATIONS	4,110		4,110	
101-54110-00000-54-48610	•	1,000	1,000	Youth Academy Donation
101-55130-00000-55-48610	-	5,000	5,000	HANKOOK Donation
Total Other Governments & Citizen Groups	618,894	6,000	624,894	-
Non-Revenue Source				
101-54110-00000-54-49700	-	39,488	39,488	Insurance Recovery
101-51760-00000-51-49800	150,534	185,000	335,5 3 4	GIS Reserves
Total Non-Revenue Source	150,534	224,488	375,022	-
TOTAL GENERAL FUND REVENUES	131,111,522	273,339	131,384,861	-

· ·

.

、 *'*

.

.

•

.

•

•

	· · · - ···-		ntgomery Co	ounty Gove	rnment	
				edule 1		
-	· .		General F	und Budge	et	
		2023-2024 Budget 1 as of 12/04/2023	Proposed Increase (Decreose)	2023-2024 Amended Budget		
	51100 COUNTY COMMISSION 51210 BOARD OF EQUALIZATION	431,072 11,128	- -	431,072 11,128	•	
	51220 BEER BOARD 101-51220-00000-51-51910	- 2,500	1,500	- 4.000	Board & Committee Members Fees	
	101-51220-00000-51-52010	155	93	•	Social Security	
	101-51220-00000-51-52120	. 37	22		Employer Medicare	
	101-51220-00000-51-53320	3,000	(1,615)	•	Legal Notice/Record/Court Cost	
	51240 OTHER BOARDS & COMMITTEE 51300 COUNTY MAYOR	6,890 796,518	-	_ 6,890 796,518		
	51310 HUMAN RESOURCES	1,597,552	-	1,597,552		
	51400 COUNTY ATTORNEY	250,000		250,000	•.	۰.
	51500 ELECTION COMMISSION	977,677		977,677	· · · · · · · · · · · · · · · · · · ·	
	101-51500-00000-51-57310-G2301 51600 REGISTER OF DEEDS	- 856,128	20,000	<i>20,000</i> 856,128	Voting Machines	
	51720 PLANNING	545,333	-	545,333		
	51730 BUILDING	707,179		707,179		
	51750 CODES COMPLIANCE	1,647,872	- ·	1,647,872		
	51760 GEOGRAPHICAL INFO SYSTEM	-	407 000			
	101-51760-00000-51-53090 51800 COUNTY BUILDINGS	345,828 596,388	185,000	<i>530,828</i> 596,388	Contracts-Governmen t Agency (Eagleview Flyover)-PAID W/RESERVES	•
	51810 FACILITIES	4,159,387	-	4,159,387	- -	
	51900 OTHER GENERAL ADMINISTRA	1,486,465	-	1,486,465		
•	51910 ARCHIVES	635,738	-	635,738		
	52100 ACCOUNTS & BUDGETS	1,036,989	-	1,036,989	· · · · ·	
	52200 PURCHASING 52300 PROPERTY ASSESSOR'S OFFICE	430,112 2,760,515	-	430,112 2,760,515		
	52400 COUNTY TRUSTEES OFFICE	1,019,383	-	1,019,383	• • • • • • • • • • • •	
	52500 COUNTY CLERK'S OFFICE	3,867,113	-	3,867,113		
	52600 INFORMATION SYSTEMS	5,586,250	-	5,586,250		
	52900 OTHER FINANCE	70,837	-	70,837	·.	
	53100 CIRCUIT COURT 53300 GENERAL SESSIONS COURT	5,135,827 760,221		5,135,827 760,221		
	53330 DRUG COURT	72,485	-	72,485	· · ·	
·	53400 CHANCERY COURT	933,476	-	933,476		
	53500 JUVÉNILE COURT	1,918,517	.=	1,918,517		
	53600 DISTRICT ATTORNEY GENERAL 53610 OFFICE OF PUBLIC DEFENDER	86,260 7,313		86,260 7,313	· · · ·	
;	53700 JUDICIAL COMMISSIONERS	409,102	-	409,102		
-,	53800 VETERANS' TREATMENT COURT	840,249	-	840,249		
	53900 OTHER ADMINISTRATION/ JU	557,617	-	557,617		
	53910 ADULT PROBATION SERVICES	1,577,856	-	1,577,856		
	54110 SHERIFF'S DEPARTMENT 101-54110-00000-54-51060	11,878,442 <i>5,939,532</i>	(41,661)	11,878,442 5,897,871		
	101-54110-00000-54-51080	3,333,332 6,000	300		Printing, Stationary, & Forms (Youth Academy Donation)	
	101-54110-00000-54-54310	241,077	700		Law Enforcement Supplies (Youth Academy Donation)	
	101-54110-00000-54-57180	1,297,263	104,000		Motor Vehicles; increase to State Contract	
	54120 SPECIAL PATROLS	5,768,621	-	5,768,621 216,000		
	54150 DRUG ENFORCEMENT 54160 SEXUAL OFFENDER REGISTRY	216,000 14,000	-	216,000		
	54210 JAIL	19,471,135		19,471,135		
	54220 WORKHOUSE	2,248,946		2,248,946		
	54230 COMMUNITY CORRECTIONS	841,602	-	841,602		
	54240 JUVENILE SERVICES	459,898 836,049	-	459,898 836,049		
	54310 FIRE PREVENTION & CONTRO 54410 EMERGENCY MANAGEMENT	731,280	-	731,280		
-	54490 OTHER EMERGENCY MANAGEMENT		-	169,576		
	54610 COUNTY CORONER / MED EXA	585,000	-	585,000		
	55110 HEALTH DEPARTMENT	351,469	-	351,469		
	55120 RABIES & ANIMAL CONTROL	2,085,017	-	2,085,017		
	55130 AMBULANCE SERVICE	18,054,129	-	18,054,129		•
	· · · · · · · · · · · · · · · · · · ·					
	· · ·					

-		•				
					·	
	101-55130-00000-55-54990	36,800	5,000	41,800	Other Supplies & Materials (HANKOOK Donation)	1
	55190 OTHER LOCAL HLTH SRVCS	3,581,500		3,581,500		
·	55390 APPROPRIATION TO STATE	156,123	-	156,123		· .
	55590 OTHER LOCAL WELFARE SERV	20,825	-	20,825		
	55900 OTHER PUBLIC HEALTH & WE	25,000	-	25,000		
	56500 LIBRARIES	2,750,429	· -	2,750,429		
	56700 PARKS & FAIR BOARDS	3,419,802		3,419,802		
	56900 OTHER SOCIAL, CULTURAL &	9,965	-	9,965	•	
	57100 AGRICULTURAL EXTENSION S	583,578	- ⁻	583,578		
	57300 FOREST SERVICE	- 2,000	-	2,000	,	
	57500 SOIL CONSERVATION	69,034	-	69,034		
	57800 STORM WATER MANAGEMENT	-		-		
	58110 TOURISM	1,825,000	-	1,825,000	· · ·	
•	58120 INDUSTRIAL DEVELOPMENT	2,193,505	-	2,193,505		•
	58220 AIRPORT	523,865	-, `	523,865	· •	• . •
	58300 VETERAN'S SERVICES	802,898	-	802,898	·	
	58400 OTHER CHARGES	3,718,840	-	3,718,840	· · ·	
	58500 CONTRIBUTION TO OTHER AG	2,731,500	-	2,731,500	· ·	
-	58600 EMPLOYEE BENEFITS	573,000	-	573,000		
	58900 MISC-CONT RESERVE	15,000	-	15,000	;	
	64000 LITTER & TRASH COLLECTIO	201,713	·-	201,713		
	99100 OPERATING TRANSFERS	654,440	<u> </u>	654,440		
	Total General Fund Expenditures	137,216,823	273,339	137,490,162		
					• ·	
	· · · · · · · · · · · · · · · · · · ·	•		•		
	•		•		· · ·	
•	· · · ·		•	•		· ., .
-		•		-		`.
	4					
		•			· ·	

 Bit DO DESIMITATION TENESTIES
 E54.400
 E54.400

 137,215,623
 127,339
 137,493.667

Montgomery County Government Schedule 1

Capital Project Fund Budget

	2023-2024 Budget as of 12/21/2023	Proposed Increase (Decrease)	2023-2024 Amended Budget	
00000 - TRANSFERS TO OTHER FUNDS	70,595,500		70,595,500	
171-00000-02024-00-48130		350,000	350,000	Contributions (Library)
31100 - GENERAL GOVERNMENT DEBT SERVICE	<u>.</u>	-	-	e de la composición d
1300 - EDUCATION DEBT SERVICE	-	-	-	
2110 - PRINCIPAL GENERAL GOVERNMENT	• •	-	• •	
2130 - PRINCIPAL - EDUCATION	· -	-	-	
2210 - INTEREST - GENERAL GOVERNMENT	-	-	-	
2230 - INTEREST-EDUCATION	1_	-	-	
2310 - OTHER DEBT SERVICE-COUNTY GOVT	-	-	-	
2330 - OTHER DEBT SERVICE-EDUCATION	-	• -	-	
1110 - GENERAL ADMINISTRATION PROJECT	500		500	
1120 - ADMINSTRATION OF JUSTICE PROJECTS	-	· •	-	
1130 - PUBLIC SAFETY PROJECTS	2,432,982	· ·	2,432,982	
1140 - PUBLIC HEALTH/WELFARE PROJECTS	-		-	
1150 - SOCIAL/CULTURAL/REC PROJECTS	-	-	-	•
1190 - OTHER GENERAL GOVT PROJECTS	-		-	
1200 - HIGHWAY & STREET CAPITAL PROJECTS			•	
1300 - EDUCATION CAPITAL PROJECTS	· -	-	-	
TOTAL CAPITAL PROJECT FUND EXPENDITURES	73,028,982	350,000	73,378,982	·

. •• . 350,000

Increase (Decrease) In Budgeted Fund Balance

Montgomery County Government Schedule 1 Capital Project Fund Budget

	. ·	2023-2024	Proposed	2023-2024					
		Budget	Increase	Amended					
		as of 12/19/2023	(Decrease)	Budget					
	· · ·							· .	
-	00000 - TRANSFERS TO OTHER FUNDS	300,000.	-	300,000					
	81100 - GENERAL GOVERNMENT DEBT SERVICE	-	-	• •					
	81300 - EDUCATION DEBT SERVICE	-	-	-					
	82110 - PRINCIPAL GENERAL GOVERNMENT	-	-	-	· ·				
	82130 - PRINCIPAL - EDUCATION	•	-	-		••			
	*82210 - INTEREST - GENERAL GOVERNMENT	-	-	-					
	82230 - INTEREST-EDUCATION	-	-	-	:				
	82310 - OTHER DEBT SERVICE-COUNTY GOVT	-	-		· · · · ·				
	82330 - OTHER DEBT SERVICE-EDUCATION	-	-	-					
	91110 - GENERAL ADMINISTRATION PROJECT	43,027,896	-	43,027,896	,				
	171-91110-02021-91-57070-TR336	10,050	(10,050)	-	Veterans Plaza Bullding Improvements			:	
•	171-91110-02021-91-57910-TR336	399	(399)	-	Veterans Plaza Roof				
	171-91110-02024-91-57070-TR400	1,460,000	(900,000)	560,000	Veterans Plaza General Projects (DHS Renovation)				
	171-91110-02023-91-57060-BP024	2,271,916	400,000	2,671,916	Other Construction (Library)			•	
	171-91110-00000-91-57060-TR024		362,416	362,416	Other Construction (Library)				
	171-91110-02024-91-57060-BP024	-	1,850,000	1,850,000	Other Construction (Library)				
	171-91110-02019-91-57060-BP024	-	9,500	9,500	Other Construction (Library)				
	91120 - ADMINISTRATION OF JUSTICE PROJECTS	: -		-		•		· ·	
	91130 - PUBLIC SAFETY PROJECTS	10,621,332		10,621,332	•				
	171-91130-02024-91-57070-BP267	616,585	(500,000)	116,585	Courts Center Annex .				. '
	91140 - PUBLIC HEALTH/WELFARE PROJECTS	16,741,228	. <u>1</u>	16,741,228					
	171-91140-00000-91-57060-TR092	<u> </u>	663,776	663,776	Other Construction (Animal Control)			•	
	91150 - SOCIAL/CULTURAL/REC PROJECTS	11,212,042		11,212,042			•		
•	171-91150-02019-91-57060-BP902	9,500	(9,500)	1	Building Construction (Rotory Park Nature Center)				
•	171-91150-02020-91-57910-TR912	65,743	. (65,743)	-	Other Construction (Weakley Park)				
	171-91150-02023-91-57050-BP902	496,374	(400,000)	96,374	Other Construction (Rotary Park Restrooms)				
	171-91150-02023-91-57070-TR906	54,761	(50,000)	4,761	Building Improvements) South Guthrle				
	91190 - OTHER GENERAL GOVT PROJECTS	1,462,862	-	1,462,862					
	171-91190-02024-91-53160-BP850	1,000,000	(1,000,000)		Contributions (Airport)				
	91200 - HIGHWAY & STREET CAPITAL PROJECTS	32,122,027		32,122,027					
	91300 - EDUCATION CAPITAL PROJECTS	75,711,900	-	75,711,900					
	TOTAL CAPITAL PROJECT FUND EXPENDITURES	197,184,615	350,000	197,534,615	_				
					-				

Increase (Decrease) in Budgeted Fund Balance

(350,000)

Motion to Adopt by Commissioner Leverett, seconded by Commissioner Shelton.

On Motion by Commissioner Prichard, seconded by Commissioner Beal, to Amend by

Appropriating \$205,000.00 in the accounts, as follows, to be used towards the construction of the new

Library facility:

171-00000-02024-00-48130	Contributions	(\$205,000.00)
171-91110-02024-91-57060-TR024	Other Construction (Library)	\$205,000.00

The foregoing Amendment was Adopted by the following roll call vote:

District	Commissioner	Vote	District	Commissioner	Vote	District	Commissioner	Vote
1	John Gannon	Y	8	Tangi Smith	Y	15	David Harper	Y
2	Jason Knight	Y	9	Jorge Padro	Y	16	Lisa Prichard	Y
3	Joe Smith	Y	10	Jeremiah Walker	Y	17	Chris Rasnic	Y
4	Rickey Ray	Y	11	Joe Creek	Y	18	Ryan Gallant	Y
5	Rashidah Leverett	Y	12	Carmelle Chandler	Y	19	Billy Frye	Y
б	Michael Lankford	Y	13	Walker Woodruff	Y	20	Autumn Simmons	Y
7	Nathan Burkholder	Y	14	Joshua Beal	Y	21	David Shelton	Y

Yeses - 21 Noes -0 Abstentions -0

ABSENT: None

The foregoing Resolution, as Amended, was Adopted by the following roll call vote:

District	Commissioner	Vote	District	Commissioner	Vote	District	Commissioner	Vote
1	John Gannon	Y	8	Tangi Smith	Y	15	David Harper	Y
2	Jason Knight	Y	9	Jorge Padro	Y	16	Lisa Prichard	Y
3	Joe Smith	Y	10	Jeremiah Walker	Ý	17	Chris Rasnic	Y
4	Rickey Ray	Y	11	Joe Creek	Y	18	Ryan Gallant	Y
5	Rashidah Leverett	Y	12	Carmelle Chandler	Y	19	Billy Frye	Y
6	Michael Lankford	Y	13	Walker Woodruff	Y	20	Autumn Simmons	Y
7	Nathan Burkholder	Y	14	Joshua Beal	Y	21	David Shelton	Y

Yeses - 21 Noes -0 Abstentions -0

ABSENT: None

A verbal Health Council report was given by Commissioner Jason Knight.

•



Phone 931-648-5718

350 Pageant Lane Suite 309 Clarksville, TN 37040 Fax 931-553-5121

Memorandum

TO: Wes Golden, County Mayor

FROM: Rod Streeter, Building Commission

DATE: December 29, 2023

SUBJ: December 2023 PERMIT REVENUE REPORT

The number of permits issued in December 2023 is as follows: Building Permits 52, Grading Permits 0, Mechanical Permits 43, and Plumbing Permits 40 for a total of 135 permits.

The total cost of construction was \$10,726,482.00. The revenue is as follows: Building Permits \$109,636.52, Grading Permits \$0.00, Plumbing Permits \$4,000.00, Mechanical Permits: \$10,820.00 Plans Review \$6,044.76, BZA \$500.00, Re-Inspections \$400.00, Pre-Inspection \$0.00, Safety Inspection \$0.00, and Miscellaneous Fines \$0.00 the total revenue received in December 2023 was \$131,401.28.

FISCAL YEAR 2023/2024 TOTALS TO DATE:

NUMBER OF SINGLE FAMILY PERMITS:	213
COST OF CONSTRUCTION:	\$547,775,325.00
NUMBER OF BUILDING PERMITS:	506
NUMBER OF PLUMBING PERMITS:	260
NUMBER OF MECHANICAL PERMITS:	357
NUMBER OF GRADING PERMITS:	. 9
BUILDING PERMITS REVENUE:	\$1,280,447.58
PLUMBING PERMIT REVENUE:	\$26,000.00
MECHANICAL PERMIT REVENUE:	\$100,452.00
GRADING PERMIT REVENUE:	\$18,940.00
RENEWAL FEES:	\$500.00
PLANS REVIEW FEES:	\$424,564.16
BZA FEES:	\$4,000.00
RE-INSPECTION FEES:	\$5,700.00
PRE-INSPECTION FEES:	\$0.00
SAFETY INSPECTION FEES:	\$100.00
MISCELLANEOUS FINES:	\$0.00
MISC REFUNDS	\$0.00
SWBA	\$0.00
TOTAL REVENUE:	\$1,860,203.74

RS/bf

cc: Wes Golden, County Mayor Jeff Taylor, Accounts and Budgets Teresa Cottrell, County Clerk



Phone 931-648-5718 Building and Codes Department

Fax 931-553-5121

350 Pageant Lane Suite 309 Clarksville, TN 37040

Memorandum

то:	Wes Golden, County Mayor
FROM:	Rod Streeter, Building Commissioner
DATE:	December 29, 2023
SUBJ:	December 2023 ADEQUATE FACILITIES TAX REPORT

The total number of receipts issued in December 2023 is as follows: City 140 and County 26 for a total of 166.

There were 77 receipts issued on single-family dwellings, 7 receipts issued on multi-family dwellings with a total of 29 units, 0 receipts issued on condominiums with a total of 0 units, 56 receipts issued on townhouses. There were 0 exemption receipt issued.

The total taxes received for December 2023 was \$111,000.00 The total refunds issued for December 2023 was \$0.00. Total Adequate Facilities Tax Revenue for December 2023 was \$111,000.00

FISCAL YEAR 2023/2024 TOTALS TO DATE:

TOTAL NUMBER OF Adequate Facilities Tax Receipts Issued:	City: 1352 County: 278 Total: 1630
TOTAL REFUNDS:	\$0.00
TOTAL TAXES RECEIVED:	\$863,500.00

NUMBER OF LOTS AND DWELLINGS ISSUED	<u>CITY</u>	COUNTY	TOTAL
NUMBER OF LOTS AND DWELLINGS ISSUED LOTS 5 ACRES OR MORE: SINGLE-FAMILY DWELLINGS: MULTI-FAMILY DWELLINGS (73 Receipts): CONDOMINIUMS: (2 Receipts) TOWNHOUSES:	1 409 837 0 103	39 211 20 2 0	40 620 857 2 103
EXEMPTIONS: (8 Receipts) REFUNDS ISSUED: (0 Receipt)	2 (0)	6 (0)	8 (0)

١

.

RS/bf

cc: Wes Golden, County Mayor Jeff Taylor, Accounts and Budgets Teresa Cottrell, County Clerk

.

		MONTGOMERY COUNTY TRUSTEE'S OFF	CE .						
		INVESTMENTS - NOVEMBER 2023 INTEREST R	EPORT						
				j					
FUND NAME	EUND,	BANKNAME	INVESTMENT	INTEREST	TOTAL INVESTED	APY%	Previous	Maturity	INVESTMENT INFORMATION
	ÇODE						Rate	Date	
OUNTY GENERAL FUND	101	F&M BANK/TAX RECEIPTS	3,727,130.56	6,796.32	3,733,926.98	Z,50			
OUNTY GENERAL FUND		PLANTERS BANK/TAX RECEIPTS	762,793.81	2,990.85	765,784.66	4.80			
OUNTY GENERAL FUND		CUMB. BK. & TRUST/TAX RECEIPTS	429,538.65	1,620,90	431,159.55	5.12			
DUNTY GENERAL FUND		PLANTERS BANK-OTHER CNTY GOVT CREDIT CARD ACCT.	1,020,542.82	4,599,04	1,025,141.86	4.86			
LARKSVILLE MO, CO. PUBLIC LIBRARY		PLANTERS BANK - LIBRARY	241,466.35	932,45	242,398,80	4,86			
DUNTY GENERAL FUND		REGIONS-OPERATING	44,360,627,39	162,274,67	44,522,902.06	5.26			
VCSS GENERAL FUND		PLANTERS BANK-CMCSS CREDIT CARD	423,412,63	1,646.61	425,059.24	4.86			Opened 2/2023
		LEGENDS BANK - TIPPING FEE ACCT	10,000,00 5,475,299,32	40.68	5,486,031.70	2.53			
-COUNTY LANDFILL	207	LEGENDS BANK Business Reserve Money Market	5,475,299,32	231.59	52,410.77	5.40	5.39		
DUNTY GENERAL FUND	1		929,564,53	4,122.05	933,686,58	5.25			· · ·
DUNTY GENERAL FUND		REGIONS BANK - WORKER'S COMP REGIONS BANK - DEBT SERVICE	239,444,75	1.061.79	240,505,54	5.25			
		REGIONS BANK - UNEMPLOYMENT TRUST	128,438,40	569,55	129,007.95	5.25			
OUNTY GENERAL FUND	<u>i – – – – – – – – – – – – – – – – – – –</u>				8,717.659.45	2,59			
OUNTY GENERAL FUND		BAIRD / HILLIARD LYONS	6,717,659.45				2,11		Reinvested 8/2022 - 2 year Treasury Notes
EBT SERVICE FUND	151	FRANKLIN SYNERGY	19,893.341.02	493_14	19,893,834.16	3.00		7/31/2024	Reinvested B/2022 - 2 year treasury Notes
OUNTY GENERAL FUND	101	REGIONS BANK - SHERIFF FEDERAL TREASURY	3,665.61	17.14	3,882.75	5.25			
OUNTY GENERAL FUND	101	REGIONS BANK - SHERIFF FEDERAL JUSTICE	271,193.24	1.202.58	272,395.82	5.25			<u> </u>
AXACCOUNT	ALL_	F & M BANK - TAX	10,721,149,55	3 019,17	10,724,168.72	0.50			
MERICAN RESCUE PLAN	127	REGIONS BANK - AMERICAN RESCUE PLAN	28,421,758.88	126,033,15	28,547,792.03	5.25			
OUNTY GENERAL FUND	101	MULTI-BANK SECURITIES	108,141,033,45	77,365.17	108,218,398.82	4.38	4.08	Laddered	Blended Rate
ERIES 2022A CONTSTRUCTION FUND	171	REGIONS BANK - 2022A CONSTRUCTION FUND	79,793,917.70	352,275,20	80,146,192.90	5.25			
APITAL PROJECTS	171	REGIONS BANK - MPEC PARKING GARAGE	14,735,790.92	65,344 24	14,601,135,16	5.25	-		
OUNTY GENERAL FUND/BI-COUNTY		F&MBANK-ICS	51,363,854.62	241,867,28	51,625,721.90	5.50			Opened 10/2022
	151	REGIONS BANK - 2023A CONSTRUCTION FUND	49,195,780,23	218,153,26	49,413,933.49	5,25			
		TOTALS		\$ 1,283,389.21	\$ 430,363,172.27				
	†								
			·						
		f	1 · · · · · · · · · · · · · · · · · · ·	Kimberly E	3, Wiggins, MBA Montgon	nery County	Trusiee 12/27	7/2023	
	1		i						
· ··	1	·							
_	1								<u></u>

-

.

		MONTGOMERY COUNTY TRUSTEE'S OFFI		_		,		1 1	
		INVESTMENTS - OCTOBER 2023 INTEREST RE	PORT						
			•						INVESTMENT INFORMATION
FUND NAME	FUND	BANK NAME	INVESTMENT	.INTEREST	TOTAL INVESTED	APY%	Previous	Maturity	
	CODE						<u>Rate</u>	Date	
OUNTY GENERAL FUND		F&M BANK/TAX RECEIPTS	3,336,945,54	6,156.63	3,343,102,17	2.50	4,87		
OUNTY GENERAL FUND		PLANTERS BANK/TAX RECEIPTS	758,331.07	3,060.74	759,391.81 341,252,65	4.60	2.18		
OUNTY GENERAL FUND		CUMB, BK. & TRUST/TAX RECEIPTS	339,969.88	1,282.77	967,710,77	4.85	4.97		
OUNTY GENERAL FUND		PLANTERS BANK-OTHER CNTY GOVT CREDIT CARD ACCT	963,019,40	4,691.29 966,98	235,511,52	4.85	-4.07		
LARKSVILLE MO. CO. PUBLIC LIBRARY		PLANTERS BANK - LIBRARY		185.651.08	44,360,627,39	5.25			
OUNTY GENERAL FUND		REGIONS-OPERATING	44,174,976,31 418,230,34	1,734,63	44,300,027,39	4,85			
MCSS GENERAL FUND		PLANTERS BANK-CMCSS CREDIT CARD	10,039,33	43,40	10.082.73	5.06			Opened 2/2023
COUNTY LANDFILL		LEGENDS BANK - TIPPING FEE ACCT LEGENDS BANK Business Reserve Money Market	4,798,055,54	2,048.77	4,800,104,31	0.50			
I-COUNTY LANDFILL		LEGENDS BANK Business Reserve Monay Market	51,941,40	237,78	52,179,18	5.39			
OUNTY GENERAL FUND		REGIONS BANK - WORKER'S COMP	925,666.12	3,898.41	929,564.53	5.25			
OUNTY GENERAL FUND		REGIONS BANK - E811	475,629,68	2,003.10	477,632.78	5.25			
-911 EBT SERVICE FUND		REGIONS BANK - DEBT SERVICE	238,440,57	1,004,18	239,444.75	5,25			
CUNTY GENERAL FUND		REGIONS BANK - UNEMPLOYMENT TRUST	127.899.75	538.65	128,438.40	5.25			
		BAIRD / HILLIARD LYONS	8,717,659,45	-	8,717,659,45	2.59	2.11		
OUNTY GENERAL FUND	+		19.851.366.12	509,18	19,851,875,30	3.00		7/31/2024	Reinvested 8/2022 - 2 year Treasury Notes
EBT SERVICE FUND	151	FRANKLIN SYNERGY			3,865,61	5.25			
OUNTY GENERAL FUND		REGIONS BANK - SHERIFF FEDERAL TREASURY	3,849,40	16.21		5.25			<u></u>
COUNTY GENERAL FUND	101	REGIONS BANK - SHERIFF FEDERAL JUSTICE	270,055.91	1,137,33	271,193.24				· · · · · · · · · · · · · · · · · · ·
AX ACCOUNT	ALL	F & M BANK - TAX	7,875,482.63	1,788.88	7,877,271.51	0,50			
MERICAN RESCUE PLAN	127	REGIONS BANK - AMERICAN RESCUE PLAN	28,302,563.60	119,195.28	28,421,758.6B	5.25			
OUNTY GENERAL FUND	101	MULTI-BANK SECURITIES	106,139,001,28	367,062.28	108,526,083,56	4.08		Laddered	Biended Rate
ERIES 2022A CONTSTRUCTION FUND	171	REGIONS BANK - 2022A CONSTRUCTION FUND	82,108,479.83	333,162.67	82,441,642.50	5.25			
APITAL PROJECTS	171	REGIONS BANK - MPEC PARKING GARAGE	14,673,991,90	61,799.02	14,735,790.92	5.25			
OUNTY GENERAL FUND/BI-COUNTY	101/207	F& M BANK-ICS	61,097,808,98	286,045.64	61,383,854.62	5.50	L		Opened 10/2022
EBT SERVICE FUND	151	REGIONS BANK - 2023A CONSTRUCTION FUND	53,989,462.77	206,317.46	54,195,780.23	5,25			
		TOTALS	\$ 441,881,411.42	\$ 1,610,372.56	\$ 443,491,783.98				
	1			-					<u>. </u>
					<u> </u>	L,	1		<u></u>
				Kimberly 8	3. Wiggins, MBA Montgom	nery County	Trustee 11/3	3/2023	↓
				<u> </u>		<u> </u>		<u> </u>	<u> </u>
		· · · · · · · · · · · · · · · · · · ·		1	1	1			

•

			CLAR	SVILLE-MONTGON	ERY COUNTY		-	·	T			
			SALES T	AX COLLECTIONS COM	PARISON REPORT							
	2007-2008	2008-2009	2009-2010	2010-2011	2011-2012	2012-2013	2013-2014	2014-2015	2016-2016	2016-2017		
ulv	\$ 3,851,625,57	\$ 3,807,908,75		\$ 3,973,449,15	\$ 4,368,524.95	5 4,959,328 58	\$ 4,610,593.54	\$ 4,852,678,91	\$ 5,168,417,10	5 5 109 667 39		
	\$ 4.048.062.63	\$ 3,969,101,90		\$ 4,485,348,58		\$ 4,770,982.11	\$ 4,742,043.02	\$ 5,021,678 21	\$ 5,207,421.78	\$ 5,488,585.29		
lugust	\$ 3,697,338,74	\$ 3,591,425,40				\$ 4,458,831,11	5 4,419,749 47	\$ 4,702,911,95	S 5,180.576 80	5 5,168,524.78		
	\$ 3,613,108.63	\$ 3,666,073,38				\$. 4,615,095.98	\$ 4,466,644.01		5 4,864,832,93	5 5,153,508.18	Sales Tax Holday 8/5-7/2011, 8/3-5/2012,	6/2-4/2013, 8/1-3/2014
lovember.	\$ 3,900,630,43	3 3,614,756.11				\$ 4,634,486,72	5 4,613,925,43		\$ 5,121,609,98	\$ 5,382,914.73		•
	\$ 3,476,063.69		-			\$ 4,330,938,36	5 4,538,509.17	\$ 4,800,598 95	\$ 4,805,275,16	\$ 5,035,853.77		
lecamber	\$ 3,762,928 31	\$ 3,911,901,46		\$ 3,976,924.86	\$ 4,935,179.84	\$ 4,575,580.98	\$ 4,681,693,42	\$ 5,011,973.14	\$ 5,151,710,36	\$ 5,319,404.23		· · ·
lanuary					\$ 6 261,020.97	8 8,624,805.48	\$.5,925,617.84	5 5,595,642,59	\$ 6,735,732.88	5 7.131.134.54	December (actual collection month) Typical Ye	erty High Sales Tax Collection Month
February	4,792,942.94	\$ 4,984,794.05		\$ 5,316,608,81	and the second s	\$ 3,885,858.93	5 4,043,956.23	\$ 4,367,324.15	S 4,503,712 B4	\$ 4,734,695.38		
farch	\$ 3,158,680.40	\$ 3,529,365.22	5 3,579,055,71	5 3.519.094.43	\$ 4,247,079.33		\$ 4,580,279.94	\$ 4,341,404.11	\$ 4,911,278,37	\$ 4,594,902,21		
ipril	\$. 3,351,393,11	\$ 3,739,282.75	S 3.601.787.78		\$ 4,803,176.85	\$ 4,265,888,78 \$ 4,751,487,50	\$ 4,933,619,42	\$ 5,157,153.72	\$ 5.522.250.3Z	S 5,755,448,68	· · · · · · · · · · · · · · · · · · ·	
Hay	\$ 3,814,407,26	•	5 4,305,544.93		\$ 5,310,119.72		S 4,722,890,55	\$ 4,942,895.62	\$ 5,182,876.37		Sales Tax Holiday April 25-27, 2008	· · · · · · · · · · · · · · · · · · ·
lune	\$ 3,543,826.22	\$ <u>3,833,299,78</u>	\$ 4,050,116 50	\$ 4,365.430.36	\$ 4,774,273,97	\$ 4,548,342.21			\$ 62,355,694,69	5 64,410,409 69		
rotal	\$ 45,231,008.12	s <u>46,171,114.72</u>		\$ 49,937,500,92	\$ 53,879,778,02		\$ 56,282,522.04		\$ 2,929,273.79	\$ 2,064,514.80		······································
ncrease/Decrease	(\$525,338.19)	\$940,106.60	5 1,977,053.49	\$ 1,769,332.71	\$ 8,942,277,10	(53,429,151,18)	\$ 831,895.20	\$_3,144,099.05	\$ 2,929,273.79	\$ 2,064,514.80	<u></u>	
KONTH	2017-2018	2018-2019	2019-2020	2020-2021	2021-2022	2022-2023	2023-2024	2024-2026	2026-2025	2026-2027		
huly.	\$ 5,593,532,25	5 6,102,326,70		S 7,463,613,69	5 8.433,496.17	5 9,802,378 64	5 9,779,447.70					
August	\$ 5,679,437,81	5 6273.117.82			\$ 8,363,509.31	\$ 9,797,993,70	\$ 9,850,798 62	I.				
September.	\$ 5,386,630,74	\$ 5,896,213,41			5 7,883,492,57	5 9,343,554,19	\$ 9,560,633.39					
October	\$ 5,308,674,32	\$ 6,354,157.14				\$ 8,855,683,04	\$ 8,851,824.79	· ·	· · ·			
November	\$ 5,730,063,05	\$ 6,164,829.97						1			· · · · · · · · · · · · · · · · · · ·	
December	\$ 5,408,782,14	S 6,530,750.49				\$ 9,381,236,53	· · · ·		i			
January	\$ 5,735,987,66	5 6.387,448.34				5 9,431,133,77		-				1
February	\$ 7,519,440,21	\$ 8,137,199.69	-			\$ 11,039,939.28		· · · .	F	· · · ·	December (actual collection month) Typical Y	early High Sales Tas Collection Month
March	\$ 4,943,127,78	5 5,552,358.10			S 7.918.282.14	14 17 17 1 1 1 1 1 1 1 1 1 1 1 1 1 1 1 1		ľ.				
	\$ 5,260,194.37				S 8,117,715.66	S 8,460,877.06						
		1.5. 5.605.083.09.1	IS 6 028 266 10									
April								t				
May	\$ 6,263,155,39	\$ 6,846,982.72	\$ 6,690,623.37	\$ 9,175,695.56		\$ 9,605,054,55						
May June	\$ 6,263,155,39 \$ 5,969,030.53	\$ 6,846,982.72 \$ 6,697,484.42	\$ 6,690,623.37 \$ 6,493,692,03	\$ 9,175,685.56 \$ 8,629,283.76	\$ 9,750,110.66 \$ 9,566,650.79	\$ 9,605,054,55 \$ 9,701,363,71	\$ 47,095,786.27	 5		<u> </u>		
May June Total	\$ 6,263,155,39 \$ 5,969,030.53 \$ 68,796,256,26	\$ 6,846,982.72 \$ 6,697,484.42 \$ 77,557,969.88	\$ 6,690,623.37 \$ 6,493,692,03 \$ 81,822,998,28	\$ 9,175,695.56 \$ 8,629,283.76 \$ 92,126,933.51	\$ 9,750,110,56 \$ 9,566,650,79 \$ 106,058,383,60	\$ 9,605,054,55 \$ 9,701,363,71 \$ 113,371,720,00	\$ 47,095,786.27	\$ <u></u>	5	s		
May June Total horease/(Decrease)	\$ 6,263,155,39 \$ 5,969,030,53 \$ 68,786,256,26 \$ 4,387,846,56	\$ 6,846,982.72 \$ 6,697,484.42 \$ 77,557,969.89 \$ 8,759,703.64	\$ 6,690,623,37 \$ 6,493,692,03 \$ 81,822,998,28 \$ 4,065,035,39	\$ 9,175,695.56 \$ 8,629,283.76 \$ 92,126,933.51	\$ 9,750,110.66 \$ 9,566,650.79	\$ 9,605,054,55 \$ 9,701,363,71 \$ 113,371,720,00		-		<u> </u>		
May June Total horease/(Decrease)	\$ 6,263,155,39 \$ 5,969,030,53 \$ 68,786,256,26 \$ 4,387,846,56	\$ 6,846,982.72 \$ 6,697,484.42 \$ 77,557,969.89 \$ 8,759,703.64	\$ 6,690,623,37 \$ 6,493,692,03 \$ 81,822,998,28 \$ 4,065,035,39	\$ 9,175,695.56 \$ 8,629,283.76 \$ 92,126,933.51	\$ 9,750,110,56 \$ 9,566,650,79 \$ 106,058,383,60	\$ 9,505,054,55 \$ 9,701,363,71 \$ 113,371,720,00 Events that mark Not		-	5 -	s		
May June Total horease/(Decrease) Kimberly B. Wiggins, N	\$ 6.263,155,39 \$ 5.969,030.53 \$ 66,786,256.26 \$ 4,287,346.56 fiontgamery County	\$ 6,846,982.72 \$ 6,697,484.42 \$ 77,557,969.88 \$ 8,759,703,64 Trustee, December	\$ 6,690,623,37 \$ 6,493,692,03 \$ 81,822,998,28 \$ 4,065,035,39	\$ 9,175,695.56 \$ 8,629,283.76 \$ 92,126,933.51	\$ 9,750,110,56 \$ 9,566,650,79 \$ 106,058,383,60	\$ 9,605,054,55 \$ 9,701,363,71 \$ 113,371,720,00	able Change in Clarks EVENT	ville/Monigomery Cou		\$	veira"	
May June Total Micrease(Decrease) Kimberly B, Wiggins, N Doc. 2007-The Worst Recess	\$ 6.263,155,39 \$ 5.969,030.53 \$ 60,786,256,26 \$ 4.287,846,56 Aontgomery County sion since the Great Depre	\$ 6,846,982.72 \$ 6,697,484.42 \$ 77,557,959.88 \$ 8,759,703.64 Trustee, December	\$ 6,690,623.37 \$ 6,493,692,03 \$ 91,622,996,28 \$ 4,065,035.39 r 13, 2023	\$ 9,175,685,56 \$ 8,629,283,76 \$ 92,126,933,61 \$ 10,503,938,23	\$ 9,750,110,56 \$ 9,566,650,79 \$ 106,058,383,60	\$ 9,605,054,55 \$ 9,701,363,71 \$ 113,371,720,00 Events that πark Not FISCAL YEAR	able Change in Clarks EVENT	ville/Monlgomery Cou	nty Salos Tax Revenue	S	wind"	
May June Total Increase/(Decrease) Kimberly, B., Wiggins, N Doc. 2007-The Worst Recess Jung, 2009-'Official' Ending o	\$ 6,263,155,39 \$ 5,969,030,53 \$ 68,796,256,26 \$ 4,287,846,56 # 4,287,846,56 # 4,000 recy County sion since the Great Depre- of the Worst Recession sin	\$ 6,846,982.72 \$ 6,697,484.42 \$ 77,557,969.88 \$ 8,759,703.64 Trustee, December ession began the Great Depression	\$ 6,650,623.37 \$ 6,493,692,03 \$ 61,622,996.28 \$ 4,065,035.39 r 13, 2023	\$ 9,175,685,56 \$ 8,629,283,76 \$ 92,126,933,61 \$ 10,503,938,23	\$ 9,750,110,56 \$ 9,566,650,79 \$ 106,058,383,60	\$ 9,603.054.55 \$ 9,701.363.71 \$ 113,371,720.00 Events Unal trark Nob FISCAL YEAR 2007-2008 2007-2008	able Change in Clarks EVENT Presidential Election Operation Enduring F	ville/Manigamery Cou Housing Crists/Bankir Freedom	nty Salos Tax Revenue g/Stock Markel/Interest R			
Hay Total Increase/(Decrease) Kimberly B, Wiggins, N Dec. 2007-The World Recess Jump, 2008-"Official" Ending of Control: 2010-This Lite Sil	\$ 6,283,155,39 \$ 5,969,030,53 \$ 60,749,256,25 \$ 4,287,846,56 Acontgomery County sion since the Great Depre- of the Worst Recession sin weet and Feeblet Recover	\$ 6,846,962.72 \$ 6,697,484,42 \$ 77,557,968,89 \$ 8,759,703,64 Trustee, December ession began nee the Great Depression pay https://www.us.a/s.telland	5 6,650,623.37 5 6,493,692,03 5 61,622,996.26 5 4,065,035.39 7 13, 2023 9 9,000 9,000 13, 2023 9,000 13, 2023 9,000 10,000 9,000 10,000 9,000 10,000 9,000 10,000 9,000 10,000 9,000 10,000 9,000 10,000 9,000 10,000 9,000 10,000 9,000 10,000 9,000 10,000 9,000 10,000 9,000 10,000 9,000 10,000 9,000 13,000 9,000 10,000 9,000 10,000 9,000 10,000 9,000 10,000 9,000 10,000 9,000 10,000 9,000 10,000 9,000 10,000	\$ 9,175,695,56 \$ 8,629,203,76 \$ 92,124,933,61 \$ 10,503,938,23 entOfficiets	\$ 9,750,110,56 \$ 9,566,650,79 \$ 106,054,353,80 \$ 12,931,450,29	\$ 9,603.054.55 \$ 9,701.363.71 \$ 113,371,720.00 Events Unit mark Not FISCAL YEAR 2007-2008 2007-2008 2007-2008	sble Change in Clarks EVENT Presidential Election Operation Enduring F anal Bailout of Fannie (ville/Monigomery Cou Housing Crists/Bankir Freedom & Freddle, Lehman Ch	nty Salos Tax Revenue g/Stock Market/Interest R g/Stock Market/Interest R g/Stock Market/Interest R			
nay fotal necease((Decrease) Kimberly B, Wiggins, N 200, 2007-The Worst Recess Jung, 2009-'Official' Ending o Detober, 2019-'This Is the Sile Detober, 2019-'This Is the Sile	\$ 6,283,155,39 \$ 5,969,030,53 \$ 66,796,256,26 5 4,387,846,56 Anontgomery County sion since the Great Depre of the Worst Recession sin owert and Faeblest Record 1 wst. Called the US Ferro	\$ 6,846,962.72 \$ 6,697,484.42 \$ 77,557,969.89 \$ 8,759,703,64 Trustee, December ession began nee the Great Depression row in the U.S.A.'s Hatan now 'the incredible SH tatan	S 6,550,623.37 S 6,493,652,03 S 61,622,996.28 S 4.065,035.39 r 13, 2023	9,175,685,56 8,629,283,76 92,126,233,61, 10,503,938,23 ent Officiels Economy appeting to have a	9.750.110.56 9.566.650.79 105.058.383.80 12.931.450.29	\$ 0,003.054.55 \$ 9,701.363.71 \$ 111,371,720.00 Events Utal mark Nob FISCAL YEAR 2007-2008 2007-208 2007-2008 2007	sble Change in Clarks EVENT Presidential Election Operation Enduring f anal Ballout of Fontie I balow the 4% annual	ville/Manigamery Cau Housing Crists/Banki Freedom & Freddle, Lehman Ch zood most expected ba	nty Salos Tax Revenue Ig/Stock Markel/Interest R L ap. 11, Merrifi bought by B ck In January.	o(A, AIG loaned \$85bill. E		
Hay June Total Intrease((Decrease) Kimberly B, Wiggins, N 200, 2002-The Worst Recess June, 2009-'Official' Ending o October, 2019. The Is the Sin Fire Quarter, 2019. The Is the Sin Fire Quarter, 2019.	S 6,283,155,39 S 5,969,230,53 S 60,796,256,26 S 4,287,246,55 Aontgomery County Sion since the Great Depre of the Worst Recession sin weet and Faceblett Recover I WSJ called the US Ecor earning have been (fore:	6.846.982.72 6.997.484.42 7.557.968.89 5. a.759.703.64 Trustee, December ession began net the Great Dupressian nary 'The U.S.A.'s Hitsen nary 'The Incredible Shr sing as well. Inflation 57	S 6,650,623.37 S 6,433,652,03 S 61,622,996,28 S 4,065,035.39 r 13, 2023	9.175.685.56 8.629.283.76 92.126.333.61 10.503.938.23 en/Officiels Economy appears to have to endrog Feb., 2011, was to	9.750.110.56 9.566.50.79 106.058.383.60 5 12.931.450.29	\$ 0,003.054.55 \$ 9,701.363.71 \$ 113,371,720.00 Events Utat mark Nob FISCAL YEAR 2007-2008 200	sble Change in Clarks EVENT Presidential Election Operation Enduring f anal Ballout of Fontie I balow the 4% annual	ville/Manigamery Cau Housing Crists/Banki Freedom & Freddle, Lehman Ch zood most expected ba	nty Salos Tax Revenue Ig/Stock Markel/Interest R L ap. 11, Merrifi bought by B ck In January.	o(A, AIG loaned \$85bill. E		
May June Total Microssel/(Decrease) Kimberly B, Wiggins, N 2000, 2007-The Worst Recess 2000, 2007-The Worst Recess 2000, 2009-Official Fonding of 2010 The South State First Quarter, 2011-4/48/12/1 it is no coincidence that bark No. 1. Chart State State State State State State State State State State State State	\$ 6,283,155,39 \$ 5,969,030,53 \$ 60,796,266,26 \$ 4,287,246,266,26 \$ 4,287,246,266 \$ 4,000,200,000,000,000,000,000,000,000,00	6.846.982.72 6.977.484.42 77.557.969.89 77.557.969.89 5	S 6,650,623.37 S 6,493,652,03 S 6,493,652,03 S 6,493,652,03 S 6,65,035.39 r 13, 2023 J 90 the Federal Governm Y,'-Sleve Forbes finking Rocovery'-The US itagfitation, in the 3 month to Ara by Stemperiod	9.175.695.56 8.629.293.76 92.126.933.61 92.126.933.61 10.503.938.23 ent Officials entro Officials entro of Feb. 2011, was to compare to have a entro feb. 2011, was to compare to have a	9.750.110.56 9.566.560.79 105.058.383.80 12.331.450.29 105.058.383.80 12.331.450.29 105.058.383.80 12.331.450.29 105.058.383.80 12.331.450.29	\$ 0,003.054.55 \$ 9,701.363.71 \$ 113,371,720.00 Events Utal mark Nob FISCAL, YEAR 2007-2008 2007-2008 202008 000 FMI Fed \$% in the 1st Qm, well of 5 6% and does not returg than the USA	bio Change in Clarks EVENT Presidential Election Operation Enduring 1 anal Ballout of Fannie below the 4% annuall come close to compe	ville/Mankgamery Cau Housing Crisis/Bankin Freedom & Freddle, Lehman Ch zod most expected ba mailing Investora with	nty Salos Tax Revenue g/Skick Markel/Interest R Lap. 11. Merrifi bought by B ck In January. Uteir current how interest r	o(A, AIG loaned \$85bill. E		
May June Total Intreass(Decresse) Kimberly B. Wiggins, N <u>Dec. 2007</u> -The Worst Recess Jung, 2009-Official' Ending o <u>October, 2019</u> -The Is the Sic <u>Firet Guarder, 2011-4/4813/1</u> It is no coincidence Tot Lank	\$ 6,283,155,39 \$ 5,969,030,53 \$ 60,786,266,26 \$ 4,287,346,56 Acontegomery County slon since the Great Dapre of the Worst Recession sin week and Feeblett Recov 11 WSJ called the US Econ contings have been retree "J/S11-Ammics Great Do Th/S11-Ammics Great Do Th/S11-Ammics Great Do	5 6,846,982,72 5 6,897,464,42 5 77,557,969,89 5 8,759,703,64 Trustee, December	S 6,650,623.37 S 6,493,652,03 S 61,622,996.28 S 4,065,035.39 r 13, 2023 n, por the Federal Governmy, "-Steve Forbes rinking Rocovery"-The US tagfation, in the 3 month to AA- by Standards By Stan	9.175.695.56 8.629.203.76 92.126.933.61 92.126.933.61 10.503.938.23 ent Officials Economy appears to have s anomg Feb. 2011, was to anomg feb. 2011, was anomg fe	9.750.110.55 9.566,550.79 105.058.383.80 S 12.931.459.29 Iose the second	\$ 0,003.054.55 \$ 9,701.363.71 \$ 113,371,720.00 Events Utal mark Nob FISCAL, YEAR 2007-2008 2007-2008 2020-2008 20	etie Change in Clarks EVENT Presidentiat Election Operation Enduring I and Bailout of Fennie below the 4% annuali come close to campo hange in economic po	ville/Manig amery Cau Housing Crists/Bankin Freedom & Freddie, Lehman Ch zod mosi expected be masing investore with inter in both the Uniters	nty Salos Tax Revenue Ing/Sidock Markel/Interest R Jap. 11, Merrifl bought by B ck In January. Uteir currect low interest r J States and Europe,	o(A, AIG loaned \$85bill. E		
May June Total Ingrease(Occrease) Kimberly B, Wiggins, N Occ. 2007-The Warst Rocess Jung, 2009-Official Ending o October, 2010-This last he Sto Find Quarter, 2011-4481314 It is no coincidence that bank WSJ-Carert Symbolic, Diger Jan, 2013-THE ISEW YORK T	\$ 6,283,155,39 \$ 5,969,030,53 \$ 60,784,256,26 \$ 4,287,846,56 Acontegomery County sion since the Great Depre of the Worst Recession sin ovept and Faceblest Recover 11 WSJ_called the US Econ countrys have been rates "#Sf11-America Grta Do TIVES Mathew Bishop Tif	6.846.982.72 6.977.484.42 77.557.958.89 6.977.494.42 77.557.958.89 6.9703.64 71.556.9, December, ession began ner the Great Dopresion ner the Great Dopresion namy 'The incredible Shr string as well. Inflation575 emergraned Jram AAAe to the latest green shoots of the Relatest green shoots of	S 6,650,623.37 S 6,493,692,03 S 61,622,994.26 S 4,065,035.39 T 13, 2023 I 14, 2023 I 15, 2023 I 13, 2023 I 13, 2023 I 13, 2023 I 13, 2023 I 14, 2024 I 15, 2023 I 15, 2023 I 13, 2023 I 13, 2023 I 13, 2023 I 13, 2023 I 14, 2024 I 14, 2024 I 13, 2024 I 13, 2025 I 14, 2024 I 14,	9.175.695.56 8.629.293.76 92.126.933.61 92.126.933.61 10.503.938.23 ent Officials entro Officials entro of Feb. 2011, was to compare to have a entro feb. 2011, was to compare to have a	9,750,110,65 9,566,650,79 106,058,323,80 12,931,459,29 12,931,459,29 12,931,459,29 10,000,000,000,000,000,000,000,000,0	\$ 0,003.054.55 \$ 9,701.363.71 \$ 113,371,720.00 Events that mark Nob FISCAL YEAR 2007-2008 2007-2008 20200 5200 B0. Fed. 5% in the 1st Qbr, well e of 5 6% and does not rating than the U.S.A. an Without a tradical C milarities, ebove all in th	etie Change in Clarks EVENT Presidential Election Operation Enduring f anal Bailout of Fannie below the 4% annual come close La campe bange in economic po e Immense human com	ville/Manig amery Cau Housing Crists/Bankin Freedom & Freddie, Lehman Ch zod mosi expected be masing investore with inter in both the Uniters	nty Salos Tax Revenue Ing/Sidock Markel/Interest R Jap. 11, Merrifl bought by B ck In January. Uteir currect low interest r J States and Europe,	o(A, AIG loaned \$85bill. E		
lay Total Total Ancease(Decrease) Kimberly B, Wiggins, N 200, 2002-The Worst Recess Imp, 2009-"Official" Ending of 2009-"Official" Ending of 2019-2019-"The Is the Sin 2019-2019-"The Ist the Sin 2019-2019-"The Ist	S 6283,155.39 S.599,030.53 S.599,030.53 S.60,786,256.26 S.4287,846.56 Aontgomery County Jon since the Great Dapre of the Worst Recession sin weet and Feeblest Recev I WSJ called the US Ecor contrigs have been revex MS11-Amorica Geta Do TVES Manhew Binbog Tar conductor LLC delays the	6.846.982.72 6.957.484.42 77.557.969.89 6.957.73.64 Trustee, December sesion began rote the Great Depression roty in the U.S.A.'s Matan nony 'The incredible Site rote and the U.S.A.'s Matan roty in the U.S.A.'s Matan roty in the U.S.A.'s Matan roty in the U.S.A.'s Matan the Site of green shoots of the Site of green shoots of the Bidest optioner is a start up of the Clarksville	S 6,650,623.37 S 6,433,652,03 S 61,622,996.28 S 4,065,035.39 r 13, 2023 Image: Source of the second	9.175.685.56 8.629.283.76 92.126.333.61 10.503.938.23 10.503.938.23 ent Officials ent Officials ending Feb., 2011, was to and one of the second	9.750.110.56 9.566.550.79 106.038.383.80 5 12.331.450.29 106.038.383.80 12.331.450.29 106.038.383.80 12.331.450.29 106.038.383.80 12.331.450.29 106.038 12.331.450.29 107.038 107	\$ 0,003.054.55 \$ 9,701.363.71 \$ 113,371,720.00 Events that mark Note FISCAL YEAR 2007-2008 20	etie Change in Clarks EVENT Presidential Election Operation Enduring f anal Bailout of Fannie below the 4% annual come close La campe bange in economic po e Immense human com	ville/Manig amery Cau Housing Crists/Bankin Freedom & Freddie, Lehman Ch zod mosi expected be masing investore with inter in both the Uniters	nty Salos Tax Revenue Ing/Sidock Markel/Interest R Jap. 11, Merrifl bought by B ck In January. Uteir currect low interest r J States and Europe,	o(A, AIG loaned \$85bill. E		
lay une Total necesse(Decrease) (Imberly B, Wiggins, N 200, 2007-The Worst Recess ung, 2009-YOMclar Ending of Xether 2010-The la the Sto (Intel Guenter, 2011-4/4813) It have calculated to the Sto 101-101-101-101-101-101-101-101-101-101	S 6283,155.39 S 5969,030.53 S 5969,030.53 S 5969,030.53 S 4387,846.56 Aontgomery County San since the Great Depres Ihe Worst Recession sin owest and Facebast Recover Wyork Recession sin owest and Facebast Recover Wyork Recession sin west and Facebast Recover Wyork Recession sin Work Recession sin Work Recession sin Work Recession sin Work Recession sin Wyork Recession sin Work Recession sin Wyork Recession Wyork Recession sin Wyork Recesside sin Wyork Recession sin Wyork Reces	6.846.982.72 6.857.484.42 77.557.969.89 6.957.73.64 Trustee, December ession began ner the Great Depression roy in the U.S.A.'s Haten namy "The incredible Site strong as well. Initiation?" wergurded from AAAs t the latest green shoots of the lidest opticome is a that up of the Clarksville ville with 1,800 direct i	S 6,650,623.37 S 6,433,652,03 S 6,432,652,03 S 6,432,652,03 S 6,655,035.39 r 13, 2023 J J J J J J J	9.175.685.56 8.629.283.76 92.126.333.61 10.503.938.23 10.503.938.23 ent Officials ent Officials ending Feb., 2011, was to and one of the second	9,750,110,56 9,566,560,79 105,058,383,80 5 12,931,459,29 105,058,383,80 5 12,931,459,29 105,058,383,80 105,058,384 105,058 105,058,384 105,058 105,058,384 105,058 105,058,384 105,058 105,058 105,058 105,058 105,058 105,058 105,058 105,058 105,058 105,058 105,058 105,058 105,058 105,058 105,058 105,058 105,058 105,058 105,058 105,058	\$ 9,003.054.55 9,701.363.71 113,371,720.00 Events Unal mark Nob FISCAL, YEAR 2007-2008 2007-2008 20207-2008 20207-2008 20207-2008 20207-2008 20207-2008 audocs not returg than the U.S.A ran "Without a tableat e of 56% and does not returg than the U.S.A ran "Without a tableat expension a tableat expension of the second seco	etie Change in Clarks EVENT Presidential Election Operation Enduring I nat Ballout of Fannie i below the 4% annual come clove to campe hange in economic po e immense human con ing a 1.4% GDP	ville/Manigamery Cou Housing Crists/Bankin Freedom & Freddle, Lehman Ch zod mosi expected be mailing investore with filly in both the Uniters til of needlessty Nich u	nty Salos Tax Revenue Ing/Sidock Markel/Interest R Jap. 11, Merrifl bought by B ck In January. Uteir currect low interest r States and Europe, nerreployment.*	c(A, A/G loaned \$85bill. E ate of .00%-,25%	Jy Fed. Reserva	

· .

.

•

.

•

CIALKSAILIE/ Montgomen	-	of Clarksville		ool Operations		ol Debt Service	Tota	l Monthly Sales Tax
FY 2007-2008 Totals	\$	11,068,305.39	\$	- 31,260,284.87	\$	2,902,417.86	\$	45,231,008.12
FY 2008-2009 Totals	\$	11,282,434.89	\$	31,923,859.91	\$	2,964,819.92	\$	46,171,114.72
FY 2009-2010 Totals	\$	11,762,260.45	\$	33,293,704.75	\$	3,092,203.01	\$	48,148,168.21
FY 2010-2011 Totals	\$	12,160,832.28		34,564,521.72	\$	3,212,146.92	\$	49,937,500.92
FY 2011-2012 Totals	\$	14,489,406.12		40,622,715.82	\$	3,767,656.08	\$	58,879,778.02
FY 2012-2013 Totals	\$	13,594,753.04	\$	38,301,020.55	\$	3,554,853.25	\$	55,450,626.84
FY 2013-2014 Totals	\$	13,814,065.84	\$	38,862,274.65	\$	3,606,181.55	\$	56,282,522.04
FY 2014-2015 Totals	\$	14,467,222.96		41,136,304.15	\$	3,823,093.99	\$	59,426,621.10
FY 2015-2016 Totals	\$	16,056,308.82	\$	46,365,733.92	\$	155,485.95	\$	62,577,528.69
FY 2016-2017 Totals	\$	16,672,053.55	\$	48,246,975.49	\$	166,878.05	\$	65,085,907.10
FY 2017-2018 Totals	\$	17,637,260.05	\$	52,034,593.37	\$	228,877.29	\$	69,900,7 30.71
FY 2018-2019 Totals	\$	19,073,787.26	\$	59,323,678.41	\$	408,095.19	\$	78,805,560.86
FY 2019-2020 Totals	\$	20,425,080.37	\$	62,183,181.72	\$	366,306.13	\$	82,974,568.22
FY 2020-2021 Totals	\$	23,436,271.61	\$	70,146,468.64	\$	366,580.31	\$	93,949,320.56
FY 2021-2022 Totals	\$	26,620,794.06	\$	80,567,738.67	\$	673,217.93	\$	107,861,750.66
FY 2022-2023 Totals	\$	27,826,067.56	\$	84,863,158.25	\$	712,368.17	\$	113,401,593.98
FY 2023-24 by Month	City	of Clarksville	Scl	hool Operations	Scho	ool Debt Service	Tota	I Monthly Sales Tax
July	\$	2,341,664.44	\$	7,153,989.83	\$	64,979.12	\$	9,560,633.39
August	\$	2,159,026.17	\$	6,626,779.63	\$	66,018.99	\$	8,851,824.79
September	\$	2,205,132.12	\$	6,789,290.83	\$	58,658.82	\$	9,053,081.77
October							\$	-
November							\$	-
December							\$	-
				1			\$	-
January								
January February							\$	-
-							\$ \$	-
February							\$ \$ \$	- -
February March							\$ \$ \$	- - -
February March April							\$ \$ \$	- - - -
February March April May	\$	6,705,822.73	\$	20,570,060.29	\$	189,656.93	\$ \$ \$	- - - - 27,465,539.95

.

Clarksville/Montgomery County Sales Tax Distribution Monthly Comparison Report

Montgomery County, Tennessee 1.25 r Office of Trustee Monthly Financial Report For the Month Ending 12/31/2023

0.00

174-53

Ending Beginning Credits ASSET Debits Balance Balance 2,000.00 30,126,391.39 30,126,391.39 2,000,00 CASH ON HAND 999-11120 4,266,903.98 179,281.00 3,727,130.56 719.054.42 F & M BANK-TAX PAYMENTS 999-11130-003 820,222.65 54,438.00 111.866.85 762,793.81 PLANTERS BANK-MMA(TAX ACCOUNT) 999-11130-006 484,605.55 53,446.00 108,512.90 429,538.65 CUMBERLAND BK - TAX ACCOUNT 999-11130-008 1,259,393.61 49.482.27 288,333.06 1,020,542,82 PLANTERS BANK-OTHER CNTY GOVT CC 999-11130-022 10.000.00 122,792.62 122,792.62 10,000,00 LEGENDS BANK - BI-COUNTY FEES 999-11130-025 246,171.22 596.63 5,301.50 241,466.35 PLANTERS BANK -209 999-11130-026 93.399,514,16 125,357,819,34 192.066.787.43 26,690,546.07 **REGIONS - OPERATING** 999-11130-027 0.00 15,797,107.44 15,797,107,44 0.00 **REGIONS - SCHOOL CLEARING** 999-11130-029 426,297.17 402.50 3,287.04 423,412.63 CMCSS CREDIT CARD ACCT 999-11130-030 0.00 15,379,212.86 15,379,212,86 0.00 **REGIONS - MCG CLEARING** 999-11130-031 8.018.481.40 102,900.98 8,021,381.60 100,000,78 F & M DISBURSEMENTS 999-11130-032 10.000.00 79,533,16 79.533.16 10.000.00 LEGENDS BANK - BI-COUNTY TIPPING FEES 999-11130-033 0.00 5,684,965.29 209,666:97 5,475,299,32 LEGENDS BANK - 207 999-11300-004 0.00 52,410.77 231.59 52,179,18 LOCAL GOVT INVESTMENT POOL 101 999-11300-019 937,704,27 0.00 4.017.69 933,686,58 **REGIONS - WORKER'S COMP** 999-11300-030 0.00 0.00 0.00 0.00 999-11300-035 REGIONS - E911 0.00 241,541,45 1.034.91 240,506.54 **REGIONS - DEBT SERVICE** 999-11300-037 129,563.08 0.00 555,13 129.007.95 **REGIONS - UNEMPLOYMENT TRUST** 999-11300-038 185,000.00 8,532,659,45 0.00 8,717,659.45 BAIRD 999-11300-040 19.893.834.16 0.00 493.14 19,893,341.02 R JAMES - 2016A G.O. PUBLIC IMP 999-11300-041 0.00 3,699.46 16.71 3,882,75 SHERIFF FEDERAL TREASURY 999-11300-042 273 567.95 0.00 1,172.13 272,395.82 SHERIFF FEDERAL JUSTICE 999-11300-043 8,819,057.81 13,542,997,47 11.640.905.73 10,721,149,55 F & M - TAX DEPOSITS 999-11300-049 0.00 0.00 0.00 0.00 REGIONS - MPEC CAPITALIZED INTEREST 999-11300-051 0.00 28.670.634.26 122,842.23 28,547,792.03 **REGIONS - AMERCIAN RESCUE PLAN ACT** 999-11300-053 4,399.37 108,397,937.99 261.303.91 108,141,033.45 MULTI-BANK SECURITIES 999-11300-054 80,137,273.96 0.00 343,356,26 79,793,917.70 SERIES 2022A CONSTRUCTION FUND 999-11300-055 13,495,135.10 1.369,689,91 63,689,85 14.801,135,16 MPEC PARKING GARAGE 999-11300-056 51,625,721.90 0.00 241,857.28 51,383,854.62 F&MICS 999-11300-057 0.00 125,091,814.88 124,830,054,88 261,760.00 REGIONS - ACH ACCOUNT 999-11300-058 0.00 49.626.563.52 49,413,933,49 212.630.03 SERIES 2023A CONSTRUCTION FUND 999-11300-059 50,024,334.34 0.00 214,334,32 49,810,000.02 SERIES 2023B CONSTRUCTION FUND 999-11300-060 0.00 1,019,073.20 1,019,073,20 REGIONS - OPIOID ABATEMENT SETTLEMENT FUND 0.00 999-11300-061 36,653.00 119,560,00 121,737.00 34,476.00 STATE OF TN TAX RELIEF CURR YR 999-11410 25,851,00 25,851.00 0.00 COUNTY TAX RELIEF 999-11515 532,045,672.15 332,143,166.38 402,144,396.23 452,044,442.30

LIABILITY		Beginning	Debits	Credits	Ending
999-20040	EXCESS LAND SALE PAYMENTS 2004	25,830.63	0.00	0.00	25,830.63
999-20120	EXCESS LAND SALE PAYMENTS 2012	4,739.39	0.00	0.00	4,739.39
999-20130	EXCESS LAND SALE PAYMENTS 2013	53,146,79	0.00	0.00	53,146.79
999-20140	EXCESS LAND SALE PAYMENTS 2014	46,401.47	0.00	0.00	46,401.47
999-21900	TELLER OVER/SHORT	0.00	0.00	0.00	0.00
999-22200	OVERPAYMENTS	19,504.39	10,944.60	41,545.31	50,105.10
999-22200-001	PAYMENT OVERAGES	38.24	0.00	17.22	55.46
999-27700	TRUSTEE'S HOLDING ACCOUNT	54.28	8,000,000.00	6,000,000.00	54:28
999-28310	UNDISTRIBUTED TAXES	0.00	400.00	400.00	0.00
999-28311	UNDISTRIBUTED TAXES PAID IN ADVANCE	0.00	0.00	0.00	0.00
999-29900	FEE/COMMISSION ACCOUNT.	360,829.13	363,591.19	1,611,655.39	1,608,893.33
101	COUNTY GENERAL FUND	30,680,374.80	10,860,309.72	40,575,917.82	60,395,982.90
122	DRUG CONTROL FUND	82,233.28	203.92	417.47	82,446.83
127	AMERICAN RECOVERY ACT	27,692,447,14	3,500,00	132,292.23	27,821,239.37
131	GENERAL ROAD FUND	5,324,400.90	1,890,220.05	4,183,936.65	7,618,117.49
141	GENERAL PURPOSE SCHOOL FUND	100,688,571.17	30,728,670.74	46,800,581.75	116,760,482.18
142	SCHOOL FEDERAL PROJECTS FUND	4,912,211,18	2,624,489.60	4,997,402.24	7,285,123.82
143	CHILD NUTRITION FUND	5,496,497,29	1,970,341,90	3,780,312.10	7,306,467.49
144	SCHOOL SYSTEM TRANS FUND	7,061,469.99	1,701,102.15	5,113,530.08	10,473,897.92
146	EXTENDED SCHOOL PROGRAM FUND	2,947,801.34	5.13	0.00	2,947,796.21
151	DEBT SERVICE FUND	33,788,590.06	469,635.81	15,884,031.81	50,202,986.06
171	CAPITAL PROJECTS FUND	186,544,577.15	8,495,801.16	5,650,018.11	183,698,794.10
177	EDU CAPITAL PROJECTS FUND	6,486,360.01	4,883,888.59	5,630,565,00	9,233,035.42
207	BI-COUNTY LANDFILL	15,246,084.22	2,948,254.59	1,210,364.94	13,508,194.57
208	EMERGENCY COMMUNICATIONS DISTRICT	4,722,197.64	284,465.41	556,576.38	4,994,307.61
209	LIBRARY FUND	1,040,420.79	217,233.85	39,449.52	862,635.46
263	SELF INSURANCE TRUST FUND	24,692,485.91	6,946,621,90	7,236,529.52	24,982,393.53
266	WORKERS' COMPENSATION	1,171,072.14	42,487.00	5,231.37	1,133,816.51
267	UNEMPLOYMENT COMPENSATION	37,846.61	2,624.95	2,824.95	37,846.61
351	CITY OF CLARKSVILLE - SALES TAX	0.00	2,354,619.96	2,354,619.96	0.00
362	MGC RAIL AUTHORITY	1,275.49	5,921.12	11,176.86	6,531.23
363	JUDICIAL DISTRICT DRUG FUND	853,097.58	16,877.58	4,410.62	840,630.62
364	DISTRICT ATTORNEY FUND	13,883.29	1,292.56	1,127.04	13,717.77
365	PORT AUTHORITY	50,000.00	0.00	0.00	50,000.00
		462,044,442.30	84.823.704.49	154,824,934,34	532,045,672.15

. . . .

..

This report is submitted in accordance with requirements of section 5-8-505, and/or 67-5-1902, Tennessee Code Annotated, and to the best of my knowledge,

,

information and belief accurately reflects transactions of this office for the month ended December 31, 2023.

10 0 Ω

•

.

Montgoniery County Trustee

Title

					i					Γ	•							<u> </u>	
		COMP	A	RISON	ĎF	HOTEL	OCCUPA	١N	CY TAX	C	OLLECT	IC	DNS				-		
·· - ·		1999		2000		2001	2002		2003		2004		2005		2006		2007		2008
MONTH										-						_			
		-		_	<u> </u>							_		_				<u> </u>	
JANUARY	\$	27,098.84	\$	30,533,18	\$	48,458.76	\$50,828,98	5	65,230.13	\$	72,800.02	\$	78,874.92	\$	63,103.00	\$	73,675.57	-	80,603.04
FEBRUARY	\$	29,909.16	\$	30,389,03	\$	47,751.41	\$53,770.38	\$	68,380.09	\$	91,527.44	\$	67,626.09	\$	63,689,44	\$	71,126.97	\$	78,321.88
MARCH	\$	31,464.65	\$	32,987.23	\$	56,924.49	\$54,806,34	\$	93,121.20	\$	103,994.62	_	70,053.21	\$	65,063.08	\$	78,796.55	<u> </u>	83,799.10
APRIL	\$	36,921.57	\$	39,278.27	\$	64,682.11	\$75,899,40	\$	94,829.04	\$	92,468,13	\$	102,342.68	\$	99,137.03	\$	112,761.36	<u> </u>	122,941.33
MAY	\$	45,431.12	\$	40,659.75	\$	67,111.76	\$71,882.71	\$	91,093,92	\$	96,224.80	\$	90,741.56	\$	85,506.62	\$	103,205.69	\$	90,117.49
JUNE	\$	41,300.90	\$	40,705,58	\$	67,033.52	\$78,332.61	\$	84,186.25	\$	91,007.71	\$	100,085.45	\$	89,668.92	\$	135,081.86	\$	106,604.47
JULY	\$	43,822.68	\$	43,848.22	\$	71,259,56	\$88,829.01	\$	88,224.67	\$	90,974.37	\$	110,606.98	\$	94,808.25	\$	136,085.79	\$	95,500,92
AUGUST	\$	51,914.05	\$	82,607.67	S	80,724.48	\$103,831.95	\$	111,787.39	\$	114,839,93	\$	126,860.91	\$	99,007.81	\$	128,691.23	\$	106,602.50
SEPTEMBER	S	45.085.51	\$	77,573,12	\$	75,928.35	\$71,760.72	\$	89,163.84	\$	88,227,22	5	103,528.65	\$	93,998.21	\$	122,277.00	\$	94,452.48
OCTOBER	Ś	62,586,96	\$	78.223.81	\$	64,421,97	\$67,912.08	\$	71,058,32	\$	85,219.87	\$	103,329.13	\$	120,964,50	\$	115,299.73	\$	83,620,66
NOVEMBER	ŝ	42.478.02	\$	67 894,53	s	70,109,29	\$68,664,15	\$	77,700.65	\$	90,975.58	\$	93,726,35	Ş	95,136.90	\$	132,492.92	\$	100,329.52
DECEMBER	\$	37,644.94	\$	54,665,88	\$	64,491.24	\$65,970.79	\$	71,088.08	\$	87,086.86	\$	88,085,13	s	93,788.01	\$	89,362,16	\$	116,462.45
					1											-		-	
YEARLY TOTAL	\$	495,658,40	S	619,366.27	\$	778,896.94	\$852,489.12	\$	1,005,863.58	<u> </u>	1,105,346.53	\$	1,135,861.06	Ş 1	,063,871.77	\$	1,298,856.83	\$	1,159,355.84
										 		-							
		2009		2010		<u>2011</u>	2012		<u>2013</u>		<u>2014</u>	_	2015		2016	<u> </u>	2017		2018
JANUARY	\$	87,058.36	\$	98,797.30	\$	93,568.93	\$ 122,959,56	\$	101,963,52	\$		\$			113,056.55	\$	114,268.84	\$	131,329.69
FEBRUARY	\$	103,484.37	\$	122,425.01	\$	98,617.91	\$ 130,592.70	\$	84,950.58	\$	111,395.05	\$		\$	105,945. <u>34</u>	\$	114,189.67	\$	142,245.75
MARCH	\$	106,133.80	\$	97,223.36	\$	123,655.30	\$ 130,540.42	\$	69,897.89	\$	107,789.42	\$	97,758.36	\$	122,221.56	\$		\$	157,852.20
APRIL	\$	131,183.50	\$	147,129,46	\$	141,216.66	\$ 166,930,70	\$	127,011.20	\$	172,086.66	\$	168,753.98	\$	154,016.56	\$	160,436.24	\$	191,271,58
MAY	\$	124,347,50	\$	140,099.75	\$	148,155.80	\$ 145,100.30	\$	114,744.33	\$	137,305.59	\$	163,656.94	\$	159,382.00	\$	165,458,19	\$	181,337.94
JUNE	\$	128,926.73	5	156,904.04	\$	165,434.81	\$ 156,556,28	\$	149,278.38	\$	149,761.84	\$	167,364.58	\$	173,701.26	\$	171,984.70	\$	213,499.05
JULY	5	138,948,38	5	155,002.42	\$	166,721.40	\$ 142,543.24	\$	139,764.87	\$	155,951.38	\$	163,931.64	\$	182,334.33	\$	181,262.97	\$	215,170.38
AUGUST	\$	138,546.34	ŝ	159,398.89	S	189,029.54	\$ 144,944,86	\$	138,508.95	\$	141,828.40	\$	183,006.76	\$	193,937,40	\$	244,700.44	\$	221,120.45
SEPTEMBER	ŝ	110,943.01	s	139.077.22	\$	183,172.65	\$ 137,762.39	\$	123,496,85	\$	134,695,73	\$	136,037.06	\$	183,545.89	\$	200,094.86	\$	209,451.76
OCTOBER	\$	103,998.14	ŝ	106,852,14	Ś	150.626.03	\$ 136,406.87	\$	118,284,80	5	131,945.61	\$	137,714.25	\$	156,101.99	\$	177,865.83	\$	312,670.78
NOVEMBER	ŝ	117.095.86	ŝ	111,906.42	ŝ	169.407.63	\$ 139,934.80	ŝ	133,540.36	Š		\$		\$	168,948,08	\$	166,973.57	\$	359,166,51
DECEMBER	ŝ	107,900.37	ŝ	110.667.80		151.081.34	\$ 112,969.35	\$	124,889.36	s		\$		\$	135,623,41	\$	136,062.06	\$	304,165.85
	┼┷		Ť		Ť			<u> </u>		f		Ť			<u> </u>	1	- · ·	1	
YEARLY TOTAL	5	1.398.566.36	\$	1,545,483,81	s	1,780,688.00	\$1,667 241.47	\$	1,446,331.09	\$	1,629,103.17	\$	1,756,616.14	\$	1,848,814.37	\$	1,945,027.78	\$	2,639,281.94
-TEARLT IVIAL	+	1000,000,00	┢	10101100.01	Ť			ŀŤ		Ť		F		Ļ		Ť		1	
	1		L		1			1		1		4						*	

.

	Ī	2019		2020		2021	2022		2023		2024		<u>202</u>	5	<u> </u>	2026	<u>.</u>	<u>[</u>	2027		2028
			Γ							<u> </u>			_								·- •
JANUARY	\$.	249,584.81	\$	224,733.61	\$	188,918.32	\$354,982,99	\$	283,012.30	<u> </u>											
FEBRUARY	\$	235,848.43	\$	199,851.31	\$	34,221.01	\$251,273 <u>.</u> 61	5	222,447.97						<u> </u>	_					
MARCH	\$	246,190.62	\$	242,581,40	\$	375,947.05	\$327,231.00	\$	423,747.82												_
APRIL	\$	327,364.28	\$	242,689.32	\$	286,854.83	\$387,293.60	\$	356,148.09						<u> </u>					_	
MAY	\$	328,466.47	\$	107,019.47	\$	311,572.62	\$421,520.41	\$	572,031.63												
JUNE	\$	343,571.42	\$	194,840.08	\$	344,920.28	\$404,257.7 5	\$	461,156.96									<u> </u>			
JULY	\$	312,433.04	\$	256,004.91	\$\$	330,730.87	\$478,417,53	\$	400,676.84												
AUGUST	\$	353,424,51	\$	265,567.11	53	425,173.50	\$479,216.92	\$	536,036,89					_							_
SEPTEMBER	\$	309,493,64	\$	240,667.36	69	399,128.07	\$394,545,95	\$	372,071.90									<u> </u>			
OCTOBER	\$	290,520.17	S			293,314.19	\$368,610.72	\$	375,584.21								<u>. </u>				
NOVEMBER	5	355,663.80	\$			340,735.42	\$455,514.89	\$	413,811.18					_				Į			
DECEMBER	\$	284,157.31	\$	205,063.79	\$	340,635.97	\$330,074.51														
	1																	<u> </u>			
YEARLY TOTAL	\$	3,636,716.50	\$	2,679,089.79	\$	3,672,152.13	\$4,652,939.88	\$	4,416,725.79	\$	-	\$		-	\$		-	\$	-	\$	-
	I																				
	Í	_						i	Kin		rly B. Wiggins	, MB	<u>BA, N</u>	/lontgo	mery	Coui	ity Tr	ustee		_	
	1										12/13/2023										
 [-						1	<u> </u>		. .	I						<u> </u>			
				_		_		<u> </u>						YEAR							09,808.71
								<u> </u>					_	YEAR							76,277.38
					•			<u> </u>		_				YEAR	_						24,925.29
					1			<u> </u>		_		FIS	CAL	YEAR	2023	3-202	4 TO			\$2,0	98,181.02
					ŀ													4			
							ļ			_]									
					L																
	<u> </u>																			_	
	1	-			1		<u> </u>					<u> </u>									
			1								·==	<u> </u>				_			-		
	Τ.						1					1			_						
	1		1																		
					Γ				-												
	1		1		1			r							1			1			

.

•

N S

•

ł

τ

YEAR-TO-DATE BUDGET REPORT

FOR 2024 06

JOURNAL DETAIL 2024 1 TO 2024 6

	ORIGINAL APPROP	REVISED BUDGET	YTD EXPENDED	MTD EXPENDED	ENCUMBRANCES	AVAILABLE BUDGET	PCT 'USED :
101 COUNTY GENERAL							
1014/COUNTY COMMISSION 51210 BOARD OF EQUALIZATION 51220 BEER BOARD 51240 OTHER BOARDS & COMMITTEES 51300 COUNTY MAYOR 51310 HUMAN RESOURCES 51400 COUNTY ATTORNEY 51500 ELECTION COMMISSION 51600 REGISTER OF DEEDS 51720 PLANNING 51730 BUILDING 51750 CODES COMPLIANCE 51760 GEOGRAPHICAL INFO SYSTEMS 51800 COUNTY BUILDINGS 51810 FACILITIES 51900 OTHER GENERAL ADMINISTRATION 51910 ARCHIVES 52100 ACCOUNTS & BUDGETS 52200 PURCHASING 52300 PROPERTY ASSESSOR'S OFFICE 52400 COUNTY TRUSTEES OFFICE 52600 INFORMATION SYSTEMS 52900 OTHER FINANCE 53100 CIRCUIT COURT 53300 GENERAL SESSIONS COURT 53300 GENERAL SESSIONS COURT 53300 DISTRICT ATTORNEY GENERAL 53600 DISTRICT ATTORNEY GENERAL 53600 DISTRICT ATTORNEY GENERAL 53600 OTHER ADMINISTRATION/ JUSTICE 53900 OTHER ADMINISTRATION/ JUSTICE 53910 ADULT PROBATION SERVICES 5410 SHERIFF'S DEPARTMENT 54120 SPECIAL COURT 54100 SEXUAL OFFENDER REGISTRY 54210 JAIL	$\begin{array}{r} 430,242\\ 11,128\\ 5,693\\ 6,890\\ 788,140\\ 1,509,683\\ 250,000\\ 977,677\\ 856,128\\ 545,333\\ 703,250\\ 1,601,872\\ 295,215\\ 596,388\\ 3,974,445\\ 1,486,297\\ 635,738\\ 1,056,660\\ 430,112\\ 2,564,320\\ 1,017,250\\ 3,866,945\\ 5,415,165\\ 61,300\\ 5,135,827\\ 753,376\\ 70,000\\ 932,868\\ 1,916,171\\ 84,750\\ 7,313\\ 408,433\\ 640,149\\ 557,086\\ 1,577,856\\ 19,100,350\\ 5,454,774\\ 216,000\\ 14,000\\ 14,000\\ \end{array}$	$\begin{array}{c} 431,072\\ 11,128\\ 5,693\\ 6,890\\ 796,517\\ 1,597,552\\ 250,000\\ 977,677\\ 856,128\\ 545,333\\ 707,179\\ 1,647,872\\ 345,828\\ 596,388\\ 4,159,387\\ 1,486,465\\ 635,738\\ 1,036,989\\ 430,112\\ 2,760,515\\ 1,019,383\\ 3,867,113\\ 5,589,275\\ 70,837\\ 5,155,827\\ 760,221\\ 72,485\\ 933,476\\ 1,918,517\\ 86,260\\ 7,313\\ 409,102\\ 840,249\\ 557,617\\ 1,577,856\\ 19,362,314\\ 5,768,621\\ 216,000\\ 14,000\\ \end{array}$	139,694.39.00 2,578.30 2,149.61 382,197.72 473,872.65 104,343.99 320,037.71 326,200.42 301,983.68 331,066.32 720,850.36 79,649.42 298,900.68 2,148,264.04 642,287.00 214,021.93 416,728.63 178,346.75 1,184,919.27 494,486.02 1,791,056.03 2,330,769.06 20,252.47 2,465,296.86 376,461.24 26,520.07 468,745.73 908,215.09 11,732.26 1,896.92 181,604.66 281,490.26 20,367.45 601,817.39 8,682,522.98 2,596,318.35 89,974.97 821.45	$\begin{array}{c} 22,245.39\\ .00\\ 590.75\\ .00\\ 72,498.42\\ 89,835.53\\ 103,288.99\\ 58,257.53\\ 64,094.07\\ .00\\ 73,986.76\\ 163,069.26\\ .00\\ 55,541.52\\ 320,128.25\\ 113,065.99\\ 47,986.10\\ 95,676.53\\ 37,688.85\\ 233,983.78\\ 107,535.50\\ 384,626.16\\ 296,840.79\\ 390.66\\ 521,658.38\\ 60,741.72\\ 3,764.19\\ 97,400.81\\ 1,066.78\\ 578.32\\ 39,764.97\\ 69,082.40\\ 57,702.50\\ 129,292.07\\ 1,988,325.94\\ 566,745.86\\ 2,033.16\\ 138.63\\ \end{array}$	$\begin{array}{c} 24,956.27\\ .00\\ .00\\ 2,648.36\\ 147,948.17\\ .00\\ 23,602.76\\ 25,666.08\\ .00\\ 6,265.24\\ 139,004.45\\ 111,913.08\\ 21,591.58\\ 250,853.00\\ 660.04\\ 5,669.74\\ 7,520.65\\ 6,622.93\\ 346,525.23\\ 346,525.23\\ 346,525.23\\ 346,525.23\\ 346,525.23\\ 346,525.23\\ 328,345.05\\ 48,132.79\\ 1,315,141.50\\ .00\\ 19,229.55\\ .00\\ 33,264.22\\ 7,624.86\\ 187,923.40\\ 22,204.26\\ .00\\ 1,053.43\\ 46,691.23\\ .00\\ 37,908.20\\ 953,621.60\\ 42,726.59\\ 5,144.50\\ .00\\ 37,36\\ \end{array}$	$\begin{array}{c} 266, 421.34\\ 11, 128.00\\ 3, 114.70\\ 4, 740.39\\ 411, 671.32\\ 975, 731.18\\ 145, 656.01\\ 634, 036.53\\ 504, 261.50\\ 243, 349.32\\ 369, 847.60\\ 788, 017.19\\ 154, 265.58\\ 275, 895.74\\ 1, 760, 270.26\\ 843, 517.81\\ 416, 046.33\\ 612, 739.47\\ 245, 142.32\\ 1, 229, 070.87\\ 496, 551.79\\ 2, 027, 923.86\\ 1, 943, 364.24\\ 50, 584.47\\ 2, 651, 300.59\\ 383, 759.76\\ 12, 700.61\\ 457, 105.46\\ 822, 378.51\\ 522, 378.51\\ 522, 378.51\\ 522, 378.51\\ 522, 378.51\\ 522, 378.51\\ 522, 378.51\\ 327, 249.11\\ 938, 130.41\\ 9, 726, 169.02\\ 3, 129, 575.63\\ 120, 880.53\\ 13, 141, 19\\ \end{array}$	38.2% 0% 45.3% 31.2% 48.3% 41.7% 55.4% 47.7% 55.4% 57.7% 53.7% 53.7% 53.7% 53.6% 40.9% 43.0% 55.5% 47.6% 65.2% 28.6% 49.5% 57.1% 82.5% 51.0% 57.1% 49.8% 40.8% 41.3% 40.8% 55.5% 51.0% 57.1% 49.8% 40.5% 57.1% 49.8% 40.5% 57.1% 49.8% 40.5% 57.1% 49.8% 40.5% 57.1% 40.5% 57.1% 57.1% 49.5% 57.7% 40.5% 57.1% 49.5% 57.7% 40.5% 57.1% 57.1% 57.1% 57.1% 49.8% 40.5% 40.5% 57.1
54210 JAIL	19,041,630	19,471,135	7,980,939.95	1,607,680.47	1,704,052.90	9,786,142.34	49.7%

•

1

.

YEAR-TO-DATE BUDGET REPORT

FOR 2024 06

JOURNAL DETAIL 2024 1 TO 2024 6

	ORIGINAL	REVISED BUDGET	YTD EXPENDED	MTD EXPENDED	ENCUMBRANCES	AVAILABLE BUDGET	PCT USED
55130 AMBULANCE SERVICE 55190 OTHER LOCAL HLTH SRVCS (WIC) 55390 APPROPRIATION TO STATE 55590 OTHER LOCAL WELFARE SERVICES 55900 OTHER PUBLIC HEALTH & WELFARE 56500 LIBRARIES 56700 PARKS & FAIR BOARDS 56900 OTHER SOCIAL, CULTURAL & REC 57100 AGRICULTURAL EXTENSION SERVIC 57300 FOREST SERVICE 57500 SOIL CONSERVATION 58110 TOURISM 58120 INDUSTRIAL DEVELOPMENT 58200 AIRPORT 58300 VETERAN'S SERVICES 58400 OTHER CHARGES 58500 CONTRIBUTION TO OTHER AGENCIE 58600 EMPLOYEE BENEFITS 58900 MISC-CONT RESERVE 64000 LITTER & TRASH COLLECTION 99100 OPERATING TRANSFERS	18,089,898 3,364,590 156,123 20,825 25,000 2,750,429 3,175,651 9,688 573,648 2,000 69,034 1,825,000 2,193,505 523,865 802,738 3,718,840 2,731,500 573,000 15,000 201,713 654,440	18,087,904 3,581,500 156,123 20,825 25,000 2,750,429 3,419,802 9,965 583,578 2,000 69,034 1,825,000 2,193,505 523,865 802,898 3,718,840 2,731,500 573,000 15,000 201,713 654,440	1,076,946.33335,429.61190,031.49317,824.52356,395.281,211.90154,900.00165,901.25849,547.907,553,294.881,177,346.88122,211.006,000.001,375,214.501,741,833.803,526.42124,727.692,000.0033,588.711,038,599.621,562,524.00392,898.75363,431.802,031,438.46740,173.40295,906.671,250.00113,947.09.00	$\begin{array}{c} 218, 185.31\\ 81, 281.70\\ 40, 556.45\\ 39, 095.39\\ 70, 950.03\\ .00\\ 34, 500.00\\ 18, 094.91\\ 174, 290.89\\ 1, 605, 139.55\\ 250, 885.13\\ .00\\ 1, 000.00\\ .00\\ 275, 452.17\\ 263.45\\ 7, 685.02\\ .00\\ 7, 199.73\\ 204, 836.53\\ .00\\ 130, 966.37\\ 86, 527.23\\ 30, 834.30\\ 63, 594.99\\ 76, 341.45\\ .00\\ 19, 047.09\\ .00\\ \end{array}$	$\begin{array}{c} 291,098.25\\ 92,435.45\\ 1,564.69\\ 21,615.92\\ 1,514.18\\ .00\\ 15,400.00\\ 1,866.04\\ 56,670.23\\ 563,251.15\\ 64.00\\ .00\\ .00\\ .00\\ .00\\ 168,271.05\\ .00\\ 26,294.96\\ .00\\ 238.00\\ 238.00\\ .00\\ .00\\ .00\\ .00\\ .00\\ .00\\ .00\\$	$\begin{array}{c} 880, 901.42\\ 413, 736.94\\ 323, 706.82\\ 496, 608.17\\ 373, 370.15\\ 168, 364.10\\ 414, 700.00\\ 183, 701.39\\ 1, 178, 799.28\\ 9, 971, 358.09\\ 2, 404, 089.12\\ 33, 912.00\\ 14, 825.00\\ 25, 000.00\\ 1, 375, 214.50\\ 1, 509, 696.95\\ 6, 438, 74\\ 432, 555.35\\ .00\\ 35, 207.29\\ 786, 400.38\\ 630, 981.00\\ 130, 966.25\\ 435, 000.58\\ 1, 687, 401.54\\ 1, 991, 326.60\\ 277, 093.33\\ 13, 750.00\\ 87, 765.91\\ 654, 440.00\\ \end{array}$	60.8% 50.8% 37.2% 40.6% 48.9% 29.1% 47.7% 43.5% 44.9% 32.9% 78.3% 28.8% 50.0% 50.0% 55.9% 100.0% 49.0% 55.9% 100.0% 49.0% 56.9% 71.2% 75.0% 45.8% 54.6% 27.1% 51.6% 8.3% 56.5% .0%
TOTAL COUNTY GENERAL	134,368,091	137,272,225	59,937,484.03	11,108,848.78	6,819,298.56	70,515,442.50	48.6%
131 GENERAL ROADS							
61000 ADMINISTRATION 62000 HIGHWAY & BRIDGE MAINTENANCE 63100 OPERATION & MAINT OF EQUIPMEN 63600 TRAFFIC CONTROL 65000 OTHER CHARGES 66000 EMPLOYEE BENEFITS 68000 CAPITAL OUTLAY	818,002 9,195,372 1,591,943 891,171 632,730 59,000 6,244,500	835,981 9,259,366 1,597,053 908,242 632,730 59,000 8,080,178	369,462.83 4,265,739.49 726,697.70 364,555.65 144,652.01 35,294.94 3,685,254.19	70,959.45 1,054,672.91 138,439.08 72,641.08 3,082.60 12,174.00 531,105.00	18,774.51 610,373.81 80,224.77 74,994.38 1,914.44 .00 2,725,459.46	447,743.66 4,383,252.68 790,130.43 468,691.97 486,163.55 23,705.06 1,669,464.84	46.4% 52.7% 50.5% 48.4% 23.2% 59.8% 79.3%

FOR 2024 06

JOURNAL DETAIL 2024 1 TO 2024 6

	ORIGINAL APPROP		YTD EXPENDED	MTD EXPENDED	ENCUMBRANCES	AVAILABLE BUDGET	PCT USED
TOTAL GENERAL ROADS	19,432,718	21,372,550	9,591,656.81	1,883,074.12	3,511,741.37	8,269,152.19	61.3%
151. DEBT SERVICE						~	
82110 PRINCIPAL-GENERAL GOVERNMENT 82130 PRINCIPAL-EDUCATION 82210 INTEREST-GENERAL GOVERNMENT 82230 INTEREST-EDUCATION 82310 OTHER DEBT SERV-COUNTY GOVT 82330 OTHER DEBT SERVEDUCATION	11,780,250 23,892,719 8,488,125 9,159,884 453,500 678,000	11,780,250 23,892,719 8,488,125 9,159,884 453,500 678,000	.00 623,984.40 3,606,761.70 6,224,799.77 41,953.75 75,689.30	.00 103,997.40 .00 25,250.00 1,246.00 2,220.67	.00 .00 .00 .00 .00 .00	11,780,250.00 23,268,734.60 4,881,363.30 2,935,084.23 411,546.25 602,310.70	.0% 2.6% 42.5% 68.0% 9.3% 11.2%
TOTAL DEBT SERVICE	54,452,478	54,452,478	10,573,188.92	132,714.07	.00	43,879,289.08	19.4%
171 GAPITAL PROJECTS							
00000 NON-DEDICATED ACCOUNT 82310 OTHER DEBT SERV-COUNTY GOVT 91110 GENERAL ADMINISTRATION PROJEC 91130 PUBLIC SAFETY PROJECTS 91140 PUBLIC HEALTH /WELFARE PROJEC 91150 SOCIAL/CULTURAL/REC PROJECTS 91190 OTHER GENERAL GOVT PROJECTS 91200 HIGHWAY & STREET CAP PROJECTS 91300 EDUCATION CAPITAL PROJECTS	300,000 0 8,031,177 7,798,560 15,000,000 890,000 1,000,000 21,250,000 8,560,000	300,000 0 44,498,345 11,428,578 16,741,228 11,838,420 2,462,862 32,122,027 75,711,900	65,767.34 327,110.00 3,950,783.13 1,886,599.02 413,853.39 1,347,253.23 546,321.82 668,515.45 21,248,180.00	.00 .00 2,071,195.88 201,257.48 13,620.00 243,738.29 513,371.80 178,398.66 5,630,565.00	.00 .00 3,955,971.12 5,705,620.33 574,412.55 1,234,459.50 .00 1,938,115.98 .00	234,232.66 -327,110.00 36,591,590.46 3,836,359.02 15,752,962.16 9,256,707.07 1,916,540.18 29,515,396.00 54,463,720.00	21.9% 100.0% 17.8% 66.4% 5.9% 21.8% 22.2% 8.1% 28.1%
TOTAL CAPITAL PROJECTS	62,829,737	195,103,360	30,454,383.38	8,852,147.11	13,408,579.48	151,240,397.55	22.5%
266 WORKER S COMPENSATION	-						
51920 RISK MANAGEMENT 52200 PURCHASING 54110 SHERIFF'S DEPARTMENT 54210 JAIL 54410 EMERGENCY MANAGEMENT 55120 RABIES & ANIMAL CONTROL 55130 AMBULANCE SERVICE 55754 LANDFILL OPERATION/MAINTENANC 56500 LIBRARIES 62000 HIGHWAY & BRIDGE MAINTENANCE	859,821 0 0 0 0 0 0 0 0 0 0 0	0	252,293.92 979.38 4,499.73 24,799.37 7.36 9,558.76 3,307.41 3,029.32 303.47 5,578.40	53,183.02 244.43 1,785.99 7,942.58 .00 1,178.27 1,354.62 262.56 200.45 2,386.89	50,181.71 .00 .00 .00 .00 .00 .00 .00 .00	605,311.98 -979.38 -4,499.73 -24,799.37 -7.36 -9,558.76 -3,307.41 -3,029.32 -303.47 -5,578.40	33.3% 100.0% 100.0% 100.0% 100.0% 100.0% 100.0% 100.0% 100.0% 100.0%

TOTAL WORKER'S COMPENSATION

FOR 2024 06 JOURNAL DETAIL 2024 1 TO 2024 6
ORIGINAL REVISED
AVAILABLE PCT
APPROP BUDGET YTD EXPENDED MTD EXPENDED ENCUMBRANCES BUDGET USED

GRAND TOTAL 271,942,845 409,108,401 110,861,070.26 22,045,322.89 23,789,801.12 274,457,530.10 32.9%

68,538.81

304,357.12

** END OF REPORT - Generated by Mariel Lopez-Gonzalez **

907,788

859,821

553,248.78

39.1%

50,181.71

FOR 2024 06

JOURNAL DETAIL 2024 1 TO 2024 6

	ORIGINAL ESTIM_REV	REVISED EST REV	ACTUAL YTD REVENUE	ACTUAL MTD REVENUE		CT COLL
101, 'COUNTY' GENERAL						
<pre>51010 COUNTY OFFICIAL/ADMIN OFFICER 51020 JUDGE(S) 51030 ASSISTANT(S) 51050 SUPERVISOR/DIRECTOR 51060 DEPUTY(IES) 51080 INVESTIGATORS 51090 CAPTAIN(S) 51100 LIEUTENANT(S) 51110 PROBATION OFFICER(S) 51120 YOUTH SERVICES OFFICER(S) 51120 YOUTH SERVICES OFFICER(S) 51190 ACCOUNTANTS/BOOKKEEPERS 51200 COMPUTER PROGRAMMER(S) 51210 DATA PROCESSING PERSONNEL 51200 PURCHASING PERSONNEL 51200 DURCHASING PERSONNEL 51200 SOCIAL WORKERS 51310 MEDICAL PERSONNEL 51610 SECRETARY(S) 51620 CLERICAL PERSONNEL 51630 AIDES 51660 CUSTODIAL PERSONNEL 51630 AIDES 51660 CUSTODIAL PERSONNEL 51680 TEMPORARY PERSONNEL 51690 PART-TIME PERSONNEL 51690 OTHER SALARIES & WAGES 51910 BOARD & COMMITTEE MEMBERS FEE 51920 ELECTION COMMISSION 51930 ELECTION WORKERS 51940 JURY & WITNESS FEES 51960 IN-SERVICE TRAINING 51990 OTHER PER DIEM & FEES 52010 SOCIAL SECURITY 52020 HANDLING CHAR. & ADMIN. COSTS 52040 STATE RETIREMENT 52060 LIFE INSURANCE 52090 DISABILITY INSURANCE 52090 DISABILITY INSURANCE 52100 UNEMPLOYMENT COMPENSATION</pre>	1, 346, 632 810, 407 2, 551, 662 3, 442, 818 24, 405, 833 1, 514, 594 924, 545 1, 625, 471 1, 021, 727 699, 758 2, 584, 946 1, 130, 808 638, 883 584, 962 65, 755 592, 356 10, 128, 685 542, 521 4, 032, 777 48, 891 532, 009 1, 976, 490 57, 230 743, 011 1, 500 1, 150, 409 2, 886, 953 208, 635 10, 820 220, 000 75, 000 111, 200 234, 000 3, 947, 645 50, 000 7, 261, 671	$\begin{array}{c} 1,346,632\\818,197\\2,735,995\\3,442,818\\24,455,580\\1,514,594\\924,545\\1,625,471\\1,021,727\\699,758\\2,584,946\\1,130,808\\638,883\\584,962\\65,755\\640,400\\10,173,492\\542,521\\4,050,652\\40,000\\532,009\\2,013,150\\57,230\\743,011\\1,500\\1,266,593\\2,893,094\\208,635\\10,820\\220,000\\75,000\\1,266,593\\2,893,094\\208,635\\10,820\\220,000\\75,000\\1,266,593\\2,893,094\\208,635\\10,820\\220,000\\75,000\\1,266,593\\2,959\\1,200\\234,000\\3,985,538\\50,000\\7,325,368\\52,959\end{array}$	$\begin{array}{r} 672,947.25\\ 409,096.80\\ 1,277,724.69\\ 1,697,063.63\\ 10,850,713.30\\ 628,764.45\\ 450,576.24\\ 747,217.99\\ 506,954.48\\ 334,509.22\\ 1,222,997.37\\ 513,391.61\\ 274,927.28\\ 265,685.04\\ 28,476.08\\ 247,295.96\\ 4,112,620.50\\ 249,547.25\\ 1,803,463.43\\ 18,940.23\\ 255,958.70\\ 975,191.53\\ 00\\ 237,978.33\\ 00\\ 636,476.11\\ 1,207,264.66\\ 87,100.00\\ 3,760.00\\ 29,014.00\\ 00\\ 29,014.00\\ 00\\ 26,416.80\\ 1,749,919.58\\ 5,599.55\\ 3,315,254.96\\ 23,144.16\\ \end{array}$	119,690.3168,182.80302,588.27394,284.302,517,068.80146,750.88105,588.07186,286.40122,480.0875,278.70293,306.15123,852.9263,722.7867,788.5867,788.5867,788.5867,788.5867,788.5867,788.5867,788.5867,788.5867,788.5867,788.5867,788.5867,788.5867,788.5867,788.5867,788.5867,788.5867,788.5867,788.5860,678.84908,108.2158,674.06416,238.284,407.9056,656.25227,988.510048,215.9500210,530.47285,008.7713,300.001,880.001,880.003,424.00003,424.00003,424.0000407,832.8400756,171.20	$\begin{array}{cccccccccccccccccccccccccccccccccccc$	0.0% .7% .3% .4% .57% .6% .6% .4% .6% .4% .6% .4% .6% .4% .6% .4% .3% .4% .6% .4% .3% .4% .3% .4% .3% .4% .3% .4% .3% .4% .3% .4% .3% .4% .3% .4% .3% .4% .3% .4% .3% .4% .3% .4% .3% .4% .3% .4% .4% .3% .4% .3% .4% .3% .4% .3% .4% .4% .3% .3% .4% .3% .3% .3% .3% .3% .3% .3% .3
52000 LIFE INSURANCE 52070 MEDICAL INSURANCE 52090 DISABILITY INSURANCE 52100 UNEMPLOYMENT COMPENSATION	52,413 11,838,894 197,000 49,410	52,959 11,868,070 197,000 49,500	23,144,16 5,010,929.56 115,131.38 9,194.11	5,690.64 863,619.66 22,409.45 1,628.91	6,857,140.44 43 81,868.62 58 40,305.89 18	2 - 2% 3 - 4% 8 - 6%

×.

Base muni

FOR 2024 06

.

JOURNAL DETAIL 2024 1 TO 2024 6

52120 EMPLOYER MEDICARE 52170 RETIREMNT-HYBRID STABILIZATIO 52990 OTHER FRINGE BENEFITS 53020 ADVERTISING 53050 AUDIT SERVICES 53060 BANK CHARGES 53070 COMMUNICATION 53080 CONSULTANTS 53090 CONTRACTS - GOVERNMENT AGENCY 53100 CONTRACTS - OTHER PUBLIC AGENC 53120 CONTRACTS - PRIVATE AGENCIES 53160 CONTRIBUTIONS 53170 DATA PROCESSING SERVICES 53180 DEBT COLLECTION SERVICES 53190 CONFIDENTIAL DRUG ENFORCE PYM 53200 DUES & MEMBERSHIPS 53220 EVALUATION & TESTING 53270 FREIGHT EXPENSES 53280 JANITORIAL SERVICES 53300 OPERATING LEASE PAYMENTS 53310 LEGAL SERVICES 53320 LEGAL NOTICE/RECORD/COURT COS 53330 LICENSES 53340 MAINT. & REPAIRS-BUILDING 53360 MAINT. & REPAIRS-BUILDING 53360 MAINT. & REPAIRS-OFFICE EQUIP 53380 MAINT. & REPAIRS-VEHICLES 53400 MEDICAL & DENTAL SERVICES 53410 PAUPER BURIALS 53470 PEST CONTROL 53480 POSTAL CHARGES 53490 PRINTING, STATIONARY & FORMS 53510 RENTALS 5350 TOW-IN SERVICES 53540 TRANSPORT - OTHER THAN STUDEN 5350 TRAVEL 53500 JISPOSAL FEES 53600 PERTIS 53900 OTHER CONTRACTED SERVICES 53900 OTHER CONTRACTED SERVICES 54010 ANIMAL FOOD & SUPPLIES	ORIGINAL ESTIM REV	REVISED EST'REV		ACTUAL MTD REVENUE	REMAINING PCT REVENUE COLL
52120 EMPLOYER MEDICARE 52170 RETIREMNT-HYBRID STABILIZATIO	925,533 458,159	935,282 461,602	412,339.87 174,945.29	96,714.36 42,966.84	REWAININGPCT REVENUE522,942.1344.1% 286,656.71286,656.7137.9% 13,406.0313,406.0348.4% 761.00761.0019.9% 122,000.00122,000.0015.4% 20,292.4920,292.4922.8% 260,922.10260,922.1046.0% 40,533.00.0%369,635.6741.4%3,073,987.1839.3% 279,147.04279,147.0442.7% 42.7%2,832,978.7749.4% 572,934.12572,934.1243.4% 4% 52,500.0029.4%10,000.0050.0% 35,888.0951,554.0022.4% -250.00.0%8,605.0439.0% 500.00500.00.0% 3332.3925.0% 170,656.01170,656.0137.9% 38,192.3229.4% 32,675.3032,675.3042.0% 23,536.1023,536.1078.7% 136,208.1624.8% 47,679.9847,38.3143.6% 1,116,492.2245.5% 14,000.0013.0% -2,266.90-2,266.9013.2% 290,967.17290,967.1734.8% 310,991.4821.2% 290,967.1720,07.5054.9% -12,007.50-12,007.5049.9% 5,124.4748.0%
52990 OTHER FRINGE BENEFITS	26,000	26,000	12,593.97	252.00	13,406.03 48.4% 761.00 19.9%
53020 ADVERTISING 53050 AUDIT SERVICES	291,745	342,180	52.815.00	13.100.00	122,000.00 15.4%
53060 BANK CHARGES	26,294	26,294	6,001.51	5,906.51	20,292.49 22.8%
53070 COMMUNICATION	548,757	562,906	258,889.88	29,416.05	260,922.10 46.0% 40.533.00 .0%
53080 CONSULTANTS 53090 CONTRACTS -GOVERNMENT AGENCY	772.915	823.528	340,639.33	51,209,13	369,635.67 41.4%
53100 CONTRACTS -OTHER PUBLIC AGENC	5,065,364	5,065,364	1,991,376.82	302,799.00	3,073,987.18 39.3%
53120 CONTRACTS - PRIVATE AGENCIES	781,782	781,782	333,626.51	/3,196.40	279,147.04 42.7% 2.832.978.77 49.4%
53170 DATA PROCESSING SERVICES	3,281,875	3.492.013	1,515,645.46	75,579.94	572,934.12 43.4%
53180 DEBT COLLECTION SERVICES	52,500	52,500	15,440.95	5,838.94	22,500.00 29.4%
53190 CONFIDENTIAL DRUG ENFORCE PYM	20,000	20,000	10,000.00	.00 7 299 00	10,000.00 50.0% 35.888.09 65.9%
53220 EVALUATION & TESTING	157.274	165 279	37,101.74	9,798.44	51,554.00 22.4%
53270 FREIGHT EXPENSES	100	100	.00	.00	-250.00 .0%
53280 JANITORIAL SERVICES	20,100	20,100	7,841.65	.00	8,605.04 39.0% 500.00 .0%
53300 OPERATING LEASE PAYMENTS	9,470	9,470	2,367.29	554.31	3,332.39 25.0%
53310 LEGAL SERVICES	275,000	275,000	104,343.99	103,288.99	170,656.01 37.9% 38.192.32 29.4%
53320 LEGAL NOTICE/RECORD/COURT COS	61,510 63,915	71,353 64 035	20,958.18	21.425.50	32.675.30 $42.0%$
53340 MAINTENANCE AGREEMENTS	445,375	435,831	343,122.53	9,994.06	23,536.10 78.7%
53350 MAINT. & REPAIRS-BUILDING	208,425	212,041	52,583.73	17,127.79	136,208,16 24.8% 47,679,98 57,4%
53360 MAINT, & REPAIRS-EQUIPMENT	257,100	53,672	192,620.92	14,311.69	47,679.98 57.4%
53380 MAINT. & REPAIRS-VEHICLES	324,533	330,425	144,190.35	16,841.25	64,738.31 43.6%
53400 MEDICAL & DENTAL SERVICES	4,532,500	4,532,500	2,060,277.73	305,244.81	1,116,492.22 45.5% 14.000.00 30.0%
53410 PAUPER BURIALS 53470 PEST CONTROL	11,700	20,000	6,936,00	548.00	1.731.00 59.3%
53480 POSTAL CHARGES	309,540	309,540	72,543.12	3,542.62	231,136.38 23.4%
53490 PRINTING, STATIONARY & FORMS	73,905	74,596	11,492.27	1,823.46	51,401.71 15.4% 104.394.00 48.3%
53510 RENTALS 53530 TOW-IN SERVICES	540,081	575,400	6.212.50	.00	-4.475.00 113.0%
53540 TRANSPORT - OTHER THAN STUDEN	7,000	7,000	9,181.22	.00	-2,266.90 131.2%
53550 TRAVEL	501,909	526,159	182,857.55	8,025.14	290,967.17 34.8% 310,991.48 21.2%
53500 JUITION 53570 VETERINARY SERVICES	82.700	85.215	25,239,27	2,375.17	47,815.04 29.6%
53590 DISPOSAL FEES	41,810	41,810	22,970.36	4,408.75	-12,007.50 54.9%
53610 PERMITS	3,460	3,460	3,460.00	3,460.00 150 469 47	.00 100.0% 1.391.236.98 49.9%
54010 ANIMAL FOOD & SUPPLIES	14,500	18,047	8,654.05	650.64	5,124.47 48.0%

FOR 2024 06

JOURNAL DETAIL 2024 1 TO 2024 6

	ORIGINAL ESTIM REV	REVISED EST REV	ACTUAL YTD REVENUE	ACTUAL MTD REVENUE	REMAINING PCT REVÊNUE COLL
54100 CUSTODIAL SUPPLIES 54110 DATA PROCESSING SUPPLIES 54120 DIESEL FUEL 54130 DRUGS & MEDICAL SUPPLIES 54140 DUPLICATING SUPPLIES 54150 ELECTRICITY 54180 EQUIPMENT & MACHINERY PARTS 54200 FERTILIZER, LIME & SEED 54210 FOOD PREPARATION SUPPLIES 54220 FOOD SUPPLIES 54250 GASOLINE 54290 INSTRUCTIONAL SUPPLY/MATERIAL 54310 LAW ENFORCEMENT SUPPLIES 54320 LIBRARY BOOKS/MEDIA 54340 NATURAL GAS 54350 OFFICE SUPPLIES 54370 PERIODICALS 54410 PRISONERS CLOTHING 54420 PROPANE GAS 54410 SAND 54460 SMALL TOOLS 54500 TIRES & TUBES 54510 UNIFORMS 54520 UTILITIES 54530 VEHICLE PARTS 54540 WATER & SEWER 54560 GRAVEL & CHART 54640 TOP SOIL 54670 FENCING 54680 CHEMICALS 54990 OTHER SUPPLIES & MATERIALS 55020 BUILDING & CONTENTS INSURANCE 55040 INDIRECT COST 55060 LIABILITY INSURANCE 55080 PREMIUMS-CORPORATE SURETY BON 55100 TRUSTEE'S COMPENSATION INS 55150 LIABILITY CLAIMS 55900 OTHER CHARGES 57070 BUILDING IMPROVEMENTS 55900 DATA PROCESSING EQUIPMENT	124,425 268,165	124,425 269,239 48,500	78,064.05 55,201.82	10,999.14 7,781.83	REVENUEColl21,616.1562.7%187,376.2420.5%31,872.4429.5%392,181.6842.0%14,373.5732.1%649,830.6846.6%9,441.3829.7%39,762.799.5%400.00.0%9,086.2625.7%538,176.8238.8%39,396.0510.4%322,706.1623.9%9,989.2349.6%75,921.1451.6%82,967.1422.4%524.8740.6%-6,397.6143.1%11,690.8716.0%23,614.195.5%-726.88124.2%14,500.0037.3%173,349.5230.1%50,898.6443.9%7,297.9147.1%131,424.7061.5%6,800.00.0%2,500.00.0%4,725.0017.1%9,000.00.0%2,500.00.0%4,725.0017.1%131,424.7061.5%-42,542.04165.4%-32,094.71115.6%1,403.0586.4%1,260,289.5518.7%1,800.0052.6%700,097.001.3%250,000.00.0%61,486.7025.0%75,914.5131.7%
54120 DIESEL FUEL 54130 DRUGS & MEDICAL SUBBLIES	48,500	48,500 845,500	14,291.54 354,990.77	1,871.18	31,872.44 29.5% 392 181 68 42 0%
54140 DUPLICATING SUPPLIES	21,900	21,900	7,039.53	661.40	14,373.57 32.1%
54150 ELECTRICITY 54180 FOUTPMENT & MACHINERY PARTS	1,217,100 17,000	1,217,100 17,000	567,269.32 5.044.34	82,572.37 806-97	649,830.68 46.6% 9.441.38 29.7%
54200 FERTILIZER, LIME & SEED	44,000	44,000	4,185.42	.00	39,762.79 9.5%
54210 FOOD PREPARATION SUPPLIES 54220 FOOD SUPPLIES	400 15.350	400 15,350	.00 3,945.58	.UU 665.30	9.086.26 25.7%
54250 GASOLINE	900,050	900,050	348,853.51	61,309.13	538,176.82 38.8%
54290 INSTRUCTIONAL SUPPLY/MATERIAL 54310 LAW ENFORCEMENT SUPPLIES	353,756	44,200 465,241	4,596.53 111,417.02	21,080.05	322,706.16 23.9%
54320 LIBRARY BOOKS/MEDIA	23,800	24,408 156,925	12,111.27 81,003.86	636.30	9,989.23 49.6% 75.021.14 51.6%
54350 OFFICE SUPPLIES	120,800	117,571	26,351.55	6,346.55	82,967.14 22.4%
54370 PERIODICALS	1,025	1,025 80,450	416.20	.00	524.87 40.6% -6 397 61 43 1%
54420 PROPANE GAS	19,000	19,000	34,705.28 3,040.62	3,040.62	11,690.87 16.0%
54440 SALT 54450 SAND	2,000 25,000	2,000 25,000	.00 1,385.81	$.00 \\ 1.385.81$	2,000.00 .0% 23.614.19 5.5%
54460 SMALL TOOLS	3,000	3,000 104,200	3,726.88	286.88	-726.88 124.2%
54500 TIRES & TUBES 54510 UNIFORMS	104,200 339,532	354,296	38,830.24 106,616.99	6,492.99 9.191.03	14,500.00 37.3%
54520 UTILITIES	90,800	90,800	39,901.36 12,108.27	7,953.03	50,898.64 43.9%
54530 VEHICLE PARTS 54540 WATER & SEWER	340,950	25,700 340,950	209,525.30	23,551.37	131,424.70 61.5%
54560 GRAVEL & CHART	6,800	6,800 5,700	.00 975.00	.00	6,800.00 .0% 4 725 00 17 1%
54640 TOP SOLL 54670 FENCING	9,000	9,000	.00	.00	9,000.00 .0%
54680 CHEMICALS 54990 OTHER SUPPLIES & MATERIALS	2,500 779,198	2,500 860,901	.00 350,606.11	.00 26.854.48	2,500.00 .0% 398.702.61 40.7%
55020 BUILDING & CONTENTS INSURANCE	949,901	949,901	1,512,274.00	.00	-562,373.00 159.2%
55040 INDIRECT COST 55060 LIABILITY INSURANCE	65,000 204,848	65,000 204,848	107,542.04 236,878.71	.00	-42,542.04 165.4%
55080 PREMIUMS-CORPORATE SURETY BON	10,324	10,324 1,550,000	8,920.95 289,710.45	.00	
55110 VEHICLE & EQUIPMENT INSURANCE	3,800	3,800	2,000.00 9,203.00	.00	1,800.00 52.6%
55130 WORKER'S COMPENSATION INS	709,300 250,000	709,300 250,000	9,203.00 .00	.00	
55900 TRANSFERS TO OTHER FUNDS	654,440	654,440	.00	.00	654,440.00 .0%
55990 OTHER CHARGES 57070 BUTLDING IMPROVEMENTS	296,000 20,500	296,000 82,036	158,212.78 20,549.30	30,834.30 18.230.00	137,787.22 53.5% 61.486.70 25.0%
57090 DATA PROCESSING EQUIPMENT	155,540	169,540	53,737.22	-7,383.75	75,914.51 31.7%

FOR 2024 06

JOURNAL DETAIL 2024 1 TO 2024 6

	ORIGINAL ESTIM REV	REVISED EST REV	ACTUAL YTD REVENUE	ACTUAL MTD REVENUE	REMAINING REVENUE	PCT COLL
57100 FOOD SERVICE EQUIPMENT 57110 FURNITURE & FIXTURES 57160 LAW ENFORCEMENT EQUIPMENT 57170 MAINTENANCE EQUIPMENT 57180 MOTOR VEHICLES 57310 VOTING MACHINES 57350 HEALTH EQUIPMENT 57900 OTHER EQUIPMENT 57990 OTHER CAPITAL OUTLAY	0 254,522 228,080 50,000 1,521,463 0 110,100 222,000 78,620	2,915 259,876 231,395 50,000 1,705,447 0 219,632 537,288 426,937	.00 17,182.88 169,088.16 47,687.90 351,603.51 20,000.00 .00 139,287.60 228,687.36	.00 4,284.00 .00 .00 153,489.94 .00 .00 48,494.33 .00	2,915.00 242,200.56 62,306.84 2,312.10 316,764.12 -20,000.00 127,240.04 307,979.46 177,696.43	.0% 6.6% 73.1% 95.4% 20.6% 100.0% .0% 25.9% 53.6%
TOTAL COUNTY GENERAL	134,368,091	137,272,225	59,937,484.03	11,108,848.78	70,515,442.50	43.7%
131, GENERAL, ROADS						
51010 COUNTY OFFICIAL/ADMIN OFFICER 51030 ASSISTANT(S) 51190 ACCOUNTANTS/BOOKKEEPERS 51410 FOREMEN 51420 MECHANIC(S) 51440 EQUIPMENT OPERATORS - HEAVY 51450 EQUIPMENT OPERATORS - LIGHT 51470 TRUCK DRIVERS 51490 LABORERS 51610 SECRETARY(S) 51620 CLERICAL PERSONNEL 51680 TEMPORARY PERSONNEL 51680 TEMPORARY PERSONNEL 51870 OVERTIME PAY 51890 OTHER SALARIES & WAGES 51910 BOARD & COMMITTEE MEMBERS FEE 52010 SOCIAL SECURITY 52040 STATE RETIREMENT 52060 LIFE INSURANCE 52100 UNEMPLOYMENT COMPENSATION 52120 EMPLOYER MEDICARE 52170 RETIREMNT-HYBRID STABILIZATIO 53120 CONTRACTS - PRIVATE AGENCIES 53200 DUES & MEMBERSHIPS 53210 ENGINEERING SERVICES 53310 LEGAL SERVICES	$\begin{array}{c} 140,721\\ 100,197\\ 66,691\\ 714,695\\ 413,926\\ 925,444\\ 278,527\\ 1,055,345\\ 278,459\\ 50,073\\ 142,661\\ 45,717\\ 76,985\\ 308,815\\ 4,800\\ 269,890\\ 474,929\\ 4,196\\ 1,049,803\\ 0\\ 63,130\\ 29,784\\ 35,200\\ 10,000\\ 23,000\\ 100,000\\ 2,500\\ 7,500\\ \end{array}$	$\begin{array}{c} 140,721\\ 100,197\\ 80,521\\ 714,695\\ 413,926\\ 925,444\\ 278,527\\ 1,055,345\\ 278,459\\ 50,073\\ 142,661\\ 45,717\\ 76,985\\ 308,815\\ 4,800\\ 270,750\\ 476,799\\ 4,196\\ 1,049,803\\ 0\\ 63,332\\ 29,784\\ 35,200\\ 10,000\\ 23,825\\ 641,002\\ 2,500\\ 7,500\\ \end{array}$	70,360.56 49,843.95 35,053.46 372,159,73 164,421.67 431,175.79 133,376.74 489,712.52 120,668.52 24,941.14 70,771.29 10,588.32 39,520.76 152,916.31 3,650.00 127,155.07 224,121.23 1,942.72 482,970.86 3,575.00 29,847.82 13,515.36 15,794.69 .00 6,492.00 134,443.79 .00	$\begin{array}{c} 11,726.76\\ 11,600.46\\ 9,742.54\\ 87,127.87\\ 42,305.49\\ 100,396.72\\ 27,971.54\\ 120,674.93\\ 27,610.39\\ 5,762.10\\ 16,497.36\\ 2,146.06\\ 28,370.83\\ 35,563.61\\ 1,650.00\\ 31,505.49\\ 54,197.45\\ 328.64\\ 90,813.54\\ 1,375.00\\ 7,392.89\\ 3,284.67\\ 1,249.78\\ .00\\ 950.00\\ .00\\ .00\\ \end{array}$	70,360.44 50,353.05 45,467.54 342,535.27 249,504.33 494,268.21 145,150.26 565,632.48 157,790.48 25,131.86 71,889.71 35,128.68 37,464.24 155,898.69 1,150.00 143,594.93 252,677.77 2,253.28 566,832.14 -3,575.00 33,484.18 16,268.64 19,405.31 10,000.00 8,458.00 99,050.00 2,500.00 7,500.00	50.0% 49.7% 43.5% 52.1% 39.7% 46.6% 47.9% 46.4% 43.3% 49.8% 23.2% 51.3% 49.6% 23.2% 51.3% 49.5% 76.0% 47.0% 46.3% 46.0% 47.1% 45.4% 44.9% 27.2% 21.0% .0%

54

aliyler erp solu

FOR 2024 06

JOURNAL DETAIL 2024 1 TO 2024 6

	ORIGINAL ESTIM_REV	REVISED EST REV	ACTUAL YTD REVENUE	ACTUAL MTD REVENUE	REMAINING PCT REVENUE COLL
 \$3330 LICENSES \$3360 MAINT. & REPAIRS-EQUIPMENT \$3380 MAINT. & REPAIRS-VEHICLES \$3490 PRINTING, STATIONARY & FORMS \$3510 RENTALS \$3550 TRAVEL \$3560 TUITION \$3990 OTHER CONTRACTED SERVICES \$4040 ASPHALT - HOT MIX \$4050 ASPHALT - LIQUID \$4080 CONCRETE \$4090 CRUSHED STONE \$4120 DIESEL FUEL \$4130 DRUGS & MEDICAL SUPPLIES \$4130 DRUGS & MEDICAL SUPPLIES \$4200 FERTILIZER, LIME & SEED \$4200 FERTILIZER, LIME & SEED \$4200 FERTILIZER, LIME & SEED \$4200 GASOLINE \$4300 LUBRICANTS \$4300 NATURAL GAS \$4300 OFFICE SUPPLIES \$4400 SALT \$4400 SALT \$4400 SAND \$4460 SMALL TOOLS \$4470 STRUCTURAL STEEL \$4500 TIRES & TUBES \$4400 MATURAL STEEL \$4500 TIRES & TUBES \$4400 SULDING & CONTENTS INSURANCE \$5040 UNIFORMS \$4530 VEHICLE PARTS \$4500 TIRES & COMMISSION \$5130 WORKER'S COMPENSATION INS \$7050 BRIDGE CONSTRUCTION \$7140 HIGHWAY CONSTRUCTION \$7140 HIGHWAY CONSTRUCTION \$7140 HIGHWAY CONSTRUCTION \$7140 HIGHWAY EQUIPMENT \$7180 MOTOR VEHICLES \$7260 STATE AID PROJECTS \$7900 OTHER EQUIPMENT \$7260 STATE AID PROJECTS 	ESTIM REV 2,009 31,000 20,000 1,500 12,000 20,000 4,500 3,000,000 260,000 260,000 260,000 27,500 210,000 3,500 145,000 3,500 100,000 3,500 100,000 3,500 100,000 3,500 100,000 3,500 100,000 3,500 100,000 3,500 100,000 3,500 100,000 3,500 100,000 55,000 1,000 3,500 1,000 3,500 1,000 3,500 1,000 1,500 1,000 1,500 1,000 1,	2,009 31,000 20,000 1,500 19,820 20,000 4,500 941,965 3,003,106 85,000 260,000 260,000 260,000 260,000 210,255 3,000 35,000 210,255 3,000 3,500 145,000 3,750 3,500 100,000 90,000 550,000 1,000 37,000 550,000 1,000 37,000 5,000 124,855 4,300 407,463 260,000 15,000	00 4,828.78 10,700.06 264.51 11,562.72 4,546.59 .00 80,360.59 1,680,678.36 34,140.41 8,482.38 40,749.18 113,201.84 909.22 18,204.52 88,370.66 520.00 6,370.28 44,562.94 18,486.33 894.87 925.81 2,241.60 15,135.16 271,061.83 .00 28,235.23 9,238.94 44,549.56 1,600.00 57,813.80 2,525.85 154,064.46 68,925.00 12,294.14 42,005 97	.00 .00 .00 8,071.68 .00 .00 1,676.05 .00 4,346.52 379,781.61 .00 2,163.00 922.18 18,055.20 116.47 3,518.80 20,711.09 .00 936.48 .00 709.44 607.00 .00 1,928.40 163,792.40 .00	REVENUE COLL 1,929.00 .0% 26,171.22 15.6% -3,108.91 53.5% 1,025.05 17.6% 6,639.46 58.3% 7,967.33 22.7% 4,500.00 .0% 474,607.43 8.5% 969,576.98 56.0% 37,711.63 40.2% 22,401.76 24.2% 95,771.17 20.4% 146,798.16 43.5% 1,000.00 36.4% 36,795.48 33.1% 95,461.63 42.0% 1,000.00 17.3% -2,870.28 182.0% 100,437.06 30.7% -806.19 92.4% 2,855.13 23.9% 2,574.19 26.5% 80,000.00 2.2% 40,000.00 16.8% 197,793.07 49.3% 1,000.00 .0% 2,702.65 76.3% 35,761.06 20.5% 29,916.00 32.4%
55100 HOSTEE S COMPLESSION 55130 WORKER'S COMPENSATION INS 57050 BRIDGE CONSTRUCTION 57130 HIGHWAY CONSTRUCTION 57140 HIGHWAY EQUIPMENT 57180 MOTOR VEHICLES 57260 STATE AID PROJECTS 57900 OTHER EQUIPMENT	132,671 790,000 150,000 1,734,500 1,470,000 2,000,000 0	132,671 845,190 150,000 1,929,457 2,142,585 2,000,000 1,048	20,540.00 20,540.00 .00 1,594,946.58 1,276,960.00 611,739.34 .00	.00 .00 .00 530,155.00 .00 .00	132,671.00 790,000.00 2.4% 150,000.00 -60,191.84 34,928.00 59.6% 655,678.68 30.6% .00 .0%
TOTAL GENERAL ROADS	19,432,718	21,372,550	9,591,656.81	1,883,074.12	8,269,152.19 44.9%

FOR 2024 06

JOURNAL DETAIL 2024 1 TO 2024 6

	ORIGINAL ESTIM REV	REVISED EST REV	ACTUAL YTD REVENUE	ACTUAL MTD REVENUE	REMAINING REVENUE	PCT COLL
151 DEBTJ SERVIGE						
55100 TRUSTEE'S COMMISSION 56010 PRINCIPAL ON BONDS 56030 INTEREST ON BONDS 56120 PRINCIPAL -OTHER LOANS PAYABL 56130 INTEREST -OTHER LOANS PAYABLE 56990 OTHER DEBT SERVICE	1,100,000 34,425,000 17,345,009 1,247,969 303,000 31,500	1,100,000 34,425,000 17,345,009 1,247,969 303,000 31,500	104,023.03 .00 9,680,061.47 623,984.40 151,500.00 13,620.02	.00 .00 1,007,557.20 103,997.40 -982,307.20 3,466.67	995,976.97 34,425,000.00 7,664,947.53 623,984.60 151,500.00 17,879.98	9.5% .0% 55.8% 50.0% 50.0% 43.2%
TOTAL DEBT SERVICE	54,452,478	54,452,478	10,573,188.92	132,714.07	43,879,289.08	19.4%
171. CAPITAL PROJECTS						
53040 ARCHITECTS 53120 CONTRACTS - PRIVATE AGENCIES 53160 CONTRIBUTIONS 53210 ENGINEERING SERVICES 53990 OTHER CONTRACTED SERVICES 55100 TRUSTEE'S COMMISSION 56060 OTHER DEBT ISSUANCE CHARGES 57060 BUILDING CONSTRUCTION 57070 BUILDING IMPROVEMENTS 57080 COMMUNICATION EQUIPMENT 57090 DATA PROCESSING EQUIPMENT 57190 DATA PROCESSING EQUIPMENT 57150 LAND 57160 LAW ENFORCEMENT EQUIPMENT 57180 MOTOR VEHICLES 57230 RIGHT-OF-WAY 57900 OTHER EQUIPMENT 57910 OTHER CONSTRUCTION 57990 OTHER CAPITAL OUTLAY TOTAL CAPITAL PROJECTS	$\begin{array}{c} & & & & & & \\ & & & & & & \\ & & & & & $	$\begin{array}{r} 40,043\\27,000\\92,174,762\\63,202\\1,961,227\\300,000\\0\\57,233,103\\7,018,216\\2,000,000\\869,051\\12,364,693\\3,450,603\\262,321\\39,645\\10,658,800\\2,743,191\\940,887\\2,956,617\\195,103,360\end{array}$	$\begin{array}{r} 6,000.00\\ .00\\ 23,164,191.73\\ .00\\ 550,231.05\\ 65,767.34\\ 327,110.00\\ 2,050,292.01\\ 1,247,711.51\\ .00\\ 460,965.11\\ .44,205.00\\ 711,729.76\\ .00\\ 10,816.85\\ 16,621.89\\ 1,266,713.20\\ .96,477.01\\ .435,550.92\\ 30,454,383.38\end{array}$	$\begin{array}{r} & & 00 \\ & & 00 \\ 7,513,626.71 \\ & & 00 \\ 30,375.75 \\ & & 00 \\ 00 \\ 165,415.33 \\ 432,866.94 \\ & 00 \\ 240,947.19 \\ & 00 \\ 240,947.19 \\ & 00 \\ 218,461.82 \\ & & 00 \\ 218,461.82 \\ & & 00 \\ 00 \\ & & 00 \\ & & 00 \\ & & 00 \\ -1,295.38 \\ 47,500.00 \\ 204,248.75 \\ 8,852,147.11 \end{array}$	$\begin{array}{c} 11,250.00\\ .00\\ 69,010,570.27\\ 63,202.00\\ 85,527.80\\ 234,232.66\\ -327,110.00\\ 49,732.408.88\\ 2,890,923.61\\ 2,000,000.00\\ 330,626.80\\ 12,281,668.00\\ 2,735,697.24\\ 562.00\\ 991.43\\ 10,380,596.11\\ 410,659.75\\ 541,618.00\\ 856,973.00\\ 151,240,397.55\end{array}$	$15.0\% \\ .0\% \\ 25.1\% \\ .0\% \\ 28.1\% \\ 21.9\% \\ 100.0\% \\ 3.6\% \\ 17.8\% \\ .0\% \\ 53.0\% \\ .4\% \\ 20.6\% \\ .2\% \\ 46.2\% \\ 10.3\% \\ 14.7\% \\ 15.6\% \\$
266 WORKER S COMPENSATION						
51050 SUPERVISOR/DIRECTOR	101,572	101,572	50,718.62	11,724.29	50,853.38	49.9%

. .

28 Inuns Alveran solution

FOR 2024 06

JOURNAL DETAIL 2024 1 TO 2024 6

	ORIGINAL ESTIM REV	REVISED EST REV	ACTUAL YTD REVENUE	ACTUAL MTD REVENUE	REMAINING REVENUE	PCT COLL
51620 CLERICAL PERSONNEL 51890 OTHER SALARIES & WAGES 52010 SOCIAL SECURITY 52040 STATE RETIREMENT 52060 LIFE INSURANCE 52070 MEDICAL INSURANCE 52120 EMPLOYER MEDICARE 52170 RETIREMNT-HYBRID STABILIZATIO 53070 COMMUNICATION 53120 CONTRACTS - PRIVATE AGENCIES 53200 DUES & MEMBERSHIPS 53400 MEDICAL & DENTAL SERVICES 53480 PORINTING, STATIONARY & FORMS 53550 TRAVEL 53560 TUITION 53990 OTHER CONTRACTED SERVICES 54110 DATA PROCESSING SUPPLIES 54130 DRUGS & MEDICAL SUPPLIES 54290 INSTRUCTIONAL SUPPLY/MATERIAL 54350 OFFICE SUPPLIES						
57110 FURNITURE & FIXTURES 57180 MOTOR VEHICLES	35,000 28,000	35,000 28,000	.00 26,731.50	.00	35,000.00 1,268.50	.0% 95.5%
TOTAL WORKER'S COMPENSATION	859,821	907,788	304,357.12	68,538.81	553,248.78	33.5%
GRAND TOTAL	271,942,845	409,108,401	110,861,070.26	22,045,322.89	274,457,530.10	27.1%

** END OF REPORT - Generated by Mariel Lopez-Gonzalez **

The Board was adjourned at 6:18 P.M.