November 9, 2015

BE IT REMEMBERED that the Board of Commissioners of Montgomery County, Tennessee, met in regular session on Monday, November 9, 2015, at 6:00 P.M. at the Montgomery County Courthouse. Present and presiding the Hon. Jim Durrett, County Mayor (Chairman). Also present, Jeff Truitt, Chief of Staff, Kellie A. Jackson, County Clerk, John Smith, Chief Deputy Sheriff, Tim Harvey, County Attorney, Jeff Taylor, Director of Accounts and Budgets, and the following Commissioners:

| Jerry Allbert | Robert Gibbs | Robert Nichols |
|-----------------|---------------------|----------------|
| Ed Baggett | Monroe Gildersleeve | Wallace Redd |
| Martha Brockman | David Harper | Mark Riggins |
| Brandon Butts | Arnold Hodges | Larry Rocconi |
| Joe L. Creek | Jason A. Hodges | Ron J. Sokol |
| John M. Gannon | Garland Johnson | Audrey Tooley |
| John M. Genis | Charles Keene | Tommy Vallejos |

PRESENT: 21

ABSENT: None

When and where the following proceedings were had and entered of record, to-wit:

CALL TO ORDER – Sheriff John Fuson

PLEDGE OF ALLEGIANCE

INVOCATION – Chaplain Joe Creek

ROLL CALL - Kellie Jackson, County Clerk

PRESENTATION – West Creek and Kenwood High Choirs

CERTIFICATES OF APPRECIATION TO VETERANS

PROCLAMATION – Kenny York, Manna Café, Combat Hunger Day

APPROVAL OF OCTOBER 12, 2015 MINUTES

VOTE ON ZONING RESOLUTIONS - None

VOTE ON OTHER RESOLUTIONS

- 15-11-1: Resolution of the Montgomery County Board of Commissioners Authorizing the Acceptance of Grant Funds from the Tennessee Department of Mental Health and Substance Abuse Services
- 15-11-2: Resolution to Accept Federal Grant Funds from the Bureau of Justice Assistance State Criminal Alien Assistance Program
- 15-11-3: Resolution to Enter into an Interlocal Agreement with the City of Clarksville to Relocate the City's Utilities Concurrent with the Oakland Road Realignment Project
- 15-11-4: Resolution of the Montgomery County Board of Commissioners Approving Acceptance of Deeds of Land, in Fee Simple, for the Use by Montgomery County as a "Community Garden" with Exclusive Option to "Repurchase" the Property Conveyed for the Consideration of \$10.00
- 15-11-5: Resolution of the Montgomery County Board of Commissioners Requesting Amendment of Chapter 167 of the Private Acts of 1979 by the Local Legislative

Delegation to Add to the Definition of "Person" the Term of "Governmental Units"

15-11-6: Resolution to Accept Firehouse Subs Public Safety Foundation, Inc. Grant and to Appropriate Funds

UNFINISHED BUSINESS

REPORTS

1. County Clerk's Report – (requires approval by Commission)

REPORTS FILED

- 1. Adequate Facilities Tax and Permit Revenue Reports for October, 2015
- 2. Court Safety Program: Adult Driver Improvement Program; Alive at 25 Defensive Driving Course; Juvenile Court Defensive Driving Course-4; Juvenile Court Defensive Driving Course-6/8; Anti-Theft Class; and Safety Belt Class Revenue and Attendees for July September, 2015
- 3. Report on Debt Obligation General Fund
- 4. Report on Debt Obligation Federal Project Fund
- 5. Report on Debt Obligation Bond Series 2015 B
- 6. Accounts and Budgets Monthly Report
- 7. Trustee's Report
- 8. Capital Projects Construction Update Report
- 9. Highway Department Quarterly Report July September, 2015

<u>NOMINATING COMMITTEE NOMINATIONS</u> – Commissioner Keene, Nominating Committee

<u>COUNTY MAYOR APPOINTMENTS</u> – Mayor Jim Durrett

ANNOUNCEMENTS

- 1. Please make plans to attend the reception for Rebekah Norman, our new Ag Extension Direction on Monday, November 16, from 3:00 to 5:00 p.m. at the Cumberland Heights Bartee Center.
- 2. Blood Drive, Monday, November 16 from 9:00 to 2:00 at the Civic Hall
- 3. You are invited to tour EMS Station 21, located on Peacher's Mill Road, on November 30 at 4:00. Invitation will follow.
- 4. Mark your calendars for the Mayor's Christmas Breakfast scheduled for Thursday, December 3 from 7:00 to 9:00 at the Civic Hall. Invitation will follow.
- 5. Reminder Christmas parade, December 5, at 5:00.

ADJOURN

The West Creek High School choir performed.

Mayor Durrett presented Certificates of Appreciation to Commissioners Joe Creek, Tommy Vallejos, Monroe Gildersleeve Jr., Ron Sokol, Robert G. Nichols, Wallace Redd, Charles Keene, Jason Hodges, John Genis, and Chief of Staff, Jeff Truitt, for their service and sacrifice to our country as members of the Armed Services.

A Proclamation was presented to Kenny York for Combat Hunger Day by Mayor Durrett.

presented to

Commissioner Joe Creek

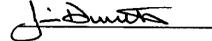
for

Your service and sacrifice to our country as a member of the armed services.

On Veterans Day we honor your service and appreciate your dedication to the
United States of America and the citizens of Montgomery County.

Thank you for your service!

Given on this day of our Lord, November 11, 2015





presented to

Commissioner Tommy J Vallejos

for


Your service and sacrifice to our country as a member of the armed services.

On Veterans Day we honor your service and appreciate your dedication to the

United States of America and the citizens of Montgomery County.

Thank you for your service!

Given on this day of our Lord, November 11, 2015





presented to

Commissioner Monroe Gildersleeve Jr.

for

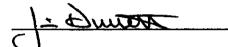
Your service and sacrifice to our country as a member of the armed services.

On Veterans Day we honor your service and appreciate your dedication to the

United States of America and the citizens of Montgomery County.

Thank you for your service!

Given on this day of our Lord, November 11, 2015





presented to

Commissioner Ron Sokol

for

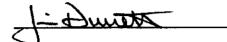
Your service and sacrifice to our country as a member of the armed services.

On Veterans Day we honor your service and appreciate your dedication to the

United States of America and the citizens of Montgomery County.

Thank you for your service!

Given on this day of our Lord, November 11, 2015





presented to

Commissioner Robert G Nichols

for


Your service and sacrifice to our country as a member of the armed services.

On Veterans Day we honor your service and appreciate your dedication to the

United States of America and the citizens of Montgomery County.

Thank you for your service!

Given on this day of our Lord, November 11, 2015





presented to

Commissioner Wallace Redd

for

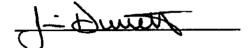
Your service and sacrifice to our country as a member of the armed services.

On Veterans Day we honor your service and appreciate your dedication to the

United States of America and the citizens of Montgomery County.

Thank you for your service!

Given on this day of our Lord, November 11, 2015





presented to

Commissioner Charles Keene

for


Your service and sacrifice to our country as a member of the armed services.

On Veterans Day we honor your service and appreciate your dedication to the

United States of America and the citizens of Montgomery County.

Thank you for your service!

Given on this day of our Lord, November 11, 2015





presented to

Commissioner Jason Hodges

for

Your service and sacrifice to our country as a member of the armed services.

On Veterans Day we honor your service and appreciate your dedication to the

United States of America and the citizens of Montgomery County.

Thank you for your service!

Given on this day of our Lord, November 11, 2015



presented to

Commissioner John Genis

for


Your service and sacrifice to our country as a member of the armed services.

On Veterans Day we honor your service and appreciate your dedication to the

United States of America and the citizens of Montgomery County.

Thank you for your service!

Given on this day of our Lord, November 11, 2015





presented to

Jeffrey M Truitt


for

Your service and sacrifice to our country as a member of the armed services.

On Veterans Day we honor your service and appreciate your dedication to the
United States of America and the citizens of Montgomery County.

Thank you for your service!

Given on this day of our Lord, November 11, 2015





MONTGOMERY COUNTY GOVERNMENT



PROCLAMATION By The County Mayor

- WHEREAS, Manna Café Ministries is the realization of a God-given dream that entails feeding, loving and nurturing the poor and homeless; and
- WHEREAS, Kenny and Vicki York, Founders and Pastors, established Manna Café Ministries in Clarksville, Tennessee, in May, 2010; and
- WHEREAS, Manna Café Ministries is a nonprofit organization that, with the help of volunteers, continues to make a big impact in this community; and
- WHEREAS, Manna Café Ministries began offering a community meal for the homeless one night per week, but has quickly grown to four community meals per week, where hundreds of individuals receive a hot meal as well as a box of non-perishable food items to use throughout the month; and
- WHEREAS, Manna Café Ministries serves meals and distributes food from a mobile pantry all over Montgomery County and gives up to 100,000 pounds of food per month to the working poor, hungry and homeless in our community; and
- WHEREAS, Manna Café has joined forces with 5-Star Media Group, who actually created the Combat Hunger effort and who has been a tremendous help by advertising this event, along with area businesses to set aside November 14, 2015, to help combat hunger on a large scale.

NOW, THEREFORE, I, JIM DURRETT, Mayor of Montgomery County, Tennessee, do hereby proclaim November 14, 2015, as

"COMBAT HUNGER DAY"

in Montgomery County and urge all citizens to support Manna Café Ministries and help to raise awareness along with raising food to help feed the hungry and homeless in Clarksville, Montgomery County.



COUNTY COMMISSION MINUTES FOR

OCTOBER 12, 2015

SUBMITTED FOR APPROVAL NOVEMBER 9, 2015

BE IT REMEMBERED that the Board of Commissioners of Montgomery County, Tennessee, met in regular session on Monday, October 12, 2015, at 6:00 P.M. at the Montgomery County Courthouse.

Present and presiding, the Hon. Jim Durrett, County Mayor (Chairman). Also present, Jeff Truitt, Chief of Staff, Kellie A. Jackson, County Clerk, John Smith, Chief Deputy Sheriff, Tim Harvey, County Attorney, Jeff Taylor, Director of Accounts and Budgets, and the following Commissioners:

Jerry Allbert
Ed Baggett
Martha Brockman
Brandon Butts
Joe L. Creek
John M. Gannon
Robert Gibbs

Monroe Gildersleeve David Harper Arnold Hodges Jason A. Hodges Garland Johnson Charles Keene Robert Nichols

Wallace Redd Mark Riggins Larry Rocconi Ron J. Sokol Audrey Tooley Tommy Vallejos

PRESENT: 20

ABSENT: John M. Genis (1)

When and where the following proceedings were had and entered of record, to-wit:

A Proclamation was presented to Peggy Macias for Domestic Violence Awareness Month by Mayor Durrett.

The minutes of the September 14, 2015, meeting of the Board of Commissioners, were approved.

The following Resolutions were Adopted:

- Resolution of the Montgomery County Board of Commissioners
 Authorizing the Acceptance of Grant Funds from the Tennessee Department
 of Transportation, Division of Governor's Highway Safety Office
 Resolution to Amend the Budget to Accept Joint Grant Funds from the
 Bureau of Justice Assistance of the United States Department of Justice
- 15-10-3 Resolution to Accept State Grant Funding for the Montgomery County Animal Control
- 15-10-4 Resolution to Amend the Budget of the Montgomery County Facilities and Maintenance Department for the Cleaning of Air Ducts and Air Handling Units at Veterans Plaza
- 15-10-5 Resolution of the Montgomery County Board of Commissioners
 Authorizing Funds for the Upgrade of Security in the Historic Courthouse
 and Public Safety Complex

The County Clerk's Report for the month of September was Adopted.

Reports Filed:

- 1. Adequate Facilities Tax and Permit Revenue Reports for September, 2015
- 2. Accounts and Budgets Monthly Report
- 3. Highway Department's 2015 County Road List (Approved by Commission)
- 4. Trustee's Report

Nominating Committee Nominations Adopted:

DELINQUENT TAX SALES AND RELEASE COMMITTEE

2-year term

Commissioner Garland Johnson has been filling an unexpired term and is now eligible to serve his first full two-year term to expire October, 2017.

Commissioner Jason Hodges has been filling an unexpired term and is now eligible to serve his first full two-year term to expire October, 2017.

Commissioner Martha Brockman nominated to replace Commissioner Vallejos for a twoyear term to expire October, 2017.

MONTGOMERY COUNTY BOARD OF HEALTH

Deferred until November

Mayor Appointments Approved:

PUBLIC RECORDS COMMISSION

4-yr term

Colin McAlexander appointed to fill the unexpired term of Alan Robison, who resigned September 22, 2015, as a Patron; term to expire April, 2019.

SENIOR CITIZENS BOARD

3-yr term

John J. Sack appointed to fill the unexpired term of Sara Miller, who resigned August 11, 2015; term to expire April, 2018.

TWO RIVERS BOARD

3-yr term

Charlsie Hand appointed to serve her second three-year term to expire October, 2018. Charles Foust, At-large member, appointed to serve his second three-year term to expire October, 2018.

The Board was adjourned.

Submitted by:

Kellie A. Jackson

County Clerk

On Motion to Adopt by Commissioner Rocconi, seconded by Commissioner Gannon, the foregoing October 12, 2015, Minutes of the Board of County Commissioners presented by Kellie A. Jackson, County Clerk, were Approved unanimously by the following roll call vote:

| District | Commissioner | Vote | District | Commissioner | Vote | District | Commissioner | Vote |
|----------|----------------------|------|----------|-----------------|------|----------|---------------------|------|
| 1 | John M. Gannon | Y | 8 | Ron J. Sokol | Y | 15 | David Harper | Y |
| 2 | Charles Keene | Y | 9 | John M. Genis | Y | 16 | Wallace Redd | Y |
| 3 | Ed Baggett | Y | 10 | Martha Brockman | Y | 17 | Jason A. Hodges | Y |
| 4 | Mark Riggins | Y | 11 | Joe L. Creek | Y | 18 | Monroe Gildersleeve | Y |
| 5 | Robert Gibbs | Y | 12 | Robert Nichols | Y | 19 | Garland Johnson | Y |
| 6 | Arnold Hodges | Y | 13 | Audrey Tooley | Y | 20 | Jerry Allbert | Y |
| 7 | Brandon Butts | Y | 14 | Tommy Vallejos | Y | 21 | Larry Rocconi | Y |

Ayes - 21 Abstentions - 0 Noes - 0

ABSENT: None

RESOLUTION OF THE MONTGOMERY COUNTY BOARD OF COMMISSIONERS AUTHORIZING THE ACCEPTANCE OF GRANT FUNDS FROM THE TENNESSEE DEPARTMENT OF MENTAL HEALTH AND SUBSTANCE ABUSE SERVICES

WHEREAS, the Tennessee Department of Mental Health and Substance Abuse Services has awarded a grant to the Montgomery County Veterans Treatment Court to expand and enhance the program; and

WHEREAS, the total grant contract award amounts to \$165,000.00 for the grant period of October 1, 2015 through September 30, 2016; per the agreement it is one hundred percent (100%) grant funded, requiring no local match dollars during the allocation period and has no requirements for continuation funding upon expiration of the grant.

NOW, THEREFORE, BE IT RESOLVED by the Montgomery County Board of Commissioners assembled in Regular Session on this 9th day November, 2015, that Montgomery County accept the grant in the amount of \$165,000.00 to expand and enhance the Montgomery County Veterans Treatment Court.

SECTION 1. Montgomery County hereby accepts \$165,000.00 from the Tennessee Department of Mental Health and Substance Abuse Services for the purpose herein stated and as detailed below:

| Revenue | 101-53500-00000-53-47590-G1670 | \$165,000 |
|-------------------------------|---|-----------|
| Probation Officer | 101-53500-00000-53-51110-G1670 | \$40,713 |
| Social Security | 101-53500-00000-53-52010-G1670 | \$2,503 |
| State Retirement | 101-53500-00000-53-52040-G1670 | \$5,627 |
| Life Insurance | 101-53500-00000-53-52060-G1670 | \$53 |
| Medicare | 101-53500-00000-53-52120-G1670 | \$585 |
| Communication | 101-53500-00000-53-53070-G1670 | \$1,200 |
| Contributions | 101-53500-00000-53-53160-G1670 | \$73,819 |
| Printing, Stationary, & Forms | 101-53500-00000-53-53490-G1670 | \$500 |
| Travel | 101-53500-00000-53-53550 - G1670 | \$20,000 |
| Other Supplies & Materials | 101-53500-00000-53-54990-G1670 | \$13,000 |
| Other Capital Outlay | 101-53500-00000-53-57990-G1670 | \$7,000 |

Duly passed and approved this 9th day of November, 2015.

SEAL SINGMERY COUNTS

Sponsor

Commissioner ____

Approved

County Mayor

Attested Julie County Olbrk

On Motion to Adopt by Commissioner Harper, seconded by Commissioner Brockman, the foregoing Resolution was Adopted by the following roll call vote:

| District | Commissioner | Vote | District | Commissioner | Vote | District | Commissioner | Vote |
|----------|----------------|------|----------|-----------------|------|----------|---------------------|------|
| 1 | John M. Gannon | Y | 8 | Ron J. Sokol | Y | 15 | David Harper | Y |
| 2 | Charles Keene | Y | 9 | John M. Genis | Y | 16 | Wallace Redd | Y |
| 3 | Ed Baggett | Y | 10 | Martha Brockman | Y | 17 | Jason A. Hodges | Y |
| 4 | Mark Riggins | Y | 11 | Joe L. Creek | Y | 18 | Monroe Gildersleeve | Y |
| 5 | Robert Gibbs | Y | 12 | Robert Nichols | Y | 19 | Garland Johnson | Y |
| 6 | Arnold Hodges | Y | 13 | Audrey Tooley | Y | 20 | Jerry Allbert | Y |
| 7 | Brandon Butts | Y | 14 | Tommy Vallejos | Y | 21 | Larry Rocconi | Y |

Ayes - 21 Abstentions - 0 Noes - 0

ABSENT: None

RESOLUTION TO ACCEPT FEDERAL GRANT FUNDS FROM THE BUREAU OF JUSTICE ASSISTANCE STATE CRIMINAL ALIEN ASSISTANCE PROGRAM

WHEREAS, the Montgomery County Jail entered into a four-year agreement with Justice Benefits Inc. for professional services to assist in collecting federal monies for the State Criminal Alien Assistance Program to be used for the needs of inmates housed in the Montgomery County Jail. Montgomery County's financial agreement requires payment to Justice Benefits Inc. of twenty-two percent (22%) of total monies paid to Montgomery County; and

WHEREAS, after payment of the 22% to Justice Benefits, Inc., it is necessary for the remaining amount of \$18,201.30 be transferred to the Jail expenditure budget to be used for the needs of inmates; and

WHEREAS, there is no required match and no requirement that these projects and expenditures be continued after the agreement expires.

NOW, THEREFORE, BE IT RESOLVED by the Montgomery County Board of Commissioners assembled in regular business session on this 9th day of November, 2015, that the federal monies be deposited and dispersed for the inmate's needs as described below:

101-54210-00000-54-47990-G1680 Other Direct Federal Revenue \$23,335.00

101-54210-00000-54-53990-G1680 Other Contracted Services \$ 5,133.70 101-54210-00000-54-54990-G1680 Other Supplies & Materials \$18,201.30

Duly passed and approved this the 9th day of November, 2015.

Commissioner_

Approved

County Mayor

Attested Killia County Clerk

15-11-2

On Motion to Adopt by Commissioner Butts, seconded by Commissioner Genis, the foregoing Resolution was Adopted by the following roll call vote:

| District | Commissioner | Vote | District | Commissioner | Vote | District | Commissioner | Vote |
|----------|----------------------|------|----------|-----------------|------|----------|---------------------|------|
| 1 | John M. Gannon | Y | 8 | Ron J. Sokol | Y | 15 | David Harper | Y |
| 2 | Charles Keene | Y | 9 | John M. Genis | Y | 16 | Wallace Redd | Y |
| 3 | Ed Baggett | Y | 10 | Martha Brockman | Y | 17 | Jason A. Hodges | Y |
| 4 | Mark Riggins | Y | 11 | Joe L. Creek | Y | 18 | Monroe Gildersleeve | Y |
| 5 | Robert Gibbs | Y | 12 | Robert Nichols | Y | 19 | Garland Johnson | Y |
| 6 | Arnold Hodges | Y | 13 | Audrey Tooley | Y | 20 | Jerry Allbert | Y |
| 7 | Brandon Butts | Y | 14 | Tommy Vallejos | Y | 21 | Larry Rocconi | Y |

Ayes - 21 Abstentions - 0 Noes - 0

ABSENT: None

RESOLUTION TO ENTER INTO AN INTERLOCAL AGREEMENT WITH THE CITY OF CLARKSVILLE TO RELOCATE THE CITY'S UTILITIES CONCURRENT WITH THE OAKLAND ROAD REALIGNMENT PROJECT

WHEREAS, Montgomery County is currently working through the Right Of Way acquisition phase of the Oakland Road Realignment project, which is Federally funded through the Surface Transportation Program (STP) with a 20% local match; and

WHEREAS, the City of Clarksville wishes to enter into an Interlocal Agreement with Montgomery County, as further described in the attached "Interlocal Agreement between City of Clarksville, Tennessee and Montgomery County, Tennessee, Oakland Road Project (State Project # 63LPLM-F2-033, PIN 112876.00)"; and

WHEREAS, both the City and the County recognize the potential of coordination benefits by tasking the Prime Contractor, who will perform the Road Project, with the relocation of the City's utilities concurrently with the Road Project; and

WHEREAS, Montgomery County will serve as the lead agency on the Project, and will incorporate the City's utility relocation scope of work into one contract with a Prime Contractor that will be selected for the construction of the project after a competitive bid process; and

WHEREAS, the City of Clarksville will provide Montgomery County with the funding for the entire bid amount for the Utility related work, plus a 5% contingency, within 10 days of Montgomery County issuing an Intent to Award to the successful Prime Contractor, and Montgomery County will deposit such funds into a separate interest bearing account until such time that the funds are required to pay the Prime Contractor for the Utility work completed; and

WHEREAS, an Interlocal Agreement is required between the City of Clarksville and Montgomery County to specify and define the respective duties and obligations of each agency concerning the construction phase of the realignment of Oakland Road.

NOW, THEREFORE, BE IT RESOLVED by the Montgomery County Board of Commissioners assembled in Regular Session on this 9th day of November, 2015, that the Interlocal Agreement with the City of Clarksville, attached hereto, is approved.

Duly passed and approved this 9th day of November, 2015.

Commissioner

Approved

Sponsor

Attested Yellin County Clerk

Interlocal Agreement between

City of Clarksville, Tennessee and Montgomery County, Tennessee Oakland Road Project (State Project # 63LPLM-F2-033, PIN 112876.00)

This Interlocal Agreement is made and entered into this ____ day of ______, 2015, by and between the City of Clarksville, Tennessee, a Tennessee Municipal Corporation, hereinafter referred to as "City", and Montgomery County, Tennessee, hereinafter referred to as "County",

WITNESSETH:

WHEREAS, the County will realign Oakland Road beginning at US Highway 79 in Clarksville, Tennessee ("Project"); and City and the County recognize the potential of coordination benefits by tasking the prime contractor, who will perform the Road Project, ("Contractor") with the relocation of the City's utilities concurrently with the Road Project.

NOW, THEREFORE the City shall:

- provide engineering services, including engineer's construction cost estimate, design drawings, specifications and bid items in Tennessee Department of Transportation ("TDOT") required format, as well as inspection services during the construction phase for the relocation of water, wastewater and natural gas utilities ("Utility") associated with the Project; and
- 2. bear the cost for engineering services related to the Utility relocation;
- 3. submit water and sewer plans along with the required review fees to the Tennessee Department of Environment and Conservation (TDEC) for approval;
- 4. inspect Contractor's Utility work and will notify County if any Utility work is not compliant with the specifications;
- 5. receive a copy of Contractor's monthly application for payment to review and approve the Utility component of Contractor's monthly applications for payment, understanding that Montgomery County desires to review and approve the entire payment application in a timely manner each month, and that Montgomery County may choose to proceed with an application approval if a response has not been provided by the City within ten (10) days, and the County believes the payment application accurately reflects the amount of work that has taken place for that payment period;
- 6. make payment to Montgomery County within ten (10) business days after receipt of certified bid tabulation and intent to award for the total cumulative cost of all Utility-related line items plus a one-time five percent (5%) contingency to be set aside for any potential change orders related to the Utility relocation work that may arise throughout the extent of the Project;
- 7. be responsible for additional costs in construction, design, or delays caused by any errors, omissions, or deficiencies in the Utility plans;
- 8. be responsible for all cost associated with claims against the County caused by any errors, omissions, or deficiencies in the Utility plans;
- 9. be responsible for the acquisition and cost associated with any right of way or easement required for the sole purpose for utilities;

- 10. provide a City inspector, who shall coordinate all utility related construction with the County's consultant responsible for construction engineering and inspection;
- 11. be required to attend all pre-bid, pre-construction and progress meetings;
- 12. be responsible for responding to all utility related Requests for Information during bidding and construction, and City's utility engineer shall be responsible for the review and approval of all utility related material specifications and shop drawings; and
- 13. shall provide all Utility-related bid documents, plans and specifications signed and sealed by a Tennessee professional engineer in digital format (all CADD files to be in both pdf and DGN format) to the County's consultant within sixty (60) calendar days after receipt of County's final roadway design plans; and

the County shall:

- 1. bear the cost for engineering services related to the road realignment, including but not limited to site preparation costs and right-of-way acquisitions;
- prepare bid specifications for a single bid of the entire Project, including Utility work, and incorporate Utility-related documents, such as design drawings and specifications, provided by the City;
- 3. include a separate component for Utility-related costs in the bid schedule of the Project (City to provide bid schedule in .xls format);
- 4. be the lead agency on the Project, handle the bid phase and ensure that all bids, contracts and other necessary documents are properly procured and executed;
- 5. grant the City the right to provide its own insight and input as is deemed necessary as related to the utilities;
- 6. provide bid results to the City for review and approval of the Utility component of the bid prior to award;
- 7. be responsible for additional costs in construction, design, or delays caused by any errors, omissions, or deficiencies in the roadway plans;
- 8. be responsible for all cost associated with claims against the City caused by any errors, omissions, or deficiencies in the roadway plans;
- 9. award to and contract with a single Contractor for the Project, which shall include the Utility relocation along with the road realignment;
- require Contractor to submit applications for payment that reflect itemized costs contributable to the City for the Utility component and the County for the other components of the Project;
- 11. establish a separate interest bearing account for monies received from the City after the bid opening, based on the selected Contractor's sum of line item bid prices for Utility work, and shall have sole signatory power on said account to pay for the construction costs related to the Contractor's Utility relocation from the separate interest bearing account when due;
- 12. compensate the Contractor for the Project, including Utility work, in accordance with its contract with the Contractor;
- perform construction administration and management throughout the duration of the Project and agrees to forward all Utility-related submittals to the City for review and approval;

- 14. be responsible for cost of installation, maintenance, inspection and enforcement of any and all erosion control measures required for the entire Project, including, but not limited to, Utility relocation, as long as such measures are equally beneficial and needed for the roadway grading portion of the Project; otherwise such specialized costs for the sole purpose of the Utility relocation will be included as separate line items in the Utility section of the bid schedule and shall be borne by the City if not accounted for in the Erosion Prevention and Sediment Control portions of the roadway plans;
- 15. only issue contract change orders relating to Utility work upon approval of the City after coordinating work change directives, change proposals, claims and any other notices potentially resulting in a change in contract fee related to the Utility work with the City;
- 16. immediately notify the City once a contract change order is duly executed, and provide a copy of the contract change order so the City may, in case of a contract fee increase that is greater than the contingency funds set aside at the initial payment following the bid opening, forward the monies for such change in contract fee relating to the Utility component to the County for deposit in the separate interest bearing account; however, if the contract change order resulted in a decrease of contract fee related to the Utility component, the County shall continue to hold that money in the separate account as added contingency until the completion of the Project;
- 17. keep a separate record of the funds expended from the City's separate interest bearing account and the balance of the contingency at any given time;
- 18. reconcile the contract at completion of all Project work when Contractor reaches readiness for final payment and shall determine the exact contract fee;
- 19. reimburse the City any remaining funds at the completion of the Project, including earned interest, from the separate interest bearing account that was established for the purpose of the Project;
- 20. require its Contractor to provide a general one-year warranty and guarantee to the City that all work, including equipment, materials, products and workmanship, related to Utility relocation is free from all defects and that work was performed in accordance with the contract documents; as part of the warranty and guarantee, Contractor shall agree to correct, remove or replace any defective item at no cost to the City and extend the warranty and guarantee for an additional period of one year after such correction or removal and replacement has been satisfactorily completed; and

the City and County wish to reduce their agreement to a writing in accordance with Tenn. Code Ann. §12-9-108. In consideration of the mutual promises and covenants herein contained, the parties hereby mutually agree that the City will reimburse the County for the Utility component of the Project construction cost.

| MONTGOMERY COUNTY, TENNESSEE | |
|--|--|
| Den | |
| By: County Mayor Jim Durrett | |
| STATE OF TENNESSEE COUNTY OF MONTGOMERY | |
| Jim Durrett, County Mayor, with whom I am personal that he executed the within instrument for the purp | igned, a Notary Public, in and for said County and State, onally acquainted, and who, upon oath, acknowledged poses therein contained, and who further acknowledged omery County, Tennessee, and he is authorized by the taker. |
| Witness my hand and seal this day of | , 2015. |
| My commission expires | NOTARY PUBLIC |
| wy commission expires | (SEAL) |
| THE CITY OF CLARKSVILLE | |
| Ву: | |
| Mayor Kim McMillan | |
| ATTEST: | |
| Sylvia Skinner, City Clerk | |
| STATE OF TENNESSEE COUNTY OF MONTGOMERY | |
| Kim McMillan, Mayor, with whom I am personally they executed the within instrument for the purpo | igned, a Notary Public, in and for said County and State, acquainted, and who, upon oath, acknowledged that uses therein contained, and who further acknowledged tively of the maker, City of Clarksville, a Tennessee to execute the instrument on behalf of the maker. |
| Witness my hand and seal this day of | 2015. |
| | NOTARY PUBLIC |
| My commission expires | <u></u> |
| | (SEAL) |

On Motion to Adopt by Commissioner Nichols, seconded by Commissioner A. Hodges, the foregoing Resolution was Adopted by the following roll call vote:

| District | Commissioner | Vote | District | Commissioner | Vote | District | Commissioner | Vote |
|----------|----------------------|------|----------|-----------------|------|----------|---------------------|------|
| 1 | John M. Gannon | Y | 8 | Ron J. Sokol | Y | 15 | David Harper | Y |
| 2 | Charles Keene | Y | 9 | John M. Genis | Y | 16 | Wallace Redd | Y |
| 3 | Ed Baggett | Y | 10 | Martha Brockman | Y | 17 | Jason A. Hodges | Y |
| 4 | Mark Riggins | Y | 11 | Joe L. Creek | Y | 18 | Monroe Gildersleeve | Y |
| 5 | Robert Gibbs | Y | 12 | Robert Nichols | Y | 19 | Garland Johnson | Y |
| 6 | Arnold Hodges | Y | 13 | Audrey Tooley | Y | 20 | Jerry Allbert | Y |
| 7 | Brandon Butts | Y | 14 | Tommy Vallejos | Y | 21 | Larry Rocconi | Y |

Ayes - 21 Abstentions - 0 Noes - 0

ABSENT: None

RESOLUTION OF THE MONTGOMERY COUNTY BOARD OF COMMISSIONERS APPROVING ACCEPTANCE OF DEEDS OF LAND, IN FEE SIMPLE, FOR THE USE BY MONTGOMERY COUNTY AS A "COMMUNITY GARDEN" WITH EXCLUSIVE OPTION TO "REPURCHASE" THE PROPERTY CONVEYED FOR THE CONSIDERATION OF \$10.00

WHEREAS, the Board of County Commissioners has been advised that certain pieces of property are available for grant in fee simple to Montgomery County, Tennessee, with a right of repurchase; and

WHEREAS, Montgomery County, as the fee simple holder of the same, may utilize the same for community purposes, including but not limited to a "community garden"; and

WHEREAS, the interest of the public is served by the grant of the property to Montgomery County and the use of the property by Montgomery County for its citizens; and

WHEREAS, the use by Montgomery County and the benefit to its citizens is not diminished by the right of the Grantor to give thirty (30) days notice for the exercise of an exclusive option to repurchase the property for \$10.00 and Montgomery County would be benefited to enter into such an agreement.

NOW, THEREFORE, BE IT RESOLVED by the Montgomery County Board of Commissioners assembled in their regular session on this the 9th day of November, 2015, that the County Mayor is authorized to enter into said agreements, contracts, and documents, and to execute the same, to allow Montgomery County to obtain fee simple ownership of properties with an existing property address of 129 South Third Street, 131 South Third Street, 137 South Third Street, and 139 South Third Street, Clarksville, Tennessee, to hold the same in fee simple for the use of Montgomery County and its citizens for a "community garden" or such other purposes, with a legal right for the exercise of an exclusive option to repurchase the property to their original Grantors upon the Grantors giving at least thirty (30) days notice of its request for repurchase, and for the consideration of \$10.00.

Duly passed and approved this 9th day of November, 2015.

| | | Sponsor Liduer |
|---------|--------------|---------------------|
| | | Commissioner Of Cuk |
| | | Approved |
| | | County Mayor |
| | | |
| ttested | | |
| | County Clerk | |

Resolution 15-11-4 was pulled from the Agenda.

RESOLUTION OF THE MONTGOMERY COUNTY BOARD OF COMMISSIONERS REQUESTING AMENDMENT OF CHAPTER 167 OF THE PRIVATE ACTS OF 1979 BY THE LOCAL LEGISLATIVE DELEGATION TO ADD TO THE DEFINITION OF "PERSON" THE TERM "GOVERNMENTAL UNITS"

WHEREAS, the laws of the State of Tennessee allow for the taxing of a privilege tax on the occupancy of any rooms, lodgings, or accommodations in the State of Tennessee; and

WHEREAS, said "governmental units" are exempt from said tax unless they are specifically named in the definition of "person" in the Private Act of Montgomery County according to interpretation of Attorney General Opinion 83-382; and

WHEREAS, other governmental entities which may levy a privilege tax have made said amendment so that "governmental units" are not exempt from the payment of said tax, as are all other lodging persons or entities defined therein; and

WHEREAS, it is in the best interest of Montgomery County to include the obligation to pay the privilege tax for "governmental units," this resolution being in the best interest of Montgomery County.

NOW, THEREFORE, BE IT RESOLVED, by the Montgomery County Board of Commissioners assembled in regular session on this the 9th day of November, 2015, that the County Mayor is authorized to convey all information to the local legislative delegation, requesting an amendment of Section 1(a) of Chapter 167 of the Private Acts of 1979 so that the definition of "person" shall be amended to include "governmental units".

Duly passed and approved this 9th day of November, 2015.

Sponsor

Commissioner

County Mayo

Attested Yeller Cock

County Clerk

15-11-5

On Motion to Adopt by Commissioner Harper, seconded by Commissioner J. Hodges, the foregoing Resolution was Adopted by the following roll call vote:

| District | Commissioner | Vote | District | Commissioner | Vote | District | Commissioner | Vote |
|----------|----------------|------|----------|-----------------|------|----------|---------------------|------|
| 1 | John M. Gannon | Y | 8 | Ron J. Sokol | Y | 15 | David Harper | Y |
| 2 | Charles Keene | Y | 9 | John M. Genis | Y | 16 | Wallace Redd | Y |
| 3 | Ed Baggett | Y | 10 | Martha Brockman | Y | 17 | Jason A. Hodges | Y |
| 4 | Mark Riggins | Y | 11 | Joe L. Creek | Y | 18 | Monroe Gildersleeve | Y |
| 5 | Robert Gibbs | Y | 12 | Robert Nichols | Y | 19 | Garland Johnson | Y |
| 6 | Arnold Hodges | Y | 13 | Audrey Tooley | Y | 20 | Jerry Allbert | Y |
| 7 | Brandon Butts | Y | 14 | Tommy Vallejos | Y | 21 | Larry Rocconi | Y |

Ayes - 21 Abstentions - 0 Noes - 0

ABSENT: None

RESOLUTION TO ACCEPT FIREHOUSE SUBS PUBLIC SAFETY FOUNDATION, INC. GRANT AND TO APPROPRIATE FUNDS

WHEREAS, the Montgomery County Volunteer Fire Service was awarded a grant from the Firehouse Subs Public Safety Foundation, Inc. in the amount of thirteen thousand eight hundred ninety one dollars (\$13,891.00); and

WHEREAS, the grant is for the purchase of an inflatable boat with a jet driven motor and trailer for the Montgomery County Rescue Squad; and

WHEREAS, this inflatable boat will greatly decrease response times for emergency services in the shallow waterways in Montgomery County; and

WHEREAS, the grant expires April 30, 2016; and

WHEREAS, this grant consists of all pass-through dollars and will not require any matching county funds and there are no continuation project requirements.

NOW, THERFORE, BE IT RESOLVED by the Montgomery County Board of Commissioners assembled in regular session on this 9th day of November 2015, that the following appropriates are approved.

County General Fund Revenue

101-54310-00000-54-48130

Contributions

\$13,891.00

<u>Expenditures</u> Other Emergency Management

101-54310-00000-54-57900

Other Equipment

\$ 13.891.00

Total

<u>\$13,891.00</u>

Duly passed and approved this 9th day of November, 2015.

SEAL =

Sponsor

Commissioner

Approved

County Mayor

Attested \$

County Clerk

On Motion to Adopt by Commissioner Baggett, seconded by Commissioner Keene, the foregoing Resolution was Adopted by the following roll call vote:

15-11-6

| District | Commissioner | Vote | District | Commissioner | Vote | District | Commissioner | Vote |
|----------|----------------|------|----------|-----------------|------|----------|---------------------|------|
| 1 | John M. Gannon | Y | 8 | Ron J. Sokol | Y | 15 | David Harper | Y |
| 2 | Charles Keene | Y | 9 | John M. Genis | Y | 16 | Wallace Redd | Y |
| 3 | Ed Baggett | Y | 10 | Martha Brockman | Y | 17 | Jason A. Hodges | Y |
| 4 | Mark Riggins | Y | 11 | Joe L. Creek | Y | 18 | Monroe Gildersleeve | Y |
| 5 | Robert Gibbs | Y | 12 | Robert Nichols | Y | 19 | Garland Johnson | Y |
| 6 | Arnold Hodges | Y | 13 | Audrey Tooley | Y | 20 | Jerry Allbert | Y |
| 7 | Brandon Butts | Y | 14 | Tommy Vallejos | Y | 21 | Larry Rocconi | Y |

Ayes - 21 Abstentions - 0 Noes - 0

ABSENT: None

County Clerk's Report November 9, 2015

Comes Kellie A. Jackson, County Clerk, Montgomery County, Tennessee, and presents the County Clerk's Report for the month of October, 2015.

I hereby request that the persons named on the list of new applicants to the office of Notary Public be elected. The Oaths of the Sheriff's Deputies and Deputy County Officials are approved as taken.

This report shall be spread upon the minutes of the Board of County Commissioners.

This the 9th day of November, 2015.

County Clerk

County Clerk

SEAL

MICOMERY COUNT

OATHS OF DEPUTIES SHERIFF

| NAME | OFFICE | DATE |
|-----------------|----------------|------------|
| Joshua Rose | Deputy Sheriff | 09/15/2015 |
| Jason G. Vance | Deputy Sheriff | 09/28/2015 |
| Paul Shannon | Deputy Sheriff | 10/01/2015 |
| Eric Trout | Deputy Sheriff | 10/01/2015 |
| David Corder | Deputy Sheriff | 10/02/2015 |
| Charles Bryant | Deputy Sheriff | 10/21/2015 |
| Adam Liberatore | Deputy Sheriff | 10/21/2015 |

OATH OF DEPUTY COUNTY OFFICIALS

| NAME | OFFICE | DATE |
|-----------------|-----------------------------|------------|
| Krista Davis | Deputy Assessor of Property | 10/05/2015 |
| Taylor Hudgin | Deputy Assessor of Property | 10/05/2015 |
| Caitlin Swaffer | Deputy Assessor of Property | 10/05/2015 |
| James Kyle Wynn | Deputy Assessor of Property | 10/29/2015 |
| Cynthia L. York | Deputy County Clerk | 10/19/2015 |

MONTGOMERY COUNTY CLERK KELLIE A JACKSON COUNTY CLERK 350 PAGEANT LANE SUITE 502 CLARKSVILLE TN 37040

Fax

Telephone 931-648-5711

931-572-1104

Notaries to be elected November 09,2015

| NAME | HOME ADDRESS AND PHONE | BUSINESS ADDRESS AND PHONE |
|--------------------------------|---|--|
| 1. JOY BRITT | 730 INDIAN CRK RD CUMBERLAND FURNACE TN 37051 931 387 4614 | 5011 MARION RD CUNNINGHAM TN 37052 931 387 4346 |
| 2. ANGELINA MARIE BRUMBAUGH | 1415 ADDISON DR CLARKSVILLE TN 37043 931 249 8241 | |
| 3. HEATHER CONNORS | 1447 RAVEN RD CLARKSVILLE TN 37042 706 366 1565 | 2050 LOWES DR CLARKSVILLE TN 37040 931 431 6800 |
| 4. H HUGH CROCKARELL | 525 MORRISON DR CLARKSVILLE TN 37042 931 216 1759 | 522 DOVER RD CLARKSVILLE TN 37042 931 647 1885 |
| 5. LISA DOTSON | 161 W REGENT DR 37043 901-687-5333 | 2285 RUDOLPHTOWN RD 37043 931-552-3292 |
| 6. MICHELLE DARNELL DOWLEN | 3631 TURNERSVILLE ROAD CEDAR HILL TN 37032 931-216-0030 | 601 KRAFT ST #101 CLARKSVILLE TN 37040 9312160030 |
| 7. APRIL D ELLIOTT | 117 COLSON RD DOVER TN 37058 931 249 5723 | 330 PAGEANT LANE CLARKSVILLE TN 37040 931 648 5747 |
| 8. TONI LYNN FROST | 146 KESWICK COURT CLARKSVILLE TN 37040 931 920 5574 | 040 0 THE D OT OFF D |
| 9. MICHAEL T HOWARD | 861 SHADY GROVE RD CLARKSVILLE TN 37043 931 362 3654 | 218 S THIRD ST STE B CLARKSVILLE TN 37040 931 624 5305 |
| 10. ANTHONY Q JOHNSON JR | 2875 JIM TAYLOR RD WOODLAWN TN 37191 931 237 6757 | 2605 WILMA RUDOLPH BLVD CLARKSVILLE TN 37040 931 906 2147 |
| 11. EDWARD J KRASS | 418 ROBIN HILL RD CLARKSVILLE TN 37043 931-624-3601 | 730 ECONOMY DR CLARKSVILLE TN 37043 9313680237 |
| 12. KRISTY L LEHMAN | 2386 OLD ASHLAND CITY ROAD CLARKSVILLE TN 37043 931 206 2358 | 808 KRAFT STREET SUITE F CLARKSVILLE TN 37043 931 242 8746 |

MONTGOMERY COUNTY CLERK KELLIE A JACKSON COUNTY CLERK 350 PAGEANT LANE SUITE 502 CLARKSVILLE TN 37040

Telephone 931-648-5711

Fax

931-572-1104

Notaries to be elected November 09,2015

| NAME | HOME ADDRESS AND PHONE | BUSINESS ADDRESS AND PHONE |
|-------------------------|--------------------------|------------------------------|
| | 213 GRANT AVE | 321 N SPRING ST |
| 13. JESSICA LESTIENNE | OAK GROVE KY 42262 | CLARKSVILLE TN 37040 |
| | 586 943 6216 | 586 943 6216 |
| | 969 N LIBERTY CHURCH RD | 1919 TINY TOWN RD STE 600 |
| 14. APRIL Y MCKASKLE | CLARKSVILLE TN 37042 | CLARKSVILLE TN 37042 |
| | 931 320 3789 | 931 994 6945 |
| | 901 GRANNY WHITE RD. | 2640 CHURCH ST. |
| 15. KIMBERLY MILLER | CLARKSVILLE TN 37040 | PLEASANT VIEW TN 37146 |
| | 931-542-8417 | 615-398-3012 |
| | 2923 PRINCE DR. | 218 SOUTH THIRD ST. SUITE 13 |
| 16. MATTHEW T MITCHELL | CLARKSVILLE TN 37043 | CLARKSVILLE TN 37040 |
| | 931-271-8227 | 931-546-9515 |
| | 218 CHESHIRE RD | 108 PUBLIC SQUARE |
| 17. ALAN S MORGAN | CLARKSVILLE TN 37043 | CLARKSVILLE TN 37040 |
| | 931-572-7705 | 931-648-0656 |
| 18. APRIL CHANTEL | 550 NEW SOUTH DR STE 506 | 223 NORTH 2ND STREET |
| MORRISON | CLARKSVILLE TN 37043 | CLARKSVILLE TN 37043 |
| MONNISON | 931 249 0776 | |
| | 261 WINTERS CT APT A | 2600 MEMORIAL BLVD |
| 19. TONY NELSON JR | CLARKSVILLE TN 37043 | SPRINGFIELD TN 37172 |
| | 205-757-0968 | 615-667-3268 |
| | 944 LUCY LANE | 135 COMMERCE ST. |
| 20. MICHAEL A PATTERSON | CLARKSVILLE TN 37043 | CLARKSVILLE TN 37040 |
| | 931-980-6375 | 931-553-511 |
| | 745 TRACY LANE UNIT 151 | 2605 WILMA RUDOLPH BLVD |
| 21. BRITTANY RICHARDSON | CLARKSVILLE TN 37040 | CLARKSVILLE TN 37040 |
| | 978 726 1866 | 931 906 2147 |
| | 2420 DUNBAR RD | 1310 MADISON ST |
| 22. ANGIE ROBERTSON | WOODLAWN TN 37191 | CLARKSVILLE TN 37040 |
| | 931 221 4846 | 931 542 9388 |
| | 3156 ROLLING HILLS CT | 107 N 3RD ST |
| 23. STANLEY M ROSS | CLARKSVILLE TN 37043 | CLARKSVILLE TN 37043 |
| | 931 368 9384 | 931 572 0700 |
| | 2466 PALMYRA RD | 5270 MARION RD |
| 24. COURTNEY SAGAR | PALMYRA TN 37142 | CUNNINGHAM TN 37052 |
| | 931 624 7137 | 931 387 3879 |
| | 176 TAFT ST | |
| 25. AMBER SCHULTZ | CLARKSVILLE TN 37042 | |
| | 931-494-0170 | |

MONTGOMERY COUNTY CLERK KELLIE A JACKSON COUNTY CLERK 350 PAGEANT LANE SUITE 502 CLARKSVILLE TN 37040

Telephone

931-648-5711

Fax

931-572-1104

Notaries to be elected November 09,2015

| NAME | HOME ADDRESS AND PHONE | BUSINESS ADDRESS AND PHONE |
|----------------------------|---------------------------|-----------------------------------|
| - | 2024 WINDROC DR | 2605 WILMA RUDOLPH BLVD |
| 26. CASSANDRA SEVILLA | CLARKSVILLE TN 37042 | CLARKSVILLE TN 37040 |
| | 812 593 1307 | 931 906 2147 |
| | 2174 POWELL RD | 1598 FT CAMPBELL BLVD |
| 27. JENNIFER SMITH | CLARKSVILLE TN 37043 | CLARKSVILLE TN 37042 |
| | 931 801 7420 | 931 552 8698 |
| | 825 PEACHERS MILL RD #408 | 1310 MADISON ST |
| 28. KATIE L TALLENT-MIDCAP | CLARKSVILLE TN 37042 | CLARKSVILLE TN 37040 |
| | 970 712 3716 | 931 542 9388 |
| | 25 HUNTINGTON DR | 107 N 3RD ST |
| 29. CYNTHIA R VINSON | CLARKSVILLE TN 37043 | CLARKSVILLE TN 37040 |
| | 931 249 2219 | 931 572 0700 |
| | 308 TERRACE PLACE | 98 FRANKLIN ST. |
| 30. DAILEY E WILSON | EDDYVILLE KY 42038 | CLARKSVILLE TN 37040 |
| | 859-321-4901 | 931-647-9976 |
| | | |

County Clerk's Report

On Motion to Adopt by Commissioner J. Hodges, seconded by Commissioner Creek, the foregoing County Clerk's Report was Approved by the following roll call vote:

| District | Commissioner | Vote | District | Commissioner | Vote | District | Commissioner | Vote |
|----------|----------------|------|----------|-----------------|------|----------|---------------------|------|
| 1 | John M. Gannon | Y | 8 | Ron J. Sokol | Y | 15 | David Harper | Y |
| 2 | Charles Keene | Y | 9 | John M. Genis | Y | 16 | Wallace Redd | Y |
| 3 | Ed Baggett | Y | 10 | Martha Brockman | Y | 17 | Jason A. Hodges | Y |
| 4 | Mark Riggins | Y | 11 | Joe L. Creek | Y | 18 | Monroe Gildersleeve | Y |
| 5 | Robert Gibbs | Y | 12 | Robert Nichols | Y | 19 | Garland Johnson | Y |
| 6 | Arnold Hodges | Y | 13 | Audrey Tooley | Y | 20 | Jerry Allbert | Y |
| 7 | Brandon Butts | Y | 14 | Tommy Vallejos | Y | 21 | Larry Rocconi | Y |

Ayes - 21 Abstentions - 0 Noes - 0

ABSENT: None



Montgomery County Government

Building and Codes Department

350 Pageant Lane Suite 309 Clarksville, TN 37040 Fax 931-553-5121

Memorandum

TO:

Phone

931-648-5718

Jim Durrett, County Mayor

FROM:

Rod Streeter, Building Commissioner

DATE:

November 2,2015

SUBJ:

OCTOBER 2015 PERMIT REVENUE REPORT

The number of permits issued in OCTOBER 2015 is as follows: Building Permits 90, Grading Permits 2, Mechanical Permits 49, and Plumbing Permits 13 for a total of 154 permits.

The total cost of construction was \$22,177,381.00. The revenue is as follows: Building Permits \$77,217.56, Grading Permits \$1,490.00, Plumbing Permits \$1,300.00, Mechanical Permits: \$4,944.00 Plans Review \$13,444, BZA \$250.00, Re-Inspections \$250.00, Pre-Inspection \$0.00, Safety Inspection \$0.00, and Miscellaneous Fees \$0.00 the total revenue received in OCTOBER 2015 was \$99,045.56.

FISCAL YEAR 2015/2016 TOTALS TO DATE:

| NUMBER OF SINGLE FAMILY PERMITS: | 128 |
|----------------------------------|------------------|
| COST OF CONSTRUCTION: | \$256,330,919.00 |
| NUMBER OF BUILDING PERMITS: | 337 |
| NUMBER OF PLUMBING PERMITS: | 74 |
| NUMBER OF MECHANICAL PERMITS: | 186 |
| NUMBER OF GRADING PERMITS: | 7 |
| BUILDING PERMITS REVENUE: | \$416,237.46 |
| PLUMBING PERMIT REVENUE: | \$7,350.00 |
| MECHANICAL PERMIT REVENUE: | \$17,044.00 |
| GRADING PERMIT REVENUE: | \$9,045.00 |
| RENEWAL FEES: | \$350.00 |
| PLANS REVIEW FEES: | \$55,424.40 |
| BZA FEES: | \$2,000.00 |
| RE-INSPECTION FEES: | \$650.00 |
| PRE-INSPECTION FEES: | \$0.00 |
| SAFETY INSPECTION FEES: | \$25.00 |
| MISCELLANEOUS FEES: | \$0.00 |
| MISC REFUNDS | \$0.00 |
| SWBA | \$0.00 |
| TOTAL REVENUE: | \$508,025.86 |
| | |

OCTOBER 2015 GROUND WATER PROTECTION

The number of septic applications received for OCTOBER 2015 was 10 with total revenue received for the county was \$0.00 (State received \$6,915.00).

The lease agreement beginning on December 1, 2014-December 30, 2015 was agreed upon between the County and State.

The number of Septic Tank Disclosure requests for OCTOBER 2015. **Effective December 16, 2008 Ground Water Protection no longer provides this service.**

FISCAL YEAR 2015/2016 TOTALS TO DATE:

NUMBER OF GROUND WATER APPLICATIONS (SEPTIC) 70 NUMBER OF SEPTIC TANK DISCLOSURE REQUEST 0 GROUND WATER PROTECTION (STATE: \$44,445.00) \$0.00

TOTAL REVENUE:

\$508,025.86

RS/bl

cc:

Jim Durrett, County Mayor Jeff Taylor, Accounts and Budgets Kellie Jackson, County Clerk



Montgomery County Government

Building and Codes Department 931-648-5718

350 Pageant Lane Suite 309 Clarksville, TN 37040

Fax 931-553-5121

Memorandum

TO:

Phone

Jim Durrett, County Mayor

FROM:

Rod Streeter, Building Commissioner

DATE:

November 2, 2015

SUBJ:

October 2015 ADEQUATE FACILITIES TAX REPORT

The total number of receipts issued in October 2015 is as follows: City 29 and County 76 for a total of 105.

There were 51 receipts issued on single-family dwellings, 0 receipts issued on multi-family dwellings with a total of 0 units, 46 receipts issued on condominiums with a total of 46 units, 0 receipts issued on townhouses. There was 1 exemption receipt issued.

The total taxes received for October 2015 was \$\$71,250.00 The total refunds issued for October 2015 was \$0.00. Total Adequate Facilities Tax Revenue for October 2015 was \$71,250.00

FISCAL YEAR 2015/2016 TOTALS TO DATE:

TOTAL NUMBER OF Adequate Facilities Tax Receipts Issued:

City: 231

County: 206

Total: 437

TOTAL REFUNDS:

\$0.00

TOTAL TAXES RECEIVED:

\$269,800.00

| NUMBER OF LOTS AND DWELLINGS ISSUED | CITY | COUNTY | TOTAL |
|---|---------------|-----------------|-----------------|
| LOTS 5 ACRES OR MORE: SINGLE-FAMILY DWELLINGS: MULTI-FAMILY DWELLINGS (8 Receipts): | 0 218 0 | 20 134 76 | 20 352 76 |
| CONDOMINIUMS: (46 Receipts) | 0 | 46 | 46 |
| TOWNHOUSES: | 0 | 0 | 0 |
| EXEMPTIONS: (2 Receipts) | 1 | 1 | 2 |
| REFUNDS ISSUED: (0 Receipts) | (0) | (0) | (0) |

RS/bl

cc:

Jim Durrett, County Mayor Jeff Taylor, Accounts and Budgets Kellie Jackson, County Clerk

ALIVE AT 25 DEFENSIVE DRIVING COURSE REVENUE AND ATTENDEES JULY - SEPTEMBER 2015

| REVE | NUE RECEIVED | ATTENDEES | |
|---|--------------|------------------|--|
| JULY 2015\$ | 540.00 | 5 | |
| AUGUST 2015\$ | 570.00 | 15 | |
| SEPTEMBER 2015\$ | 627.00 | 10 | |
| TOTAL\$1 | ,737.00 | 30 Attendees | |
| July, August & September, 2015 Alive at 25 Defensive Driving Course revenues. Attendee pays \$60.00 for course. | | | |

JUVENILE COURT DEFENSIVE DRIVING COURSE - 4 REVENUE AND ATTENDEES JULY - SEPTEMBER 2015

| | REVENUE RECEIVED | <u>ATTENDEES</u> | |
|--|------------------|------------------|--|
| JULY 2015 | \$1,620.00 | 26 | |
| AUGUST 2015 | \$1,197.00 | 31 | |
| SEPTEMBER 2015 | 5\$1,482.00 | 14 | |
| TOTAL | \$4,299.00 | 71 | |
| July, August & September, 2015 Defensive Driving Course Revenue, \$1,433.00/month. Clients pay \$60.00 per course. | | | |

JUVENILE COURT DEFENSIVE DRIVING COURSE – 6/8 REVENUE AND ATTENDEES JULY - SEPTEMBER 2015

REVENUE RECEIVED ATTENDEES ATTENDED & COMPLETED

| JULY 2015\$ | 20.003 |
|--|--|
| AUGUST 2015\$ | 152.000- |
| SEPTEMBER 2015\$ | -02 |
| TOTAL\$ | 172.005 |
| July, August & September, 201 \$57.33/month. Clients pay \$80 | 5 Defensive Driving Course Revenue, 0.00 per course. |

SAFETY BELT CLASS REVENUE AND ATTENDEES JULY - SEPTEMBER 2015

| | REVENUE RECEIVED | <u>ATTENDEES</u> |
|---|--------------------------------|-------------------------|
| JULY 2015 | \$ 40.00 | 0- |
| AUGUST 2015 | \$ 19.00 | 5 |
| SEPTEMBER 2015 | \$\$ 28.50 | 0- |
| TOTAL | \$ 87.50 | 5 Attendees |
| July, August & Sep \$10.00 per course. | tember, 2015 Safety Belt class | revenues. Attendee pays |

ANTI-THEFT CLASS REVENUE AND ATTENDEES JULY - SEPTEMBER 2015

| REVENUE RECEIVED | <u>ATTENDEES</u> |
|--|----------------------------|
| JULY 2015 60.00 | 0- |
| AUGUST 2015\$ 57.00 | 4 <u>.</u> |
| SEPTEMBER 2015\$ 28.50 | 0- |
| TOTAL 145.50 | 4 Attendees |
| July, August & September, 2015 Anti-theft cla \$30.00 per course. | ss revenues. Attendee pays |

ADULT DRIVER IMPROVEMENT PROGRAM REVENUE AND ATTENDEES JULY - SEPTEMBER 2015

| REVENU | E RECEIVED | <u>ATTENDEES</u> |
|---------------------------|---|------------------|
| JULY 2015\$ 1,603.12 |) | 25 |
| AUGUST 2015\$ 1,987.87 | | 23 |
| SEPTEMBER 2015\$ 1,667.25 | | 27 |
| TOTAL\$ 5,258.24 | • | 75 |
| BOOK F | <u>ees</u> | |
| JULY 2015\$ | 83.12 | |
| AUGUST 2015\$ | 103.07 | |
| SEPTEMBER 2015\$ | 86.45 | |
| TOTAL\$ | 272.64 | |

July, August & September, 2015 Adult Driver Improvement Program revenues average \$1,752.75/month with clients per month excluding book fees. This represents \$70.11 in revenue per client.

(Pursuant to Tennessee Code Annotated Section 9-21-151)

| 1. Public Entity: | Montgomery Co | ounty Governm | ent | | |
|---|--|----------------------------|---------------------------|--|---------|
| Address | P.O. Box 268 | | | | |
| | Clarksville, TN | 37040 | | • | |
| Debt Issue Name: | 2015 General F | und TRAN Loa | n | | |
| If disclosing initially for | a program, attach the fo | orm specified for update | s, indicating the frequ | ency required. | |
| 2. Face Amount: Premium/Dis | \$ 3,900,0 count: \$ 0.00 | 00.00 | | | |
| 3. Interest Cost: | 0.000 | 00 % | | Tax-exempt | Taxable |
| . = - | NIC | _ | | | |
| ∐Variable: | | plus | basis points; or | ſ | |
| Other: | temarketing Agent | | | | |
| | | | | | |
| 4. Debt Obligation | • | | | | |
| ☑ TRAN □ | RAN CON | | | | |
| | CRAN GAN | | _ | | |
| Bond | | reement | Capital Lease | | |
| | bove are issued pursuant to fice of State and Local Finar | • | ose a copy of the executi | ed note | |
| | | | | | |
| 5. Ratings: | | | | | |
| 1 MUUNTATEO | | | | | |
| _ | | Standard & Poor's | | Fitch | |
| Moody's_ | | Standard & Poor's | | Fitch | |
| _ | | Standard & Poor's | | | |
| Moody's | | | | Fitch BRIEF DESCRIPTION | |
| Moody's 6. Purpose: General Go | | | | | |
| Moody's 6. Purpose: General Go Education | | 0 % TRAN | | | |
| Moody's 6. Purpose: General Go Education Utilities | overnment 100.0 | 0 % TRAN % | | | |
| Moody's 6. Purpose: General Go Education | overnment 100.0 | 0 % TRAN % | | | |
| 6. Purpose: General Go Education Utilities Other | overnment 100.0 | 0 % TRAN % % | | | |
| Moody's | vernment 100.0 | 0 % TRAN % % | LOAN | BRILL DESCRIPTION | |
| Moody's 6. Purpose: General Go Education Utilities Other Refunding 7. Security: General Other | vernment 100.0 | 0 % TRAN % % | LOAN | BRIEF DESCRIPTION | |
| Moody's 6. Purpose: General Go Education Utilities Other Refunding, 7. Security: General Other Revenue | Renewal | 0 % TRAN % % % | General Oblig | BRIEL DESCRIPTION tation + Revenue/Tax t Financing (TIF) | |
| Moody's 6. Purpose: General Go Education Utilities Other Refunding, 7. Security: General Other Revenue | vernment 100.0 | 0 % TRAN % % % | LOAN | BRIEL DESCRIPTION tation + Revenue/Tax t Financing (TIF) | |
| Moody's 6. Purpose: General Go Education Utilities Other Refunding, 7. Security: General Other Revenue | Renewal | 0 % TRAN % % % | General Oblig | BRIEL DESCRIPTION tation + Revenue/Tax t Financing (TIF) | |
| Moody's 6. Purpose: General Go Education Utilities Other Refunding 7. Security: General Ot Revenue Annual App 8. Type of Sale: | Renewal | 0 % TRAN % % % | General Oblig | BRIEL DESCRIPTION ation + Revenue/Tax t Financing (TIF) be): | |
| Moody's | /Renewal | 0 % TRAN % % % % ase Only) | General Oblig | BRIEL DESCRIPTION ation + Revenue/Tax t Financing (TIF) be): | |
| Moody's | (Renewal Digation Capital Leave Public Sale | 0 % TRAN % % % % ase Only) | General Oblig | BRIEL DESCRIPTION ation + Revenue/Tax t Financing (TIF) be): | |
| Moody's | (Renewal Digation Capital Leave Public Sale | 0 % TRAN % % % % ase Only) | General Oblig | BRIEL DESCRIPTION ation + Revenue/Tax t Financing (TIF) be): | |
| 6. Purpose: General Go Education Utilities Other Refunding 7. Security: General Ot Annual App 8. Type of Sale: Competitiv Negotiated | /Renewal | 0 % TRAN % % % % ase Only) | General Oblig | BRILL DESCRIPTION ation + Revenue/Tax t Financing (TIF) be): | |

(Pursuant to Tennessee Code Annotated Section 9-21-151)

10. Maturity Dates, Amounts and Interest Rates *:

| Y : | Amount | Interest Rate | Year | Amount | Interest Rate |
|------|----------------|------------------|------|--------|------------------|
| 2016 | \$3,900,000.00 | 0.0000 % | \$ | | % |
| | \$ | % | \$ | | % |
| | \$ | % | \$ | | % |
| | \$ | % | \$ | | % |
| | \$ | % | \$ | | % |
| | \$ | % | \$ | | % |
| | \$ | % | \$ | | % |
| | \$ | % | \$ | | % |
| | \$ | % | \$ | | % |
| | \$ | % | \$ | | % |
| | \$ | % | \$ | | % |

If more space is needed, attach an additional sheet.

If (1) the debt has a final maturity of 31 or more years from the date of issuance, (2) principal repayment is delayed for two or more years, or (3) debt service payments are not level throughout the retirement period, then a cumulative repayment schedule (grouped in 5 year increments out to 30 years) including this and all other entity debt secured by the same source MUST BE PREPARED AND ATTACHED. For purposes of this form, debt secured by an ad valorem tax pledge and debt secured by a dual ad valorem tax and revenue pledge are secured by the same source. Also, debt secured by the same revenue stream, no matter what lien level, is considered secured by the same source.

| 11. Cost of Issuance and Professionals | 11. | Cost o | of Issuance | and Prof | fessionals |
|--|-----|--------|-------------|----------|------------|
|--|-----|--------|-------------|----------|------------|

| | | VIOUNF I to nearest \$} | FIRM NAME |
|-----------------------------------|----------------|----------------------------|-------------------|
| Financial Advisor Fees | \$ | 0 | |
| Legal Fees | \$ | 0 | |
| Bond Counsel | ş | | |
| Issuer's Counsel | ş | | |
| Trustee's Counsel | ş — | | |
| Bank Counsel | \$ | | |
| Disclosure Counsel | \$ | 0 | |
| | \$ | | |
| Paying Agent Fees | \$ | | |
| Registrar Fees | \$ | 0 | |
| Trustee Fees | ş | 0 | |
| Remarketing Agent Fees | \$ | | |
| Liquidity Fees | ş <u> </u> | 0 | |
| Rating Agency Fees | \$ | | |
| Credit Enhancement Fees | ş — | | |
| Bank Closing Costs | ş <u> </u> | | · • • · · · · · · |
| Underwriter's Discount% | | | |
| Take Down | \$ | 0 | |
| Management Fee | \$ | <u> </u> | |
| Risk Premium | \$ | 0 | |
| Underwriter's Counsel | \$ | 0 | |
| Other expenses | \$ | | |
| Printing and Advertising Fees | \$ | 0 | - |
| Issuer/Administrator Program Fees | \$ | 0 | |
| Real Estate Fees | \$ | 0 | |
| Sponsorship/Referral Fee | \$ | 0 | |
| Other Costs | . \$ | 0 | |

^{*} This section is not applicable to the Initial Report for a Borrowing Program.

(Pursuant to Tennessee Code Annotated Section 9-21-151)

| 12. Recurring Costs: | |
|---|--|
| No Recurring Costs | |
| AVOUNT | FIRM NAME |
| Remarkative Access | e attraction of |
| Remarketing Agent Paying Agent / Registrar | |
| Trustee | |
| Liquidity / Credit Enhancement | |
| Escrow Agent | |
| Sponsorship / Program / Admin Other | |
| | |
| 13. Disclosure Document / Official Statement: | |
| None Prepared | |
| EMMA link | |
| Copy attached | or |
| | |
| 14. Continuing Disclosure Obligations: | |
| is there an existing continuing disclosure obligation related to the securi | ty for this debt? Yes No |
| Is there a continuing disclosure obligation agreement related to this deb | |
| If yes to either question, date that disclosure is due | |
| Name and title of person responsible for compliance | |
| 15. Written Debt Management Policy: | |
| | |
| Governing Body's approval date of the current version of the written del | |
| Is the debt obligation in compliance with and clearly authorized under th | e policy? Yes No |
| 16. Written Derivative Management Policy: | |
| No derivative | Í |
| Governing Body's approval date of the current version of the written der | hadin — |
| Date of Letter of Compliance for derivative | varive management policy |
| Date of Letter of Compliance for derivative | _ |
| Is the derivative in compliance with and clearly authorized under the poli | Cy? Yes No |
| 17. Submission of Report: | |
| To the Governing Body: on 11/09/2015 | and presented at public meeting held on 11/09/2015 |
| Copy to Director to OSLF: on | either by: |
| Mail to: OR D | Email to: |
| 505 Deaderick Street, Suite 1600 | StateAndLocalFinance.PublicDebtForm@cot.tn.gov |
| James K. Polk State Office Building Nashville, TN 37243-1402 | - |
| | |
| 18. Signatures: | |
| AUTHORIZED REPRESENTATIVE | PREPARER |
| Name Jim Durrett | Shannon Holt |
| Title County Mayor | Assistant Director of Accounts and Budgets |
| Ja Dunto | Zhamer Byn Deld |
| Email mayordurrett@mcgtn.net | sholt@mcqtn.net |
| Date <u>10/29/2015</u> | 11/29/2015 |

(Pursuant to Tennessee Code Annotated Section 9-21-151)

| 1. Public Entity: Name: Montgomery County Government |
|--|
| Address P.O. Box 268 |
| Clarksville, TN 37040 |
| Debt Issue Name: 2015 Federal Projects TRAN Loan |
| If disclosing initially for a program, attach the form specified for updates, indicating the frequency required. |
| 2. Face Amount: \$ 1,000,000.00 |
| Premium/Discount: \$ 0.00 |
| 3. Interest Cost: 0.0000 % Tax-exempt Taxable |
| |
| Variable: Indexplus basis points; or |
| ☐ Variable: Remarketing Agent ☐ Other: Prime Rate |
| Votner: Frime Rate |
| 4. Debt Obligation: |
| Øtran □ran □con |
| BAN CRAN GAN |
| Bond Loan Agreement Capital Lease |
| If any of the notes listed above are issued pursuant to Title 9, Chapter 21, enclose a copy of the executed note |
| with the filing with the Office of State and Local Finance ("OSLF"). |
| 5. Ratings: |
| Unrated |
| Moody's Standard & Poor's Fitch |
| |
| 6. Purpose: BRIEF DESCRIPTION |
| General Government 100:00 % TRAN LOAN |
| Education UDO.00% |
| Utilities % |
| Other % |
| Refunding/Renewal % |
| |
| 7. Security: |
| General Obligation General Obligation + Revenue/Tax |
| ✓ Revenue |
| Annual Appropriation (Capital Lease Only) Other (Describe): |
| 8. Type of Sale: |
| Competitive Public Sale Interfund Loan Debt Service Fund |
| Negotiated Sale Loan Program |
| Informal Bid |
| |
| 9. Date: |
| Dated Date: 11/05/2015 Issue/Closing Date: 11/05/2015 |

(Pursuant to Tennessee Code Annotated Section 9-21-151)

10. Maturity Dates, Amounts and Interest Rates *:

| Year | Amount | Interest Rate | Year | Amount | Interest Bate |
|------|----------------|------------------|------|--------|------------------|
| 2016 | \$1,000,000.00 | 0.0000 % | \$ | | % |
| | \$ | % | \$ | | % |
| | \$ | % | \$ | | % |
| | \$ | % | \$ | | % |
| | \$ | % | \$ | | % |
| | \$ | % | \$ | | % |
| | \$ | % | \$ | | % |
| | \$ | % | \$ | | % |
| | \$ | % | \$ | | % |
| | \$ | % | \$ | | % |
| | \$ | % | \$ | | % |

If more space is needed, attach an additional sheet.

If (1) the debt has a final maturity of 31 or more years from the date of issuance, (2) principal repayment is delayed for two or more years, or (3) debt service payments are not level throughout the retirement period, then a cumulative repayment schedule (grouped in 5 year increments out to 30 years) including this and all other entity debt secured by the same source MUST BE PREPARED AND ATTACHED. For purposes of this form, debt secured by an ad valorem tax pledge and debt secured by a dual ad valorem tax and revenue pledge are secured by the same source. Also, debt secured by the same revenue stream, no matter what lien level, is considered secured by the same source.

* This section is not applicable to the Initial Report for a Borrowing Program.

| 11. Co: | st of | Issuance | and P | rofes | sional | ls: |
|---------|-------|----------|-------|-------|--------|-----|
|---------|-------|----------|-------|-------|--------|-----|

| | | MOUNT (to nearest \$) | FIRM NAME |
|-----------------------------------|--------------------|-----------------------|---------------------------------------|
| Financial Advisor Fees | \$ | 0 | |
| Legal Fees | \$ | 0 | |
| Bond Counsel | \$ | 0 | |
| Issuer's Counsel | \$ | <u> </u> | |
| Trustee's Counsel | \$ | | |
| Bank Counsel | \$ | 0 | |
| Disclosure Counsel | \$ <u> </u> | 0 | |
| Paying Agent Fees | ૂ કે | <u> </u> | <u> </u> |
| Registrar Fees | ₹— | | |
| Trustee Fees | ₹— | | |
| Remarketing Agent Fees | ₹— | | |
| Liquidity Fees | ੋਂ | | |
| Rating Agency Fees | ₹— | | |
| Credit Enhancement Fees | ₹— | | |
| Bank Closing Costs | ₹— | | · · · · · · · · · · · · · · · · · · · |
| Underwriter's Discount% | , | | |
| Take Down | ' e | 0 | |
| Management Fee | ~ ` ~ — | | |
| Risk Premium | š —— | 0 | |
| Underwriter's Counsel | ; — | | |
| Other expenses | <u> </u> | 0 | |
| Printing and Advertising Fees | š — | | · · · · · · · · · · · · · · · · · · · |
| Issuer/Administrator Program Fees | š | 0 | |
| Real Estate Fees | š — | ŏ | |
| Sponsorship/Referral Fee | <u>; —</u> | | |
| Other Costs | _ \$ | <u> </u> | |

(Pursuant to Tennessee Code Annotated Section 9-21-151)

| 12. Recurring Costs: | |
|--|---|
| No Recurring Costs | |
| AMOUNT : | FIRM NAME |
| Remarketing Agent Paying Agent / Registrar Trustee Liquidity / Credit Enhancement Escrow Agent Sponsorship / Program / Admin Other | |
| 42 Sindawa Barrana / 645 i 16 | |
| 13. Disclosure Document / Official Statement: None Prepared EMMA link Copy attached | ог |
| 14. Continuing Disclosure Obligations: Is there an existing continuing disclosure obligation related to the securing states a continuing disclosure obligation agreement related to this debut of yes to either question, date that disclosure is due | |
| 15. Written Debt Management Policy: | |
| Governing Body's approval date of the current version of the written de | bt management policy 11/14/2011 |
| Is the debt obligation in compliance with and clearly authorized under the | <u> </u> |
| 16. Written Derivative Management Policy: | |
| Governing Body's approval date of the current version of the written de | rivative management policy |
| Date of Letter of Compliance for derivative | water management policy |
| Is the derivative in compliance with and clearly authorized under the pol | icy? Yes No |
| 17. Submission of Report: | |
| To the Governing Body: on 11/09/2015 Copy to Director to OSLF: on | and presented at public meeting held on 11/09/2015 either by: |
| Mail to: 505 Deaderick Street, Suite 1600 James K. Polk State Office Building Nashville, TN 37243-1402 | Email to: <u>StateAndLocalFinance.PublicDebtForm@cot.tn.gov</u> |
| 18. Signatures: AUTHORIZED REPRESENTATIVE | PRFPARER |
| Name Jim Durrett - Dutter | Shannon Holt Bauve Box Hat |
| Title County Mayor | Assistant Director of Accounts and Budgets |
| Firm | |
| Email mayordurrett@mcgtn.net | sholt@mcgtn.net |
| Date <u>11/05/2015</u> | 11/05/2015 |

(Pursuant to Tennessee Code Annotated Section 9-21-151)

| 1. | Public Entity: |
|----------|--|
| | Name: Montgomery County, TN |
| | Address: 1 Millennium Plaza, Suite 205 |
| | Clarksville, TN 37040 |
| | Debt Issue Name: General Obligation Refunding and Improvement Bonds, Series 2015B |
| | If disclosing initially for a program, attach the form specified for updates, indicating the frequency required |
| 2. | Face Amount: \$ 20,360,000 |
| | Premium/Discount: \$ 1,377,036.35 |
| | |
| _ | |
| 3. | Interest Cost: 2.519061 % X Tax-exempt Taxable |
| | X TIC NIC |
| | Variable: Index plus basis points; or |
| | Variable: Remarketing Agent |
| | Other: |
| <u> </u> | |
| 4. | Debt Obligation: |
| | HTRAN HCON |
| | ☐BAN ☐GAN ☐GAN |
| | X BOND Loan Agreement Capital Lease |
| | If any of the notes listed above are issued pursuant to Title 9, Chapter 21, enclose a copy of the executed note |
| | with the filing with the Official State and Local Finance ("OSFL") |
| 5. | Ratings: |
| | Unrated |
| | Moody's Standard & Poor's AA+ Fitch |
| | |
| | |
| 6. | Purpose: |
| | BRILE DESCRIPTION |
| | X General Government 44.20% Acquistion of land, construction & improvement of county buildings |
| | Education % |
| | Utilities |
| | Other |
| | X Refunding/Renewal 55.80% Refunding 2007 Bonds |
| | |
| 7. | Security: |
| | X General Obligation General Obligation + Revenue/Tax |
| | Revenue Tax Increment Financing (TIF) |
| | Annual Appropriation (Capital Lease Only) Other (Describe): |
| | |
| 8. | Type of Sale: |
| 1 | X Competitive Public Sale Interfund Loan |
| | Negotiated Sale Loan Program |
| | |
| | Informal Bid |
| | |
| 9. | Informal Bid |

(Pursuant to Tennessee Code Annotated Section 9-21-151)

10. Maturity Dates, Amounts and Interest Rates*:

| | Section 1995 | |
|------|-----------------|--------|
| 2016 | \$ 50,000 | 3.00% |
| 2017 | \$ 100,000 | 3.00% |
| 2018 | \$ 1,020,000 | 5.00% |
| 2019 | \$ 1,075,000 | 5.00% |
| 2020 | \$ 1,280,000 | 5.00% |
| 2021 | \$ 1,300,000 | 5.00% |
| 2022 | \$ 1,460,000 | 5.00% |
| 2023 | \$ 1,470,000 | 5.00% |
| 2024 | \$ 1,480,000 | 3.00% |
| 2025 | \$ 1,770,000 | 2.00% |
| 2026 | \$ 1,580,000 | 2.125% |
| 2027 | \$ 1,570,000 | 2.375% |
| 2028 | \$ 1,565,000 | 3.00% |

| | wioint | Fall of the State |
|------|-----------------|-------------------|
| 2029 | \$ 585,000 | 3.00% |
| 2031 | \$ 1,225,000 | 3.00% |
| 2032 | \$ 645,000 | 3.00% |
| 2033 | \$ 685,000 | 3.00% |
| 2034 | \$ 740,000 | 3.125% |
| 2035 | \$ 760,000 | 3.125% |
| | | |
| | | |
| | | |
| | | |
| | | |
| | | |
| | | |

If (1) the debt has a final maturity of 31 or more years from the date of issuance, (2) principal repayment is delayed for two or more years, or (3) if debt service payments are not level throughout the retirement period, then a cumulative repayment schedule (grouped in 5 year increments out to 30 years) including this and all other entity debt secured by the same source MUST BE PREPARED AND ATTACHED. For purposes of this form, debt secured by an ad valorem tax pledge and debt secured by a dual ad valorem tax revenue pledge are secured by the same source. Also, debt secured by the same revenue stream, no matter what lien level, is considered secured by the same source.

*This section is not applicable to the Initial Report for Borrowing Program.

| 11. | Cost (| of | issuance | and | Pi | rof | ess | ional | ls: |
|-----|--------|----|----------|-----|----|-----|-----|-------|-----|
|-----|--------|----|----------|-----|----|-----|-----|-------|-----|

| No costs or professionals | | |
|-----------------------------------|----------------|------------------|
| | A | Mor '.T |
| | (roun | d to nearest \$) |
| Financial Advisor Fees | \$ | 38,845 |
| Legal Fees | | |
| Bond Counsel | \$ | 30,000 |
| Issuer's Counsel | | |
| Trustee's Counsel | | |
| Bank Counsel | | |
| Disclosure Counsel | | |
| Accounting Fees | \$ | 2,500 |
| Paying Agent Fees | \$ | 300 |
| Registrar Fees | - | |
| Trustee Fees | | |
| Remarketing Agent Fees | | |
| Liquidity Fees | | |
| Rating Agency Fees | \$ | 15,750 |
| Credit Enhancement Fees | | |
| Bank Closing Costs | | |
| Underwriter's Discount 0.848% | \$ | 172,693 |
| Take Down | - | |
| Management Fee | | |
| Risk Premium | | |
| Underwriter's Counsel | | |
| Other Expenses | | |
| Printing & Advertising Fees | \$ | 5,000 |
| Issuer/Administrator Program Fees | | |
| Escrow Bidding Agent | \$ | 3,700 |
| Escrow Agent Fee | \$ \$ \$ | 500 |
| Other Costs: Misc | \$ | 3,400 |
| TOTAL COSTS | \$ | 272,688 |

| Cumberla | nd Securities Company, Inc. |
|-------------|-----------------------------|
| | |
| Bass, Bern | y & Sims PLC |
| | |
| - | |
| | |
| Southern | & Newhouse, PC |
| US Bank | |
| | |
| | |
| | |
| | |
| Standard (| & Poor's |
| | |
| Fidelity Ca | pital Markets |
| | |
| | |
| | |
| | |
| D-1-1-Ch | A A WALL CHEED |
| Print Shot | o, MuniHub, CUSIP |
| Echo Fina | ncial Products LLC |
| U.S. Bank | |

If additional space is needed, attach additional sheet

(Pursuant to Tennessee Code Annotated Section 9-21-151)

| 12. Recurring Costs: | |
|---|--|
| No Recurring Costs | |
| | e te professional de la companya de |
| Remarketing Agent | |
| Paying Agent/Registrar \$ 300.00 | U.S. Bank |
| Trustee | |
| Liquidity/Credit Enhancement | |
| Escrow Agent | |
| Sponsorship/Program/Admin | |
| Other | |
| 13. Disclosure Document/Official Statement: | |
| None Prepared | · |
| | <u>/EP877447-EP679553-EP1081208.pdf</u> or |
| Copy Attached | |
| 14. Continuing Disclosure Obligations: | |
| Is there an existing continuing disclosure obligation related to | |
| Is there a continuing disclosure obligation agreement related | |
| If yes to either question, date that disclosure is due | 6/30/2015 |
| Name and title of person responsible for compliance | Cumberland Securities Company, Inc. |
| 15. Written Debt Management Policy: | |
| Governing Body's approval date of the current version of the written de | ebt management policy 11/14/2011 |
| Is the Debt obligation in compliance with and clearly authorize | |
| is the peat our Botton in compliance with and clearly audiona | ed dider die policy: |
| 16. Written Derivative Management Policy: | |
| X No Derivative | |
| Governing Body's approval date of the current version of the written de | rivative management policy |
| Date of Letter of Compliance for derivative | der the policy? |
| is the derivative in compliance with and clearly authorized ur | der the policy? |
| 17. Submission of Report: | |
| To the Governing Body: on 11/5/2015 and | presented at the public meeting held on 11/9/2015 |
| Copy to Director of OSLF: on 11/5/2015 eith | er by: |
| Mail to: | X Email to: |
| 505 Deaderick Street, Suite 1600 | StateAndLocalFinance, PublicDebtForm@cot.tn.gov |
| James K. Polk State Office Building Nashville, TN 37243-1402 | |
| | |
| 18. Signatures: | |
| | toronh Avene |
| Name | Joseph Ayres President |
| Title County Mayor Firm Montgomery County, Tennessee | Cumberland Securities Company, In |
| Email mayordurrett@mcgtn.net | joe.avres@cumberlandsecurities.com |
| Date 11/5/2015 | 5/15/2015 |
| | |

| | This Issue | | Total Debt Outsta | anding |
|------|----------------------------|---------|----------------------------|---------|
| Year | Cum. Principal Redeemed | % Total | Cum. Principal Redeemed | % Total |
| 1 | \$0.00 | 0.00% | \$24,554,049.00 | 7.03% |
| 5 | \$400,000.00 | 2.21% | \$128,720,804.00 | 36.86% |
| 10 | \$1,100,000.00 | 6.09% | \$266,064,836.00 | 76.19% |
| 15 | \$9,700,000.00 | 53.71% | \$340,141,266.00 | 97.40% |
| 20 | \$16,550,000.00 | 91.64% | \$347,716,266.00 | 99.57% |
| 25 | \$18,060,000.00 | 100.00% | \$349,226,266.00 | 100.00% |
| 30 | | | | |
| 35 | | | | |
| 40 | | | <u> </u> | |



MONTGOMERY COUNTY GOVERNMENT, TN YEAR-TO-DATE BUDGET REPORT



P 1 glytdbud

FOR 2016 04

11/03/2015 12:54 mlopez

| | ORIGINAL ESTIM REV | ESTIM REV ADJSTMTS | REVISED EST REV | ACTUAL YTD REVENUE | REMAINING REVENUE | PCT |
|---|-----------------------|-----------------------|--------------------|------------------------|--|----------------|
| .01 COUNTY GENERAL | _ | | | | | |
| 0110 CURRENT PROPERTY TAX | -43,423,000 | 0 | -43,423,000 | .00 | -43,423,000.00 | .0% |
| 0120 TRUSTER'S COLLECTIONS - PYR | -1.300.000 | 0 | -1,300,000 | -283,672.98 | -1,016,327.02 -25,999.54 -210,092.99 -26 -521,686.63 -759,740.93 -1,017,024.54 -309,338.11 -57,517.60 -873,668.17 -115,000.00 -328,004.16 -2,122.97 -26,331.00 -2,513.00 -19,119.00 65,826.70 -750.00 26,178.70 -5,853.05 -13,707.28 -2,634.25 -30,255.00 -14,028.00 -7,638.89 -4,436.20 -90,239.51 -664.50 | 21.8% |
| 0125 TRUSTEE COLLECTIONS - BANKRUP | -30,000 -300,000 | 0 | -30,000 | -4,000.46 | -25,999.54 | 13.3% |
| 0140 INTEREST & PENALTY | -300,000 | 0 | -300,000 | -89,907.01 | -210,092.99 | 30.0% |
| 0161 PMTS IN LIEU OF TAXES - T.V.A | -763 | 0 | | -762.74 | 26 | 100.0% |
| 0162 PMTS IN LIEU OF TAXES -UTILIT | -1,030,000 | Ō | -1,030,000 | -508,313.37 | -521,686.63 | 49.4% |
| 0163 PMTS IN LIEU OF TAXES - OTHER | -768,465 | 0 | | -8,724.07 | -759,740.93 | 1.1% |
| 10220 HOTEL/MOTEL TAX | -1,500,000 | 0 | -1,500,000 | -482,975.46 | -1,017,024.54 | 32.2% 23.1% |
| 0250 LITIGATION TAX - GENERAL | -402,000 | 0 | -402,000 | -92,661.89 | -309,338.II 52 517 60 | 23.1% |
| 10260 LITIGATION TAX-SPECIAL PURPOS | -75,000 | 0 | -75,000 | -17,482.40 | -5/,51/.0U -073 660 17 | 12.6 |
| 10270 BUSINESS TAX | -1,000,000 | 0 | -1,000,000 | -126,331.83 | -0/3,000.1/ -11E 000 00 | .01 |
| 0320 BANK EXCISE TAX | -115,000 | 0 | -115,000 | .00 | -115,000.00 | 21.9 |
| 0330 WHOLESALE BEER TAX | -420,000 | Ů, | -420,000 | -91,995.84 -877.03 | -2 122 67 | 29.21 |
| 0350 INTERSTATE TELECOMMUNICATIONS | -3,000 | v | -3,000 | -8,669.00 | -26 331 00 | 24.81 |
| 1120 ANIMAL REGISTRATION | -35,000 | Ü | -35,000 -4,500 | -8,669.00 -1,987.00 | -2.513.00 | 44.21 |
| 1130 ANIMAL VACCINATION | -4,500 | V | -200,000 | -70,881.00 | -129,119,00 | 35.41 |
| 11140 CABLE TV FRANCHISE | -200,000 | ŭ | -350,000 | -415,826.70 | 65,826,70 | 118.8 |
| 11520 BUILDING PERMITS | -350,000 | 0 | -8,000 | -7,250.00 | -750.00 | 90.61 |
| 11540 PLUMBING PERMITS | -6,000 E6,000 | 0 | -56,000 | -82,178.70 | 26.178.70 | 146.79 |
| 11590 OTHER PERMITS | -56,000 | Ŏ | -6,500 | -646.95 | -5.853.05 | 10.09 |
| 12110 FINES | -24 000 | ŏ | -24,000 | -10,292.72 | -13,707,28 | 42.91 |
| 12120 OFFICERS COSTS | -3 000 | Õ | -3,000 | -365.75 | -2,634.25 | 12.2 |
| 12141 DRUG COURT FEES | -3,000 | ő | -30,255 | .00 | -30,255.00 | .09 |
| 12150 DATE PRES CIRCUIT COURT | -16 250 | ő | -16,250 | -2,222,00 | -14,028.00 | 13.78 |
| 2190 DATA ENIKI FEED -CIRCUII COOK | -9.000 | ŏ | -9,000 | -2,222.00 -1,361.11 | -7,638.89 | 15.19 |
| 12191 COOKIROOM BECORIII - CIRCOII | -5,000 | ŏ | -5,000 | -563.80 | -4,436.20 | 11.39 |
| 2192 CIRCUII COURI VICIIMO ADODDO | -115,000 | Ŏ | -115,000 | -24,760.49 | -90,239.51 | 21.5 |
| 2210 FINES _ LITTERTING | -750 | Ŏ | -750 | -85.50 | -664.50 | 11.4 |
| 2220 OFFICERS COSTS | -183,000 | Ó | -183,000 | -52,370.49 | 250,025.02 | |
| 12320 OFFICERS COOLD | -1,000 | 0 | -1,000 | -81.00 | -919.00 | 8.1 |
| 12341 DRUG COURT FEES | -20,000 | | -20,000 | -5,083.45 | -14,916.55 | 25.49 |
| 2342 VETERANS TREATMENT COURT FEES | 0 | 0 | 0 | -997.50 | 997.50 | 100.0 |
| 10125 TRUSTEE COLLECTIONS - BANKRUP 10140 INTEREST & PENALTY 10161 PMTS IN LIEU OF TAXES - T.V.A 10162 PMTS IN LIEU OF TAXES - UTILIT 10163 PMTS IN LIEU OF TAXES - OTHER 10220 HOTEL/MOTEL TAX 10250 LITIGATION TAX - GENERAL 10260 LITIGATION TAX-SPECIAL PURPOS 10270 BUSINESS TAX 10320 BANK EXCISE TAX 10330 WHOLESALE BEER TAX 10330 WHOLESALE BEER TAX 1120 ANIMAL REGISTRATION 11130 ANIMAL VACCINATION 11140 CABLE TV FRANCHISE 11520 BUILDING PERMITS 11540 PLUMBING PERMITS 11590 OTHER PERMITS 12110 FINES 12110 FINES 12121 OFFICERS COSTS 12141 DRUG COURT FEES 12150 JAIL FEES CIRCUIT COURT 12190 DATA ENTRY FEES -CIRCUIT COUR 12191 COURTROOM SECURITY - CIRCUIT 12192 CIRCUIT COURT VICTIMS ASSESS 12310 FINES 12310 FINES 12311 FINES - LITTERING 12320 OFFICERS COSTS 12330 GAME & FISH FINES 12341 DRUG COURT FEES 12342 VETERANS TREATMENT COURT FEES 12342 VETERANS TREATMENT COURT FEES 123430 DATA ENTRY FEE GENERAL SESSIONS 12380 DUI TREATMENT FINES 12390 DATA ENTRY FEE GENERAL SESSIONS 12390 DATA ENTRY FEE GENERAL SESSIONS 12390 DATA ENTRY FEE GENERAL SESSIONS 12390 DATA ENTRY FEE GENERAL SESS | -280,000 | 0 | -280,000 | -62,585.15 | -217,414.85 | 22.4 |
| 2380 DUI TREATMENT FINES | -30,000 | 0 | -30,000 | -5,177.15 | -24,822.85 | 17.3 |
| 12390 DATA ENTRY FEE-GENERAL SESS | -48,500 | 0 | -48,500 | -12,729.51 | -35,770.49 | 26.2 |
| 2392 GEN SESSIONS VICTIM ASSESSMNT | -67,000 | 0 | -67,000 | -14,585.75 | -52,414.25 | 21.8 |
| 2410 FINES | 0 | 0 | 0 | -86.45 | 86.45 | |
| 2420 OFFICERS COSTS | -2,000 | 0 | -2,000 | -3,268.95 | 1,268.95 | 163.4 |
| 42450 JATI FRES | -30,000 | 0 | -30,000 | -10,336.91 | -19,663.09 | 34.59 |



11/03/2015 12:54 mlopez

MONTGOMERY COUNTY GOVERNMENT, TN YEAR-TO-DATE BUDGET REPORT P 2 glytdbud

| 42490 DATA ENTRY FEE-JUVENILE COURT 42520 OFFICERS COSTS 42530 DATA ENTRY FEE -CHANCERY COUR 42610 FINES 42641 DRUG COURT FEES 42900 OTHER FINES/FORFEITURE/PENALT 42990 OTHER FINES/FORFEITURE/PENALT 42990 OTHER FINES/FORFEITS/PENALTIE 43140 ZONING STUDIES 43140 ZONING STUDIES 43190 OTHER GENERAL SERVICE CHARGES 43340 RECREATION FEES 43365 ARCHIVE & RECORD MANAGEMENT 43366 GREENBELT LATE APPLICATION FE 43370 TELEPHONE COMMISSIONS 43380 VENDING MACHINE COLLECTIONS 43391 DATA PROCESSING FEES -REGISTE 43393 PROBATION FEES 43394 DATA PROCESSING FEES - SHERIF 43395 SEXUAL OFFENDER FEE - SHERIFF 43395 SEXUAL OFFENDER FEE - SHERIFF 43396 DATA PROCESSING FEES-COUNTY CL 43990 OTHER CHARGES FOR SERVICES 44110 INTEREST EARNED 44120 LEASE/RENTALS 44140 SALE OF MAPS 44170 MISCELLANEOUS REFUNDS 44530 SALE OF EQUIPMENT 44570 CONTRIBUTIONS & GIFTS 44990 OTHER LOCAL REVENUES 45510 COUNTY CLERK 45520 CIRCUIT COURT CLERK 45540 GENERAL SESSIONS COURT CLERK 45550 TLERK & MASTER 45560 JUVENILE COURT CLERK 45550 SHERIFF 45610 TRUSTEE 46110 JUVENILE SERVICES PROGRAM 46210 LAW ENFORCEMENT TRAINING PROG 46390 OTHER HEALTH & WELFARE GRANT 46430 LITTER PROGRAM 46810 FLOOD CONTROL 46830 BEER TAX 46835 VEHICLE CERTIFICATE OF TITLE | ORIGINAL ESTIM REV | ESTIM REV ADJSTMTS | REVISED EST REV | ACTUAL YTD REVENUE | remaining Revenue | PCT COLL |
|---|-----------------------|-----------------------|--------------------|-----------------------|----------------------|-------------|
| 42490 DATA ENTRY FEE-JUVENILE COURT | 0 | 0 | 0 | -17,521.85 | 17.521.85 | 100.0% |
| 42520 OFFICERS COSTS | -30,000 | 0 | -30,000 | -10,174.45 | -19,825.55 | 33.9% |
| 42530 DATA ENTRY FEE -CHANCERY COUR | -3,000 | 0 | -3,000 | -1,532.00 | -1,468.00 | 51.1% |
| 42610 FINES | -2,500 | 0 | -2,500 | -237.50 | -2,262.50 | 9.5% |
| 42641 DRUG COURT FEES | -20,000 | 0 | -20,000 | -6,910.00 | -13,090.00 | 34.6% |
| 42900 OTHER FINES/FORFEITURE/PENALT | -400 | 0 | -400 | .00 | -400.00 | .0% |
| 42990 OTHER FINES/FORFEITS/PENALTIE | -3,500 | 0 | -3,500 | -650.00 | -2,850.00 | 18.6% |
| 43120 PATIENT CHARGES | -5,300,000 | 0 | -5,300,000 | -1,917,256.53 | -3,382,743.47 | 36.2% |
| 43140 ZONING STUDIES | -4,500 | 0 | -4,500 | -2,000.00 | -2,500.00 | 44.4% |
| 43190 OTHER GENERAL SERVICE CHARGES | -50,000 | 0 | -50,000 | -18,231.09 | -31,768.91 | 36.5% |
| 43340 RECREATION FEES | -6,000 | 0 | -6,000 | -4,482.00 | -1,518.00 | 74.7% |
| 43350 COPY FEES | -5,950 | 0 | -5,950 | -15,262.57 | 9,312.57 | 256.5% |
| 43365 ARCHIVE & RECORD MANAGEMENT | -388,050 | 0 | -388,050 | -112,626.87 | -275,423.13 | 29.0% |
| 43366 GREENBELT LATE APPLICATION FE | -300 | 0 | -300 | .00 | -300.00 | .0% |
| 43370 TELEPHONE COMMISSIONS | -105,000 | 0 | -105,000 | -29,767.27 | -75,232.73 | 28.3% |
| 43380 VENDING MACHINE COLLECTIONS | -55,000 | 0 | -55,000 | -23,845.11 | -31,154.89 | 43.4% |
| 43392 DATA PROCESSING FEES -REGISTE | -75,000 | 0 | -75,000 | -19,722.00 | ~55,278.00 | 26.3% |
| 43393 PROBATION FEES | -27,000 | 0 | -27,000 | -4,355.00 | -22,645.00 | 16.1% |
| 43394 DATA PROCESSING FEES - SHERIF | -30,000 | 0 | -30,000 | -1,965.87 | -28,034.13 | 6.61 |
| 43395 SEXUAL OFFENDER FEE - SHERIFF | -12,000 | 0 | -12,000 | -2,200.00 | -9,800.00 | 18.3% |
| 43396 DATA PROCESSING FEE-COUNTY CL | -12,000 | 0 | -12,000 | -2,961.00 | -9,039.00 | 24.7 |
| 43990 OTHER CHARGES FOR SERVICES | -4,200 | 0 | -4,200 | -1,917.00 | -2,283.00 | 45.6% |
| 44110 INTEREST KARNED | -600,000 | 0 | -600,000 | -49,405.80 | -550,594.20 | 8.2% |
| 44120 LEASE/RENTALS | -580,658 | 0 | -580,658 | -191,842.32 | -388,815.68 | 33.0% |
| 44140 SALE OF MAPS | -1,000 | 0 | -1,000 | -349.31 | -650.69 | 34.9% |
| 44170 MISCELLANEOUS REFUNDS | -215,588 | -5,015 | -220,603 | -65,624.90 | -154,978.10 | 29.7% |
| 44530 SALE OF EQUIPMENT | 0 | 0 | 0 | -2,253.26 | 2,253.26 | 100.0% |
| 44570 CONTRIBUTIONS & GIFTS | -9,688 | 0 | -9,688 | .00 | -9,688.00 | .0% |
| 44990 OTHER LOCAL REVENUES | -694,455 | 0 | -694,455 | -214,752.78 | -479,702.22 | 30.9% |
| 45510 COUNTY CLERK | -1,500,000 | 0 | -1,500,000 | -395,193.32 | -1,104,806.68 | 26.3% |
| 45520 CIRCUIT COURT CLERK | -985,000 | 0 | -985,000 | -139,964.97 | -845,035.03 | 14.2% |
| 45540 GENERAL SESSIONS COURT CLERK | -1,390,000 | 0 | -1,390,000 | -311,061.06 | -1,078,938.94 | 22.4% |
| 45550 CLERK & MASTER | -360,000 | 0 | -360,000 | -111,745.48 | -248,254.52 | 31.0% |
| 45560 JUVENILE COURT CLERK | 0 | 0 | 0 | -46,060.77 | 46,060.77 | 100.0% |
| 45580 REGISTER | -1,000,000 | 0 | -1,000,000 | -289,511.53 | -710,488.47 | 29.0* |
| 45590 SHERIFF | -33,000 | 0 | -33,000 | -6,942.77 | -26,057.23 | 21.0% |
| 45610 TRUSTER | -3,000,000 | 0 | -3,000,000 | -418,397.25 | -2,581,602.75 | 13.9% |
| 46110 JUVENILE SERVICES PROGRAM | -96,000 | -493,011 | -589,011 | -116,468.88 | -472,542.12 | 19.8% |
| 46210 LAW ENFORCEMENT TRAINING PROG | -62,400 | 0 | -62,400 | .00 | -62,400.00 | .0% |
| 46390 OTHER HEALTH & WELFARE GRANT | . 0 | -2,500 | -2,500 | .00 | -2,500.00 | .04 |
| 46430 LITTER PROGRAM | -82, <u>7</u> 00 | 12,100 | -70,600 | -14,463.60 | -56,136.40 | 20.5% |
| 468IU FLOOD CONTROL | -330 | 0 | -330 | .00 | -330.00 | .0% |
| 4683U BEEK TAX | -17,500 | 0 | -17,500 | -9,859.32 | -7,640.68 | 56.3% |
| 40835 VEHICLE CERTIFICATE OF TITLE | -21,000 | 0 | -21,000 | -4,409.90 | -16,590.10 | 21.0% |
| | | | | | | |



11/03/2015 12:54 mlopex

MONTGOMERY COUNTY GOVERNMENT, TN YEAR-TO-DATE BUDGET REPORT



P 3 glytábud

FOR 2016 04

| | ORIGINAL ESTIM REV | ADJSTMTS | revised Est rev | ACTUAL YTD REVENUE | REMAINING REVENUE | COLL |
|--|---|---|---|--|--|--|
| 46840 ALCOHOLIC BEVERAGE TAX | -200,000 -1,676,247 | 0 | -200,000 | -60,321.17 | -139,678.83 | 30.2% |
| 16851 STATE REVENUE SHARING - T.V.A | -1,676,247 | 0 | -1,676,247 | .00 | -1,676,247.00 | .0% |
| 16880 BOARD OF JURORS | -5,000 | 0 | -5,000 | .00 | -5,000.00 | .0% |
| 16890 PRISONER TRANSPORTATION | -22,000 | 0 | -22,000 | -2,104.81 | -19,895.19 | 9.6% |
| 6915 CONTRACTED PRISONER BOARDING | -1,380,000 | 0 | -1,380,000 | -274,871.00 | -1,105,129.00 | 19.9 |
| 6960 REGISTRAR'S SALARY SUPPLEMENT | -15,164 | 0 | -15,164 | -3,791.00 | -11,373.00 -2,675,204.55 | 25.01 19.41 |
| 6980 OTHER STATE GRANTS 6990 OTHER STATE REVENUES | -3,319,002 -27,000 | 0 | -3,319,002 -27,000 | -643,797.45 -7.947.73 | -2,675,204.35 | 29.41 |
| | | -18,820 | -18,820 | -7,347.73 | -18,820.00 | .09 |
| 7114 USDA - OTHER 7235 HOMELAND SECURITY GRANTS | -74,350 | -114,187 | | | -188,537.00 | . 01 |
| 7233 HOMELAND SECORTIT GRANTS 7590 OTHER FEDERAL THROUGH STATE | -11-000 | -206,422 | -217,422 | -36,551.28 | -180,871.16 | 16.8 |
| 7700 ASSET FORFEITURE FUNDS | -11,000 -2,000 | 0 | -2,000 | .00 | -2,000.00 | . 01 |
| 7990 OTHER DIRECT FEDERAL REVENUE | -20,000 | Ŏ | -20,000 | -35,260.35 | 15,260.35 | 176.3 |
| 8110 PRISONER BOARD | | Ō | 0 | -156.99 | 156.99 | 100.09 |
| 8130 CONTRIBUTIONS | -132,000 | -85,000 | -217,000 | -22,428.32 | -194,571.68 | 10.3 |
| 8610 DONATIONS | -49,660 | -125,000 | -174,660 | -161,675.05 | -12,984.95 | 92.6 |
| 9700 INSURANCE RECOVERY | -8,500 | 0 | -8,500 | -6,287.21 | -2,212.79 | 74.0 |
| 9800 OPERATING TRANSFERS | -351,164 | -174,514 | -525,678 | .00 | -525,678.00 | . 0 |
| momat column courts | 75 060 700 | 1 212 260 | 77 101 150 | -8,339,215.80 | -68,841,942.64 | 10.89 |
| TOTAL COUNTY GENERAL | -13,300,103 | -1,212,309 | -//,101,130 | 0,333,213.00 | -00,041,342.04 | 10.03 |
| TOTAL COUNTY GENERAL | - 13,300,103 | -1,212,369 | -//,161,156 | 0,335,213.00 | -00,011,312.01 | 10.8% |
| 31 GENERAL ROADS | | -1,212,369 | . , | | | . 01 |
| 31 GENERAL ROADS | | -1,212,369 | -3,934,020 | .00 | -3,934,020.00 | |
| 31 GENERAL ROADS 0110 CURRENT PROPERTY TAX 0120 TRUSTEE'S COLLECTIONS - PYR | -3,934,020 -108,000 -1,309 | -1,212,369 0 0 | . , | | -3,934,020.00 -71,830.48 -796.69 | . 0: |
| 31 GENERAL ROADS 0110 CURRENT PROPERTY TAX 0120 TRUSTEE'S COLLECTIONS - PYR 0125 TRUSTEE COLLECTIONS - BANKRUP | -3,934,020 -108,000 -1,309 | 0 0 | -3,934,020 -108,000 | .00 -36,169.52 | -3,934,020.00 -71,830.48 -796.69 | .0 33.5 39.1 |
| 31 GENERAL ROADS 0110 CURRENT PROPERTY TAX 0120 TRUSTEE'S COLLECTIONS - PYR 0125 TRUSTEE COLLECTIONS - BANKRUP 0140 INTEREST & PENALTY | -3,934,020 -108,000 -1,309 | 0 0 | -3,934,020 -108,000 -1,309 | .00 -36,169.52 -512.31 | -3,934,020.00 -71,830.48 -796.69 -13,463.89 -89,109.32 | .0 33.5 39.1 46.1 10.9 |
| 31 GENERAL ROADS 2110 CURRENT PROPERTY TAX 2120 TRUSTEE'S COLLECTIONS - PYR 2125 TRUSTEE COLLECTIONS - BANKRUP 2140 INTEREST & PENALTY 2170 BUSINESS TAX | -3,934,020 -108,000 -1,309 -25,000 -100,000 -202,020 | 0 0 | -3,934,020 -108,000 -1,309 -25,000 -100,000 -202,020 | .00 -36,169.52 -512.31 -11,536.11 -10,890.68 -65,763.09 | -3,934,020.00 -71,830.48 -796.69 -13,463.89 -89,109.32 -136,256.91 | .0 33.5 39.1 46.1 10.9 32.6 |
| 0110 CURRENT PROPERTY TAX 0120 TRUSTEE'S COLLECTIONS - PYR 0125 TRUSTEE COLLECTIONS - BANKRUP 0140 INTEREST & PENALTY 0270 BUSINESS TAX 0280 MINERAL SEVERANCE TAX | -3,934,020 -108,000 -1,309 -25,000 -100,000 -202,020 -9,000 | 0 0 0 0 0 | -3,934,020 -108,000 -1,309 -25,000 -100,000 -202,020 -9,000 | .00 -36,169.52 -512.31 -11,536.11 -10,890.68 -65,763.09 | -3,934,020.00 -71,830.48 -796.69 -13,463.89 -89,109.32 -136,256.91 -9,000.00 | .0 33.5 39.1 46.1 10.9 32.6 |
| 31 GENERAL ROADS 0110 CURRENT PROPERTY TAX 0120 TRUSTEE'S COLLECTIONS - PYR 0125 TRUSTEE COLLECTIONS - BANKRUP 0140 INTEREST & PENALTY 0270 BUSINESS TAX 0280 MINERAL SEVERANCE TAX 0320 BANK EXCISE TAX 4135 SALE OF GASOLINE | -3,934,020 -108,000 -1,309 -25,000 -100,000 -202,020 -9,000 | 0 0 0 0 0 | -3,934,020 -108,000 -1,309 -25,000 -100,000 -202,020 -9,000 -60,660 | .00 -36,169.52 -512.31 -11,536.11 -10,890.68 -65,763.09 -00 -4,467.85 | -3,934,020.00 -71,830.48 -796.69 -13,463.89 -89,109.32 -136,256.91 -9,000.00 -56,192.15 | .0 33.5 39.1 46.1 10.9 32.6 .0 7.4 |
| 0110 CURRENT PROPERTY TAX 0120 TRUSTEE'S COLLECTIONS - PYR 0125 TRUSTEE COLLECTIONS - BANKRUP 0140 INTEREST & PENALTY 0270 BUSINESS TAX 0280 MINERAL SEVERANCE TAX 0320 BANK EXCISE TAX 4135 SALE OF GASOLINE | -3,934,020 -108,000 -1,309 -25,000 -100,000 -202,020 -9,000 | 0 0 0 0 0 | -3,934,020 -108,000 -1,309 -25,000 -100,000 -202,020 -9,000 -60,660 -26,000 | .00 -36,169.52 -512.31 -11,536.11 -10,890.68 -65,763.09 .00 -4,467.85 -1,944.72 | -3,934,020.00 -71,830.48 -796.69 -13,463.89 -89,109.32 -136,256.91 -9,000.00 -56,192.15 -24,055.28 | .0 33.5 39.1 46.1 10.9 32.6 .0 7.4 |
| 31 GENERAL ROADS 0110 CURRENT PROPERTY TAX 0120 TRUSTEE'S COLLECTIONS - PYR 0125 TRUSTEE COLLECTIONS - BANKRUP 0140 INTEREST & PENALTY 0270 BUSINESS TAX 0280 MINERAL SEVERANCE TAX 0320 BANK EXCISE TAX 4135 SALE OF GASOLINE | -3,934,020 -108,000 -1,309 -25,000 -100,000 -202,020 -9,000 | 0 0 0 0 0 | -3,934,020 -108,000 -1,309 -25,000 -100,000 -202,020 -9,000 -60,660 -26,000 -422,164 | .00 -36,169.52 -512.31 -11,536.11 -10,890.68 -65,763.09 .00 -4,467.85 -1,944.72 -203,698.84 | -3,934,020.00 -71,830.48 -796.69 -13,463.89 -89,109.32 -136,256.91 -9,000.00 -56,192.15 -24,055.28 -218,465.16 | .0 33.5 39.1 46.1 10.9 32.6 7.4 7.4 7.4 |
| 0110 CURRENT PROPERTY TAX 0120 TRUSTEE'S COLLECTIONS - PYR 0125 TRUSTEE COLLECTIONS - BANKRUP 0140 INTEREST & PENALTY 0270 BUSINESS TAX 0280 MINERAL SEVERANCE TAX 0320 BANK EXCISE TAX 4135 SALE OF GASOLINE 4170 MISCELLANEOUS REFUNDS 6420 STATE AID PROGRAM 6920 GASOLINE & MOTOR FUEL TAX | -3,934,020 -108,000 -1,309 -25,000 -100,000 -202,020 -9,000 -60,660 -26,000 -422,164 -2,882,994 | 0 0 0 0 0 0 0 | -3,934,020 -108,000 -1,309 -25,000 -100,000 -202,020 -9,000 -60,660 -26,000 -422,164 -2,882,994 | .00 -36,169.52 -512.31 -11,536.11 -10,890.68 -65,763.09 .00 -4,467.85 -1,944.72 -203,698.84 -787,420.22 | -3,934,020.00 -71,830.48 -796.69 -13,463.89 -89,109.32 -136,256.91 -9,000.00 -56,192.15 -24,055.28 -218,465.16 -2,095,573.78 | .0 33.5 39.1 46.1 10.9 32.6 7.4 7.5 48.3 |
| 31 GENERAL ROADS 0110 CURRENT PROPERTY TAX 0120 TRUSTEE'S COLLECTIONS - PYR 0125 TRUSTEE COLLECTIONS - BANKRUP 0140 INTEREST & PENALTY 0270 BUSINESS TAX 0320 BANK EXCISE TAX 4135 SALE OF GASOLINE 4170 MISCELLANEOUS REFUNDS 6420 STATE AID PROGRAM 6920 GASOLINE & MOTOR FUEL TAX 6930 PETROLEUM SPECIAL TAX | -3,934,020 -108,000 -1,309 -25,000 -100,000 -202,020 -9,000 -60,660 -26,000 -422,164 -2,882,994 -124,345 | 000000000000000000000000000000000000000 | -3,934,020 -108,000 -1,309 -25,000 -100,000 -202,020 -9,000 -60,660 -26,000 -422,164 -2,882,994 -124,345 | .00 -36,169.52 -512.31 -11,536.11 -10,890.68 -65,763.09 -4,467.85 -1,944.72 -203,698.84 -787,420.22 -31,086.12 | -3,934,020.00 -71,830.48 -796.69 -13,463.89 -89,109.32 -136,256.91 -9,000.00 -56,192.15 -24,055.28 -218,465.16 -2,095,573.78 -93,258.88 | .0 33.5 39.1 10.9 32.6 7.4 7.5 48.3 27.0 |
| 31 GENERAL ROADS 0110 CURRENT PROPERTY TAX 0120 TRUSTEE'S COLLECTIONS - PYR 0125 TRUSTEE COLLECTIONS - BANKRUP 0140 INTEREST & PENALTY 0270 BUSINESS TAX 0280 MINERAL SEVERANCE TAX 0320 BANK EXCISE TAX | -3,934,020 -108,000 -1,309 -25,000 -100,000 -202,020 -9,000 -60,660 -26,000 -422,164 -2,882,994 | 0 0 0 0 0 0 0 | -3,934,020 -108,000 -1,309 -25,000 -100,000 -202,020 -9,000 -60,660 -26,000 -422,164 -2,882,994 | .00 -36,169.52 -512.31 -11,536.11 -10,890.68 -65,763.09 .00 -4,467.85 -1,944.72 -203,698.84 -787,420.22 | -3,934,020.00 -71,830.48 -796.69 -13,463.89 -89,109.32 -136,256.91 -9,000.00 -56,192.15 -24,055.28 -218,465.16 -2,095,573.78 -93,258.88 -25,000.00 | .0 33.5 39.1 46.1 10.9 32.6 7.4 7.5 48.3 |

151 DEBT SERVICE



11/03/2015 12:54 mlopez MONTGOMERY COUNTY GOVERNMENT, TN YEAR-TO-DATE BUDGET REPORT

P 4 glytábud

| | adjst m ts | est rev | REVENUE | REVENUE | COLL |
|--------------------------|--|--|---|---|--|
| | | | | | |
| -25,777,000 | | -25,777,000 | .00 | -25,777,000.00 | . 03 |
| PYR -1,200,000 | _ | | -297,239.43 | -902,760.57 | 24.8 |
| U TURAN AAA ARC- | 0 | | | 4,4/4.33 _103 3E3 04 | 100.0 34.6 |
| -260,000 1 | 0 | | | 1 205 305 70 | 100.0 |
| -300 000 | ň | -300 000 | | -217 093 60 | 27.6 |
| H -300,000 | Ö | | | -217,055.00 -208 968 59 | 30.3 |
| -75.000 | ň | | -10.890.68 | -64.109.32 | 14.5 |
| -820.000 | ŏ | | -344.733.00 | | 42.0 |
| -75,000 | Ŏ | | | -75.000.00 | .0 |
| -350,000 | Ŏ | -350,000 | -109 581 42 | -240,418,58 | 31.3 |
| -90,000 | Ō | | -44,966.74 | -45,033.26 | 50.0 |
| -153,750 | Ō | | .00 | -153,750.00 | .0 |
| -29,420,750 | 0 | -29,420,750 | -2,367,754.36 | -27,052,995.64 | 8.0 |
| -2,159,040 | 0 | -2,159,040 | .00 | -2,159,040.00 | . 0 |
| PYR -45,000 | Ö | -45,000 | -19,711.72 | -25,288.28 | 43.8 |
| | 0 | · 0 | -234.50 | 234.50 | 100.0 |
| -11,000 | 0 | -11,000 | -4,900.38 | -6,099.62 | 44.5 |
| -4,500 | 0 | -4,500 | .00 | -4,500.00 | .0 |
| 0 | 0 | 0 | -3,029.90 | 3,029.90 | |
| | 0 | 0 | 01 | .01 | 100.0 |
| ATB 0 | -5,003,913 | -5,003,913 | -46,095.56 | -4,957,817.42 | 9 |
| 0 | -1,196,713 | -1,196,713 | -738,685.50 | 430,027.10 | 61.7 |
| 0 | -1,840 | -1,040 | -1,037.74 | | |
| 4 405 000 | -19,026,941 | | .00 | | . 0 |
| -4,425,000 | 275 220 | | | -4,425,000.00 | .0 |
| U | -275,000 | -275,000 | .00 | -275,000.00 | . 0 |
| -6,644,540 | -25,504,407 | -32,148,947 | -814,497.09 | -31,334,449.59 | 2.5 |
| | | | | | |
| -840,000 | 0 | -840,000 | .00 | -840,000.00 | . 0 |
| ON -840,000 | 0 | -840,000 | .00 | -840,000.00 | . 0 |
| GRAND TOTAL -120,794,591 | -26,716,776- | -147,511,367 | -12,675,880.90 | -134,835,486.22 | 8.6 |
| | NKRUP -280,000 -300,000 -300,000 -75,000 -820,000 -75,000 -350,000 -90,000 -153,750 -29,420,750 PYR -45,000 -4,500 ATE -2,159,040 -45,000 -4,500 -4,425,000 -4,425,000 -6,644,540 -840,000 RATE -840,000 -840,000 GRAND TOTAL -120,794,591 | NKRUP -280,000 -300,000 -300,000 -75,000 -820,000 -75,000 -820,000 -75,000 -350,000 -90,000 -153,750 -29,420,750 -2,159,040 -4,500 0 -1,000 -1,196,713 0 -1,196,713 0 -1,196,713 0 -1,196,713 0 -1,196,713 0 -1,196,713 0 -1,196,713 0 -1,196,713 0 -1,196,713 0 -1,196,713 0 -1,196,713 0 -1,196,713 0 -1,26,941 -4,425,000 -275,000 -6,644,540 -25,504,407 | NKRUP -280,000 0 -280,000 1 -300,000 0 -300,000 -75,000 0 -75,000 -820,000 0 -75,000 | NKRUP -280,000 -280,000 -280,000 -280,000 -1,285,385.79 -300,000 0 -300,000 -82,906.40 H -300,000 0 -300,000 -91,031.41 -75,000 0 -75,000 -10,890.68 -820,000 -350,000 -75,000 -350,000 -350,000 -350,000 -350,000 -350,000 -350,000 -350,000 -350,000 -350,000 -350,000 -350,000 -44,966.74 -153,750 0 -29,420,750 -29,420,750 0 -29,420,750 -2,367,754.36 PYR -45,000 0 -45,000 -4,500 0 -4,500 0 -3,029,90 0 -4,500 -1,196,713 -1,840 -1,840 -4,425,000 0 -275,000 -275,000 -275,000 0 -4,425,000 0 -4,425,000 0 -4,425,000 0 -275,000 -275,000 -275,000 -275,000 -275,000 -275,000 -275,000 0 -4,425,000 0 -4,425,000 0 -4,425,000 0 -275,000 -275,000 -275,000 -2840,000 0 -840,000 0 -840,000 0 -814,497.09 | NKRUP -280,000 0 -280,000 -280,000 0 -280,000 0 -300,000 -310,800 -350,000 -35 |

MONTGOMERY COUNTY GOVERNMENT, TN YEAR-TO-DATE BUDGET REPORT



P 5 glytdbud

REPORT OPTIONS


| Sequence 1 Sequence 2 Sequence 3 Sequence 4 Report title YEAR-TO-DAT | | Y Y N N | Page Break N N N N | |
|--|--|---|--------------------------------|---|
| | only: Y r Short des L account: 1 : N o bal accts isition amo es-Version e as credit e budgets a Balance: N l detail: N Per: 2016/ /Per: 2016/ et entries: liq entries or PO #: J t option: 1 tional JE c udget Rollu ew: D | cription Y unt: Y headings Y s zero: 1 4 Y Y omments: | : F : Y N | Year/Period: 2016/ 4 Print MTD Version: N Roll projects to object: N Carry forward code: 1 |

Find Criteria
Field Name Field Value

Fund 101 | 131 | 151 | 171 | 266
Department
Program
Function

Fund
Department
Program
Function
Object
Project
Character code
Account type
Account status

Revenue



MONTGOMERY COUNTY GOVERNMENT, TN YEAR-TO-DATE BUDGET REPORT



P 1 glytdbud


| 101 COUNTY GENERAL 11100 COUNTY COMMISSION 11210 BOARD OF EQUALIZATION 11220 BEER BOARD 11240 OTHER BOARDS & COMMITTES 11310 HUMAN RESOURCES 11310 HUMAN RESOURCES 11400 COUNTY MAYOR 11500 ELECTION COMMISSION 11600 REGISTER OF DEEDS 11720 PLANNING 11730 BUILDING 11750 CODES COMPLIANCE 11760 GEOGRAPHICAL INFO SYSTEMS 11810 COUNTY BUILDINGS 11810 COUNTY BUILDINGS 11810 COURTS COMPLEX 11910 ARCHIVES 11910 ACCOUNTS & BUDGETS 11910 ACCOUNTS & BUDGETS 11910 ACCOUNTY TRUSTEES OFFICE 11910 ACCOUNTY TRUSTEES OFFICE 11100 COUNTY TRUSTEES OFFICE 11100 COUNTY CLERK'S OFFICE 11100 CHARLING 11100 C | | | | | | BUDGET | USED |
|--|-------------------|--|---|---------------------------|--|----------------------------|----------------|
| 1100 COUNTY COMMISSION 1210 BOARD OF EQUALIZATION 1220 BEER BOARD | | | | | | | |
| 1210 BOARD OF EQUALIZATION 1220 BEER BOARD | 325,410 | 0 0 0 0 0 -1,300 | 325,410 | 78,113.88 | 62,303.54 | 184,992.58 | 43.2% |
| 1220 BEER BOARD | 4,841 | 0 | 4,841 | .00 403.70 1,453.32 | .00 .00 .00 | 4,841.00 | .0% |
| | 4,845 | 0 | 4,845 | 403.70 | .00 | 4,441.30 | 8.3% |
| 1240 OTHER BOARDS & COMMITTEES | 4,038 | 0 | 4,038 | 1,453.32 | .00 | 2,584.68 | 36.0% |
| 31300 COUNTY MAYOR | 473,455 | 0 | 473,455 | 153,485.75 | .00 6,437.89 14,239.26 .00 19,792.71 15,362.38 | 313,531.36 | 33.8% |
| 31310 HUMAN RESOURCES | 375,676 | -1,300 | 374,376 | 107,736.14 | 14,239.26 | 252,400.60 | 32.6% |
| 1400 COUNTY ATTORNEY | 60,000 | 0,430 | 66,450 | 26,274.87 | .00 | 40,175.13 | 39.5% |
| 1500 ELECTION COMMISSION | 630,299 | -600 | 630,299 | 123,334.57 | 19,792.71 | 487,171.72 | 22.7% |
| 1600 REGISTER OF DEEDS | 454,427 | | 453,827 | 141,372.27 | 15,362.38 | 297,092.35 | 34.5% |
| 1720 PLANNING | 305,369 | Ō | 305,369 | 152,684.50 | .00 | 152,684.50 | 50.0% |
| 1730 BUILDING | 188,528 | 0 | 188,528 | 61,480.31 | 2,954.01 | 124,093.68 | 34.2% |
| 1750 CODES COMPLIANCE | 696,714 | -2,000 | 694,714 | 210,778.44 | 28,902.76 | 455,032.80 | 34.5% |
| 1760 GEOGRAPHICAL INFO SYSTEMS | 185,367 | 0 | 185,367 | 30,161.24 | 18,000.00 | 137,205.76 | 26.0% |
| 1800 COUNTY BUILDINGS | 1,968,036 | 56,089 | 2,024,125 | 657,884.22 | 89,633.27 | 1,276,607.02 | 36.9% |
| 1810 COURTS COMPLEX | 1,002,254 | 0 | 1,002,254 | 295,527.91 | 35,864.31 | 670,861.78 | 33.1% |
| 1900 OTHER GENERAL ADMINISTRATION | 606,172 | 0 | 606,172 | 188,337.72 | 416.83 | 417,417.45 | 31.1% |
| 1910 ARCHIVES | 164,920 | 0 56,089 0 0 0 542 -50 0 1,473 0 0 10,332 | 164,920 | 44,373.38 | 2,954.01 28,902.76 18,000.00 89,633.27 35,864.31 416.83 347.00 4,891.98 6,814.47 8,234.95 2,554.79 20,029.68 99,368.27 .00 38,755.73 | 120,199.62 | 27.1% |
| 2100 ACCOUNTS & BUDGETS | 646,614 | 542 | 647,156 | 194,992.86 | 4,891.98 | 447,271.08 | 30.9% |
| 12200 PURCHASING | 294,120 | -50 | 294,070 | 103,598.70 | 0,814.4/ | 183,656.83 | 37.5% 28.7% |
| 2300 PROPERTY ASSESSOR'S OFFICE | 994,4/3 | Ŏ | 994,473 | 276,933.85 | 0,234.95 | 709,304.20 407,763.36 | 20.76 31.9% |
| 12400 COUNTY TRUSTERS OFFICE | 598,966 | 1 477 | 598,966 | 188,647.85 | 2,334.79 | 1 201 449 00 | 32.4% |
| 12500 COUNTY CLERK'S OFFICE | 2,058,262 | 1,4/3 | 2,059,735 | 648,256.55 | 20,029.00 | 1,391,448.89 874,984.82 | 54.2% |
| 2600 INFORMATION SYSTEMS | 1,911,827 | v | 1,911,827 | 937,473.91 21,413.42 | 33,300.27 | 35,136.58 | 37.98 |
| 12900 OTHER FINANCE | 2 000 105 | 10 227 | 56,550 | 930,046.15 | 20 755 73 | 2,031,725.26 | 32.3% |
| 3100 CIRCUIT COURT | 2,990,195 | 10,332 | 3,000,527 690,039 | 227,518.09 | 30,733.73 | 462,520.91 | 33.0% |
| 3300 GENERAL SESSIONS COURT | 70,000 | Ď, | 70,000 | 16,658.25 | .00 4,200.00 | 49,141.75 | 29.8% |
| 3330 DRUG COURT | 70,000 E33 801 | 0 | 532,891 | 183,776.64 | 444.00 | 348,670.36 | 34.6% |
| 3400 CHANCERY COURT | 1 105 651 | 108,349 | 1,214,000 | 358,032.32 | 444.00 9,616.67 1,832.12 .00 | 846,351.05 | 30.3% |
| 3500 JUVENILE COURT | 1,105,651 | 100,343 | 59,750 | 11,913.89 | 1,832.12 | 46 003 99 | 23.0% |
| 3500 PISIKICI MITOKNEI GENEKAD | 7 313 | 0 870 | 8,183 | 4,048.28 | .00 | 46,003.99 4,134.72 | 49.5% |
| 33010 OFFICE OF PUBLIC DEFENDER | 225 994 | 0,70 | 235,984 | 67,850.58 | 1,696.00 | 166,437.42 | 29.5% |
| 33/00 UUDICIAH COMMISSIONSAS | 233,304 | 422,082 | 514,784 | | | 398,685.49 | 22.6% |
| 13010 SULLE DEVENATION GERALUSE 13010 STUDE WENTETSTEWITON, COSTICE | 943 505 | 422,002 | 943,505 | 286,587.44 | 575.00 58,641.13 198,584.95 | 598,276.43 | 36.6% |
| A110 GREDIERIG DEDEDAMENT | 9.502.233 | 281 516 | 9 783 749 | 2,993,644.98 | 198,584.95 | 6,591,518.91 | 32.6% |
| MAILO SHERIFF S DEFARIMENT | 2.184.283 | 201,310 | 2.184.283 | 685,027.14 | 14,738.96 | 1,484,516.90 | 32.0% |
| ALEO SENCIAL FAIROLD PEGISTRY | 12.760 | ñ | 12.760 | 3,015.81 | .00 | 9,744.19 | 23.6% |
| AOIN JENORE OFFERDER REGIOTRI | 13.189.828 | 6.322 | 13.196.150 | 4,053,854.57 | 1,597,494.39 | 7,544,800.84 | 42.8% |
| 4220 MUDKHUIGE | 1 763.450 | 0,522 | 1.763.450 | 557,371.64 | 351,075.37 | 855,002.99 | 51.5% |
| 4230 COMMINITY CORRECTIONS | 493.802 | ñ | 2,184,283 12,760 13,196,150 1,763,450 493,802 | 138,738.63 | 30,346.22 | 324,717.15 | 34.2% |



11/03/2015 12:56 mlopez

MONTGOMERY COUNTY GOVERNMENT, TN YEAR-TO-DATE BUDGET REPORT P 2 glytdbud

| FOR 2016 U4 | | | | | | | |
|--|--------------------|--------------------------------|-------------------|---------------|--|---------------------|-------------|
| | ORIGINAL APPROP | Tranfrs/ Adjst m ts | REVISED BUDGET | YTD EXPENDED | ENC/REQ | AVAILABLE BUDGET | PCT USED |
| 54240 JUVENILE SERVICES 54310 FIRE PREVENTION & CONTROL 54410 EMERGENCY MANAGEMENT 54490 OTHER EMERGENCY MANAGEMENT 54610 COUNTY CORONER / MED EXAMINER 55110 HEALTH DEPARTMENT 55120 RABIES & ANIMAL CONTROL 55130 AMBULANCE SERVICE 55190 OTHER LOCAL HLTH SRVCS (WIC) 55390 APPROPRIATION TO STATE 55590 OTHER LOCAL WELFARE SERVICES 55900 OTHER PUBLIC HEALTH & WELFARE 56700 PARKS & FAIR BOARDS 56900 OTHER SOCIAL, CULTURAL & REC 57100 AGRICULTURAL EXTENSION SERVIC 57300 FOREST SERVICE 57500 SOIL CONSERVATION 58110 TOURISM 58110 TOURISM 58120 INDUSTRIAL DEVELOPMENT 58220 AIRPORT 58300 VETERAN'S SERVICES 58400 OTHER CHARGES 58500 CONTRIBUTION TO OTHER AGENCIE 58600 EMPLOYEE BENEFITS 58900 MISC-CONT RESERVE 64000 LITTER & TRASH COLLECTION | 141,179 | 70,929 | 212,108 | 65,872.03 | 962.75 | 145,273.22 | 31.5% |
| 54310 FIRE PREVENTION & CONTROL | 240,467 | 1,093 | 241,560 | 58,997.48 | 9,009.63 | 173,553.14 | 28.2% |
| 54410 EMERGENCY MANAGEMENT | 484.193 | -,0 | 484,193 | 160,811.57 | 2,022.55 | 321,358.88 | 33.6% |
| 54490 OTHER EMERGENCY MANAGEMENT | 0 | 119,203 | 119,203 | 34,714.15 | 3,689.50 | 80,798.85 | 32.2% |
| 54610 COUNTY CORONER / MED EXAMINER | 215.000 | ,0 | 215,000 | 46,470.00 | 8,430.00 | 160,100.00 | 25.5% |
| 55110 HEALTH DEPARTMENT | 218.472 | 223,311 | 441,783 | 99,318.52 | 24,014.99 | 318,449.49 | 27.9% |
| 55120 RABIES & ANIMAL CONTROL | 730.203 | 1,500 | 731,703 | 199,807.23 | 10,839.45 | 521,056.32 | 28.8% |
| 55130 AMBULANCE SERVICE | 9.963.526 | -1,500 | 9,962,026 | 2,706,398.25 | 325,994.62 | 6,929,633.13 | 30.4% |
| 55190 OTHER LOCAL HLTH SRVCS (WIC) | 2,773,200 | 2,200 | 2,773,200 | 710,443.48 | 2,018.62 | 2,060,737.90 | 25.7% |
| 55390 APPROPRIATION TO STATE | 216,429 | ŏ | 216,429 | .00 | .00 | 216,429.00 | .0% |
| 55590 OTHER LOCAL WELFARE SERVICES | 20,825 | ŏ | 20,825 | 4,050.00 | .00 | 16,775.00 | 19.4% |
| 55900 OTHER PUBLIC HEALTH & WELFARE | 2 500 | ŏ | 2,500 | .00 | .00 | | .0% |
| 56500 LIBRARIES | 1 914 836 | ŏ | 1,914,836 | 957,418.00 | .00 | | 50.0% |
| 56700 DADKS & PATE BOADES | 770 697 | 38,230 | 808,927 | 223,080.84 | 18,514.89 | 567,331.53 | 29.9% |
| SEGON OTHER SOCIAL CHIMIDAL C DEC | 7,0,037 | 30,230 | 9,688 | 3,181.49 | 10,514.03 | 6,506.51 | 32.8 |
| 57100 AGRICHTONI, CONTORNI & REC | 400 456 | 18,820 | 419,276 | 76,778.26 | 16 406 00 | 326,000.85 | 22.2* |
| E7200 PODDEM CDDVICE | 200,436 | 10,020 | 2,000 | /0,//6.20 | 10,490.09 | 320,000.05 | .0% |
| ETERN COTT. CONCEDUATION | 2,000 | 0 | 2,000 | .00 | .00 16,496.89 .00 60.00 | 2,000.00 | 31.6% |
| 5/300 SOID CONSERVATION | 33,303 | , v | 33,563 | 10,546.99 | 60.00 | 22,956.01 | |
| E0100 TWOMOTAL DISERTORATION | 1,400,00/ | Ŭ | 1,466,667 | 382,516.56 | .00 | 1,084,150.44 | 26.1% |
| 56120 INDUSTRIAL DEVELOPMENT | 640,404 | 40,000 | 640,404 | 320,202.00 | .00 | 320,202.00 | 50.0% |
| 1022U AIRPURT | 220,260 | Ŭ | 220,260 | 77,907.32 | .00 | 142,352.68 | 35.4% |
| 58300 VETERAN'S SERVICES | 444,987 | O O | 444,987 | 137,080.17 | 2,436.40 | 305,470.43 | 31.4% |
| 58400 OTHER CHARGES | 1,968,401 | 44 444 | 1,968,401 | 437,062.31 | .00 | 1,531,338.69 | 22.2% |
| 58500 CONTRIBUTION TO OTHER AGENCIE | 412,500 | 40,000 | 452,500 | 197,034.43 | .00 | 255,465.57 | 43.5% |
| 58600 EMPLOYEE BENEFITS | 457,900 | 0 | 457,900 | 88,862.50 | .00 | 369,037.50 | 19.4% |
| 58900 MISC-CONT RESERVE | 15,500 | 0 | 15,500 | 914.00 | .00 | 14,586.00 | 5.9% |
| 64000 LITTER & TRASH COLLECTION | 117,563 | 17,600 | 135,163 | 39,266.28 | 2,436.40 .00 .00 2,436.40 .00 .00 | 95,896.72 | 29.1% |
| TOTAL COUNTY GENERAL | 71,766,965 | 1,419,260 | 73,186,225 | 22,317,061.14 | | | 34.8% |
| 131 GENERAL ROADS | | | | | | | |
| 00000 NON-DEDICATED ACCOUNT 61000 ADMINISTRATION 62000 HIGHWAY & BRIDGE MAINTENANCE 63100 OPERATION & MAINT OF EQUIPMEN 63600 TRAFFIC CONTROL 65000 OTHER CHARGES 66000 EMPLOYEE BENEFITS 68000 CAPITAL OUTLAY 82220 HIGHWAYS & STREETS | O | 275,000 | 275,000 | .00 | .00 2,704.50 | 275,000.00 | .0% |
| 61000 ADMINISTRATION | 429.006 | ,0 | 429,006 | 136,502.73 | 2.704.50 | 289,798.77 | 32.4% |
| 62000 HIGHWAY & BRIDGE MAINTENANCE | 4.599.125 | ň | 4,599,125 | 1,419,709.19 | 407,901.97 | 2,771,513.84 | 39.7% |
| 63100 OPERATION & MAINT OF EQUIPMEN | 1,233,190 | ň | 1,233,190 | 369,919.49 | 53,758.25 | 809,512.26 | 34.4% |
| 63600 TRAFFIC CONTROL | 505,648 | 0 0 0 0 0 5,135 | 505,648 | 98,320.83 | 49,682.42 | 357,644.75 | 29.3 |
| 65000 OTHER CHARGES | 559,053 | 5.135 | 565,088 | 244,849.07 | 6,626.39 | 313,612.54 | 44.5 |
| 66000 EMPLOYEE BENEFITS | 60,000 | 5,135 | 60,000 | 4,061.30 | .00 | | 6.8% |
| ERANA CARTEAL OUTLAY | 1 601 164 | 159,426 | 1,760,590 | 593,545.77 | 104,236.72 | 1,062,807.81 | 39.6% |
| 00000 CHETIME COTTO | 7,001,104 | 159,426 | | .00 | | | |
| 02220 DIGHMAIS & SIREBIS | 7,000 | U | 7,000 | .00 | .00 | 7,000.00 | .0% |
| TOTAL GENERAL ROADS | 8,995,086 | 439,561 | 9,434,647 | 2,866,908.38 | 624,910.25 | 5,942,828.67 | 37.0% |
| | • | - | | | • | · · | |



munis:

MONTGOMERY COUNTY GOVERNMENT, TM YEAR-TO-DATE BUDGET REPORT P 3 glytdbud

| 151 | DEBT SERVICE | ORIGINAL APPROP | Tranfrs/ Adjstmts | REVISED BUDGET | YTD EXPENDED | ENC/REQ | AVAILABLE BUDGET | PCT USED |
|--|---|---|---|--|--|---|--|---|
| 151 D | EBT SERVICE | _ | | | | | | |
| 82130 82210 82230 82310 | PRINCIPAL-GENERAL GOVERNMENT PRINCIPAL-EDUCATION INTEREST-GENERAL GOVERNMENT INTEREST-EDUCATION OTHER DEBT SERV-COUNTY GOVT OTHER DEBT SERVEDUCATION | 8,362,960 16,306,090 3,144,369 9,149,199 252,500 618,000 | 0 0 0 0 0 | 8,362,960 16,306,090 3,144,369 9,149,199 252,500 618,000 | .00 519,987.00 1,570,984.10 4,509,527.09 4,263.29 20,693.20 | .00 .00 .00 .00 .00 | 8,362,960.00 15,786,103.00 1,573,384.90 4,639,671.91 248,236.71 597,306.80 | .0% 3.2% 50.0% 49.3% 1.7% 3.3% |
| | TOTAL DEBT SERVICE | 37,833,118 | 0 | 37,833,118 | 6,625,454.68 | .00 | 31,207,663.32 | 17.5% |
| 171 C | APITAL PROJECTS | _ | | | | | | |
| 91110 91120 91130 91140 91150 91190 | NON-DEDICATED ACCOUNT GENERAL ADMINISTRATION PROJEC ADMIN OF JUSTICE PROJECTS PUBLIC SAFETY PROJECTS PUBLIC HEALTH / WELFARE PROJEC SOCIAL/CULTURAL/REC PROJECTS OTHER GENERAL GOVT PROJECTS HIGHWAY & STREET CAP PROJECTS EDUCATION CAPITAL PROJECTS | 45,000 806,195 0 3,400,000 1,410,800 150,000 5,000 75,000 525,000 | 64,049 474,830 7,689 356,728 2,381,521 1,798,438 1,432,423 4,993,236 20,681,366 | 109,049 1,281,025 7,689 3,756,728 3,792,321 1,948,438 1,437,423 5,068,236 21,206,366 | 772.91 320,833.82 288.75 127,443.38 1,803,616.07 1,121,160.28 1,860.46 26,314.30 18,058,148.00 | .00 134,552.73 220.80 1,090,220.40 863,415.89 462,639.30 280.00 352,258.67 | 108,276.09 825,638.37 7,178.97 2,539,063.80 1,125,289.41 364,638.40 1,435,282.47 4,689,663.40 3,148,218.10 | .78 35.58 6.68 32.48 70.38 81.38 .18 7.58 85.28 |
| | TOTAL CAPITAL PROJECTS | 6,416,995 | 32,190,280 | 38,607,275 | 21,460,437.97 | 2,903,587.79 | 14,243,249.01 | 63.1% |
| 266 W | ORKER'S COMPENSATION | _ | | | | | | |
| 51903 51920 54110 54210 54410 55120 55130 55754 | COURTS COMPLEX E-911 RISK MANAGEMENT SHERIFF'S DEPARTMENT JAIL EMERGENCY MANAGEMENT RABIES & ANIMAL CONTROL AMBULANCE SERVICE LANDFILL OPERATION/MAINTENANC PARKS & FAIR BOARDS HIGHWAY & BRIDGE MAINTENANCE | 0 0 496,131 0 0 0 0 0 0 0 | 0 0 0 0 0 0 0 0 | 0 0 496,131 0 0 0 0 0 0 | 597.59 68.92 67,084.11 3,322.38 455.79 160.40 389.76 9,901.98 847.27 100.00 8,518.47 | .00 .00 70,596.79 .00 .00 .00 .00 | 358,450.10 -3,322.38 -455.79 -160.40 -389.76 -9,901.98 -847.27 | 100.0% 27.8% 100.0% 100.0% 100.0% 100.0% 100.0% 100.0% |



11/03/2015 12:56 mlopez

MONTGOMERY COUNTY GOVERNMENT, TN YEAR-TO-DATE BUDGET REPORT


|P 4 |glytdbud

FOR 2016 04

| | ORIGINAL APPROP | Tranfrs/ Adjetnts | REVISED BUDGET | YTD EXPENDED | ENC/REQ | AVAILABLE BUDGET | PCT USED |
|-----------------------------|--------------------|----------------------|-------------------|---------------|--------------|---------------------|-------------|
| TOTAL WORKER'S COMPENSATION | 496,131 | o | 496,131 | 91,446.67 | 70,596.79 | 334,087.54 | 32.7% |
| GRAND TOTAL | 125,508,295 | 34,049,101 | 159,557,396 | 53,361,308.84 | 6,767,733.76 | 99,428,353.85 | 37.7% |

** END OF REPORT - Generated by Mariel Lopez-Gonzalez **

r



MONTGOMERY COUNTY GOVERNMENT, TN YEAR-TO-DATE BUDGET REPORT



P 5 glytdbud

REPORT OPTIONS

| Sequence 1 Sequence 2 Sequence 3 Sequence 4 Report title YEAR-TO-DAT: | | Y Y N N | Page Break N N N N | |
|---|--|--|--------------------------------|---|
| | only: Y r Short des L account: 1 : N o bal accts isition amo es-Version e as credit e budgets a Balance: N l detail: N Per: 2016/ /Per: 2016/ et entries: liq entries or PO #: J t option: 1 tional JE c udget Rollu ew: D | cription: N : Y unt: Y headings: : Y s zero: N 4 4 Y : Y | r N | Year/Period: 2016/ 4 Print MTD Version: N Roll projects to object: N Carry forward code: 1 |

Find Criteria

Field Name Field Value

Fund 101 | 131 | 151 | 171 | 266
Department
Program
Function
Object
Project
Character code
Account type
Account status

Montgomery County, Tennessee Office of Trustee Monthly Financial Report For the Month Ending 9/30/2015

| ASSET | | Beginning Balance | <u>Debits</u> | <u>Credits</u> | Ending Balance |
|---------------|----------------------------------|----------------------|---------------|----------------|---------------------------|
| 999-11120 | ICASH ON HAND | 1,300.00 | 12,124,203.55 | 12,124,203.55 | 1,300.00 |
| | CASH IN BANK-BANK OF AMERICA | 3,973,384.52 | 67,281,751.30 | 62,483,162.12 | 8,771,973.70 |
| | F & M BANK-TAX PAYMENTS | 5,401,728.96 | 6,543.35 | 2,239.00 | 5,406,033.31 |
| | PLANTERS BANK-MMA(TAX ACCOUNT) | 2,776,469.60 | 588.97 | 0.00 | 2,777,058.57 |
| **** | US BANK - TAX ACCOUNT | 2,626,097.44 | 111.52 | 0.00 | 2,626,208.96 |
| | CUMBERLAND BK - TAX ACCOUNT | 1,003,301.51 | 639.09 | 0.00 | 1,003,940.60 |
| | MCG HOLDING ACCOUNT | 0.00 | 4,996,298.32 | 4,996,298.32 | 0.00 |
| 999-11130-010 | SCHOOL HOLDING ACCOUNT | 4,746.59 | 8,298,881.34 | 8,298,900.21 | 4.727.72 |
| 999-11130-022 | PLANTERS BANK-OTHER CNTY GOVT CC | 334,923.13 | 27,215.85 | 13,606.53 | 348,532.45 |
| 999-11130-023 | BOA EMS HANKOOK | 300,454.00 | 38.28 | 0.00 | 300,492.28 |
| 999-11130-024 | PLANTERS BANK- GO SCHOOL BOND | 972,780.09 | 82.61 | 0.00 | 972,862.70 |
| 999-11300-025 | LEGENDS BANK - BI-COUNTY FEES | 0.00 | 1,063,281.00 | 1,066,627.85 | -3,346. 85 |
| 999-11300-001 | PLANTERS BANK MMA-101 | 10,195,386.84 | 2,165.00 | 0.00 | 10,197,551.84 |
| 999-11300-002 | PLANTERS BANK CD-101 | 5,238,299.50 | 23,673.71 | 0.00 | 5,2 6 1,973.21 |
| 999-11300-003 | BANK OF AMERICA - 267 | 113,365.37 | 19.26 | 0.00 | 113,384.63 |
| 999-11300-004 | LEGENDS BANK - 207 | 3,082,762.08 | 1,064,810.43 | 0.00 | 4,147,572.51 |
| 999-11300-005 | PLANTERS BANK-CDARS 101 | 5,037,727.24 | 1,455.00 | 0.00 | 5,039,182.24 |
| 999-11300-006 | PLANTERS BANK-DEPOSIT ACCT | 25,027,073.92 | 951,127.23 | 18,324.90 | 25,959,876.25 |
| 999-11300-007 | BANK OF AMERICA - 268 | 822,450.81 | 139.70 | 0.00 | 822,590.51 |
| 999-11300-008 | BANK OF AMERICA - 171 | 4,188,831.00 | 711.52 | 0.00 | 4,189,542.52 |
| 999-11300-011 | SYNOVUS - SHARED CD - 101 | 4,029,263.73 | 0.03 | 0.00 | 4,029,263.76 |
| 999-11300-013 | BANK OF AMERICA-06 BOND PRCDS | 505,739.36 | 85.91 | 0.00 | 505,825.27 |
| 999-11300-014 | PLANTERS BANK MMA-101 | 19,170,880.10 | 4,070.95 | 0.00 | 19,174,951.05 |
| 999-11300-015 | BANK OF AMERICA-MMA OPERATING | 21,922,686.57 | 3,832.89 | 13,000,000.00 | 8,926,519.46 |
| 999-11300-016 | CAPSTAR BANK CDARS-101 | 11,132,836.28 | 4,671.31 | 0.00 | 11,137,507.59 |
| 999-11300-017 | BANK OF AMERICA - 363 | 22,888.94 | 3.89 | 0.00 | 22,892.83 |
| 999-11300-018 | BANK OF AMERICA - 151 | 211,344.43 | 35.90 | 0.00 | 211,380.33 |
| 999-11300-019 | LOCAL GOVT INVESTMENT POOL 101 | 46,461.13 | 5.13 | 0.00 | 46,466.26 |
| 999-11300-021 | BANK OF AMERICA - 204 | 421,579.63 | 71.61 | 0.00 | 421,651.24 |
| 999-11300-024 | BANK OF AMERICA - 171 | 2,579,921.94 | 438.23 | 0.00 | 2,580,360.17 |
| 999-11405 | CHECKS WITH INSUFFICIENT FUNDS | 9,435.55 | 40.00 | 0.00 | 9,475.55 |
| 999-11410 | STATE OF TN TAX RELIEF CURR YR | -54.00 | 0.00 | 0.00 | -54.00 |
| 999-11514 | MONTGOMERY COUNTY RELIEF | 0.00 | 0.00 | 0.00 | 0.00 |
| 999-11890 | MORTGAGE CLEARING | 0.00 | 0.00 | 0.00 | 0.00 |
| | | 131,154,066.26 | 95,856,992.88 | 102,003,362.48 | 125,007, 696.6 6 |

| LIABILITY | | Beginning Balance | <u>Debits</u> | Credits | <u>Ending</u> <u>Balance</u> | | |
|-----------|-----------------------------------|----------------------|---------------|---------------|---------------------------------|--|--|
| 101-21353 | PLANNING COMMISSION | 0.00 | 0.00 | 0.00 | 0.00 | | |
| 101-21560 | DUE TO LITIGANTS HEIRS AND OTHERS | 0.00 | 0.00 | 0.00 | 0.00 | | |
| 999-20040 | EXCESS LAND SALE PAYMENTS 2004 | 25,830.63 | 0.00 | 0.00 | 25,830.63 | | |
| 999-20100 | EXCESS LAND SALE PAYMENTS 2010 | 0.00 | 0.00 | 0.00 | 0.00 | | |
| 999-20110 | EXCESS LAND SALE PAYMENTS 2011 | 0.00 | 0.00 | 0.00 | 0.00 | | |
| 999-20120 | EXCESS LAND SALE PAYMENTS 2012 | 234.07 | 0.00 | 165.14 | 399.21 | | |
| 999-20130 | EXCESS LAND SALE PAYMENTS 2013 | 16,690.70 | 11,636.11 | 52,473.26 | 57,527.85 | | |
| 999-20140 | EXCESS LAND SALE PAYMENTS 2014 | 412,765.20 | 64,606.60 | 0.00 | 348,158.60 | | |
| 999-20150 | EXCESS LAND SALE PAYMENTS 2015 | 0.00 | 0.00 | 322,654.77 | 322,654.77 | | |
| 999-22200 | OVERPAYMENTS | 3,544.40 | 3,959.57 | 811.00 | 395.83 | | |
| 999-24105 | CREDIT CARD FEES | 494.43 | 0.00 | 0.00 | 494.43 | | |
| 999-24106 | CLERK'S FEES | 0.00 | 13,524.00 | 13,524.00 | 0.00 | | |
| 999-24110 | CLERK'S ORDER TO SELL FEES | 0.00 | 23,700.00 | 23,700.00 | 0.00 | | |
| 999-26500 | STOP PAYMENTS | 0.00 | 0.00 | 0.00 | 0.00 | | |
| 999-26510 | ATTORNEY'S FEES | 0.00 | 63,587.01 | 63,587.01 | 0.00 | | |
| 999-26515 | ATTORNEY'S BILL OF COSTS | 0.00 | 41.85 | 41.85 | 0.00 | | |
| 999-26520 | TRANSFER TAX (REGISTER OF DEEDS) | 79.19 | 0.00 | 1,776.19 | 1,855.38 | | |
| 999-27700 | TRUSTEE'S HOLDING ACCOUNT | 0.00 | 0.00 | 0.00 | 0.00 | | |
| 999-28310 | UNDISTRIBUTED TAXES | 0.00 | 0.00 | 0.00 | 0.00 | | |
| 999-29900 | FEE/COMMISSION ACCOUNT | 94,733.61 | 94,239.62 | 104,838.98 | 105,332.97 | | |
| 101 | COUNTY GENERAL FUND | 10,905,949.31 | 6,948,369.22 | 2,648,808.11 | 6,606,388.20 | | |
| 122 | DRUG CONTROL FUND | 71,474.80 | 605.83 | 13,288.70 | 84,157.67 | | |
| 131 | GENERAL ROAD FUND | 3,472,294.75 | 746,232.27 | 305,278.89 | 3,031,341.37 | | |
| 141 | GENERAL PURPOSE SCHOOL FUND | 33,943,270.93 | 19,057,367.04 | 18,515,493.66 | 33,401,397.55 | | |
| 142 | SCHOOL FEDERAL PROJECTS FUND | 2,490,973.44 | 1,511,718.01 | 1,165,356.90 | 2,144,612.33 | | |
| 143 | CHILD NUTRITION FUND | 3,573,308.68 | 1,421,763.06 | 20,920.52 | 2,172,466.14 | | |
| 144 | SCHOOL SYSTEM TRANS FUND | 2,278,903.47 | 1,477,086.02 | 85,150.66 | 886,968.11 | | |
| 146 | EXTENDED SCHOOL PROGRAM FUND | 101,746.08 | 3.00 | 300.00 | 102,043.08 | | |
| 151 | DEBT SERVICE FUND | 38,666,103.73 | 125,280.88 | 383,493.61 | 38,924,316.46 | | |
| 171 | CAPITAL PROJECTS FUND | 2,478,261.37 | 1,378,413.89 | 211,737.73 | 1,311,585.21 | | |
| 177 | EDU CAPITAL PROJECTS FUND | 1,600,476.03 | 1,210,251.87 | 1,068,354.34 | 1,458,578.50 | | |
| 204 | E911 COMMUNICATION DIST. | 1,666,701.26 | 148,989.70 | 56,950.61 | 1,574,662.17 | | |
| 207 | BI-COUNTY LANDFILL | 4,754,352.84 | 1,167,943.26 | 2,724,193.13 | 6,310,602.71 | | |
| 209 | LIBRARY FUND | 436,477.59 | 167,641.10 | 537,559.59 | 806,396.08 | | |
| 263 | SELF INSURANCE TRUST FUND | 23,499,789.30 | 3,899,474.99 | 5,087,635.17 | 24,687,929.48 | | |
| 266 | WORKERS' COMPENSATION | 314,886.52 | 32,060.91 | 1,090.34 | 283,915.95 | | |
| 267 | UNEMPLOYMENT COMPENSATION | 37,606.64 | 6,771.34 | 6,064.34 | 36,899. 84 | | |
| 351 | CITY OF CLARKSVILLE - SALES TAX | 0.00 | 1,331,696.01 | 1,331,696.01 | 0.00 | | |

| 352 | CITY OF CLARKSVILLE - PROP TAX |
|-----|--------------------------------|
| 358 | CITY OF CLARKSVILLE |
| 362 | MGC RAIL AUTHORITY |
| 363 | JUDICIAL DISTRICT DRUG FUND |
| 364 | DISTRICT ATTORNEY FUND |
| 365 | PORT AUTHORITY |

| 131,154,066.26 | 41,090,831.25 | 34,944,461.65 | 125,007,696.66 |
|----------------|---------------|---------------|----------------|
| 50,000.00 | 0,00 | 0.00 | 50,000.00 |
| 52,459.31 | 11,936.62 | 2,103.50 | 42,626.19 |
| 182,978.64 | 9,009.02 | 32,810.31 | 206,779.93 |
| 21,699.14 | 323.26 | 4.14 | 21,380.02 |
| 0.00 | 0.00 | 0.00 | 0.00 |
| 0.00 | 162,599.19 | 162,599.19 | 0.00 |

This report is submitted in accordance with requirements of section 5-8-505, and/or 67-5-1902, Tennessee Code Annotated, and to the best of my knowledge, information and belief accurately reflects transactions of this office for the year ended June 30, 2016.

MONTGOMERY COUNTY TRUSTEE .

Title

| Clarksville/Montgome | ry Cou | inty Sales Tax D | istrib | ution Monthly (| Com | parison Report | | |
|----------------------|--------|------------------|--------|-----------------|-----|------------------|-----|----------------------|
| FY 2007-2008 Totals | \$ | 11,068,305.39 | \$ | 31,260,284.87 | \$ | 2,902,417.86 | \$ | 45,231,008.12 |
| FY 2008-2009 Totals | \$ | 11,282,434.89 | \$ | 31,923,859.91 | \$ | 2,964,819.92 | \$ | 46,171,114.72 |
| FY 2009-2010 Totals | \$ | 11,762,260.45 | \$ | 33,293,704.75 | \$ | 3,092,203.01 | \$ | 48,148,168.21 |
| FY 2010-2011 Totals | \$ | 12,160,832.28 | \$ | 34,564,521.72 | \$ | 3,212,146.92 | \$ | 49,937,500.92 |
| FY 2011-2012 Totals | \$ | 14,489,406.12 | \$ | 40,622,715.82 | \$ | 3,767,656.08 | \$ | 58,879,778.02 |
| FY 2012-2013 Totals | \$ | 13,594,753.04 | \$ | 38,301,020.55 | \$ | 3,554,853.25 | \$ | 55,450,626.84 |
| FY2013-2014 Totals | \$ | 13,814,065.84 | \$ | 38,862,274.65 | \$ | 3,606,181.55 | \$ | 56,282,522.04 |
| FY2014-15 Totals | \$ | 14,858,237.03 | \$ | 42,383,019.92 | \$ | 3,250,983.25 | \$ | 60,492,240.20 |
| FY 2015-16 by Month | City o | of Clarksville | Sch | ool Operations | Sch | ool Debt Service | Tot | al Monthly Sales Tax |
| July | \$ | 1,333,331.72 | \$ | 3,860,632.25 | \$ | 13,457.81 | \$ | 5,207,421.78 |
| August | \$ | 1,331,696.01 | \$ | 3,836,462.32 | \$ | 12,418.47 | \$ | 5,180,576.80 |
| September | \$ | 1,247,237.82 | \$ | 3,605,323.41 | \$ | 12,271.69 | \$ | 4,864,832.92 |
| October | | | | | | | \$ | - |
| November | | | | | | | \$ | - |
| December | | | | | | | \$ | - |
| January | | | | | | | \$ | - |
| February | | | | | | | \$ | - |
| March | | | | | | | \$ | - |
| April | | | | | | | \$ | - |
| 44 | | | | | | | | |
| May | | | | | | | \$ | - |

TOTALS

Respectfully submitted: Brenda E. Radford, Montgomery County Trustee, October 15, 2015

| | A | В | С | р т | RUSTEE ŒURRENT | YEAR TAK COLLEC | TION COMPARISO | N REPO R T 1997-2 | 020 PAGE 2 | J | К | L | Μ |
|-------------|--|-----------------------------|------------------------|----------------------------|--|-----------------------------|----------------------------|---|--|---------------------------------|--------------------------|--|--------------------------|
| 1 | MONTH/YEAR/TYPE | 2009 REAL/PP* | 2009 PU* | 2010 REAL/PP | 2010 PU | 2011 REAL/PP | 2011 PU | 2012 REAL/PP | 2012 PU | 2013 REAL/PP | 2013 PU | 2014 REAL/PP* | 2014 PU* |
| 2 | TAX AGGREGATE | \$ 85,582,737.00 | s 2,144,663.00 | \$85,609,822.00 | \$ 2,200,393.00 | \$ 95,675,228,00 | \$ 2,409,430.00 | \$ 100,803,506,00 | \$ 2,395,766.00 | \$ 101,983,739,00 | \$ 2,405,758.00 | **\$103,158,299.00 | S 2,430,287,00 |
| 3 | September | \$ 268,032.44 | | \$ 340,060.85 | TENERO E | \$ 443,903.87 | | \$ 373,989.98 | | \$ 487,778.45 | | \$ 177,229.61 | |
| 4 | October 08 CITY CHG DELC | \$ 1,515,896.20 | | \$ 2,281,911.58 | | \$ 3,030,648.43 | | \$ 928,144.02 | | \$ 820,552.38 | | \$ 738,905.48 | ABNORES P |
| 5 | November | \$ 3,346,449.55 | | \$ 3,055,116.25 | | \$ 2,600,508.13 | | \$ 4,948,175.21 | | \$ 7,398,656.65 | | \$ 5,111,286.57 | |
| 6 | December 07-Recession Bega | \$ 36,522,841.91 | | \$ 38,106,329.22 | | \$ 43,276,367.08 | | \$ 44,763,151.68 | | \$ 44,259,356.03 | | \$ 48,480,386.49 | |
| 7 | COLLECTION AMT. | \$ 41,653,220.10 | s - | S 43,783,417.90 | s - | \$ 49,351,427.51 | s - | \$ 51,013,460.89 | s - | \$ 52,966,343,51 | s - | \$ 54,507,808.15 | • |
| 8 | COLLECTION % | 48.67% | - | 51.73% Assessor adj. | | 51.54% Assessor adj. | | pending | pending | 52.14%Assessor Adj. | pending | 53.00%Assessor Adj. | pending |
| 9 | January | \$ 3,437,138.31 | \$ 42,484.00 | \$ 3,397,043.35 | \$ 670,441.00 | \$ 5,125,759.65 | \$ 26,985.00 | \$ 5,977,809.01 | | \$ 5,905,910.11 | | \$ 5,914,511.45 | |
| 10 | February | \$ 31,060,443.79 | \$ 2,028,495.00 | \$ 31,498,224.47 | \$ 1,482,770.00 | \$ 33,551,496.81 | \$ 2,218,939.00 | \$ 30,717,601.53 | \$ 2,297,137.00 | \$ 34,055,402.58 | \$ 2,246,478.00 | \$ 30,221,562.21 | \$ 1,862,657.00 |
| 11 | COLLECTION AMT. | \$ 76,150,802.20 | \$ 2,070,979.00 | \$ 78,678,685.72 | \$ 2,153,211.00 | \$ 88,028,683.97 | \$ 2,245,924.00 | \$ 87,708,871.43 | \$ 2,297,137.00 | \$ 92,927,656.20 | \$ 2,246,478.00 | \$ 90,643,881.81 | \$ 1,862,657.00 |
| 12 | COLLECTION % | 88.98% | 96.57% | 92.11% Assessor adj. | 97.86% | 91.97% | 85.73% | pending | pending | pending | pending | 88.36%Assessor Adj. | pending |
| 13 | March | \$ 1,867,893.86 | \$ 54,230.37 | \$ 1,496,127,39 | \$ 19,391.42 | \$ 1,702,256.06 | \$ 121,564.79 | \$ 4,837,938.02 | \$ 71,601.00 | \$ 2,782,389.45 | \$ 154,752.00 | \$ 5,536,778.46 | \$ 551,541.30 |
| 14 | April | \$ 657,885.02 | \$ 2,035.63 | \$ 487,787,51 | \$ 3,090.58 | \$ 724,135.38 | \$ 7,565.84 | \$ 908,665,94 | \$ 174.00 | \$ 840,403.52 | \$ 1,038.00 | \$ 645,048.55 | \$ 1,964.70 |
| | May | \$ 880,575.87 | | \$ 929,178.09 | | \$ 810,458.67 | \$ 16,054.37 | \$ 540,844.48 | A Laboratoria (Control of Control | \$ 785,268.25 | | \$ 419,104.84 | 3 .445\$\$\$124\$ |
| 16 | June | \$ 563,371.65 | | \$ 481,954.87 | | \$ 401,756.53 | \$ 10,796.00 | \$ 219,309.00 | | \$ 473,302.76 | | \$ 733,565.58 | |
| 17 | July | \$ 311,831.36 | | \$ 378,158.82 | \$ 18,366,00 | \$ 376,764.66 | · | \$ 513,475.61 | | \$ 114,724.84 | | \$ 463,457.89 | |
| 18 | August | \$ 351,433.01 | | \$ 447,314.17 | | | \$ 185.00 | What is the second of the second | | \$ 253,660.46 | | \$ 253,881.79 | |
| 19 | COLLECTION AMT. | (\$12 St. 70) 577 | s Thinnaisin | s 82,899,206,57 | \$ 2,194,059.00 | aleminera da estados | in algebraitze | \$ 94,835,465.31 | \$ 2,368,912.00 | (\$700-200 \$);\$(147/31)\$()\$ | FS - 12:00/2650:0 | S 98,695,718.92 | \$ 2,416,163.00 |
| 20 | COLLECTION % | 96.18% Assessor adj. | 99.1878% | 97.26%Assessor adj. | | 96.88%Assessor adj, | 99,70% | 96.12%Assessor adj. | 99,046%Assessor Adj. | 97,31%Assessor Adj. | 99.85%Assessor Adj. | % | % |
| 21 | | | | | , | | | | | | - | | |
| 22 | MONTH/YEAR/TYPE | 2015 REAL/PP | 2015 PU | 2016 REAL/PP | 2016 PU | 2017 REAL/PP | 2017 PU | 2018 REAL/PP | 2018 PU | 2019 REAL/PP | 2019 PU | 2020 REAL/PP | 2020 PU |
| 23 | TAX AGGREGATE | pending verification | | | 775 | | | | | | | | |
| 24 | September | \$ 285,129.07 | | | | | | | | | | | |
| 25 | October 08 CITY CHG DELQ | DATE. | | | | | | | | | | | |
| 26 | November | | | | | | | | | | | | |
| . 27 | December 07-Recession Bega | n | | | | | | | | : | | | |
| 28 | COLLECTION AMT. | \$ 285,129.07 | s - | \$ | \$ / 10 2 / 10 / 10 / 10 / 10 / 10 / 10 / | 0 | \$ - | s min v diving t | s | s - | s - | S | S |
| 29 | COLLECTION % | | | | | | | | A Committee of the Comm | | | The Control of the Co | |
| 30 | January | | | | | | | | | | | 137.300 m 20.000 | |
| 31 | February | | | | | | | | | | | | |
| | COLLECTION AMT. | \$ 285,129.07 | s - | \$ | \$ | 0 | \$ - | \$ | s | \$ - | s - | s . | Š . |
| 33 | COLLECTION % | | | | talk Symbol to the control of the co | | | | | | | | |
| 34 | March | | | | | | | | | | | | |
| 35 | April | | | | | | | | | | | | |
| 36 | | | | | | | | | | | | | |
| 37 | | | | | | | | | | | | | |
| - | July | | | E POSE POR POR PROPERTY | | | | | | | | | |
| | August | | | | | | | | | | | | |
| 40 41 | COLLECTION AMT. | \$ | 2 | | \$ | | \$ - | Sold of the Sold Sold Sold Sold Sold Sold Sold Sold | | \$ - | s - | S | |
| | COLLECTION % | % | % P | % | % | % | % | 17.100 | | % | % | *= Re-Appraisal Y | |
| | Respectfully submitted: Brenda E | | • . | | | to the Tree Access to | | | amended or updated after August | | | | |
| - | The Tax Aggregate is the beginning and Personal Property Audits. | g Tax Year Tax Aggregate. (| omess otherwise noted, | the Fax Aggregate number d | oes not reflect any changes | to the Tax Aggregate due to | Assessor's Office or TN. D | v. of Property Assessments | tor Assessment Appeals, Decrea | ses, Increases, Rollbacks, B | ack Assessments/Re-Asses | sments, Prorations and Splits | |
| 44 | | | | | | | | | | | | | |

| | | | RY COUNTY | | | | | | | | | | | | | |
|--------------------------|-----------------------|---|-----------------------|--|---------------|-------------|-----------------------|--------------|---------------------------------------|-----------------------|--------------|--------------|--------------------|--------------|--------------------|--|
| C(| OMPARISON C | F INTEREST RE | EVENUE FROM | M FY1998-19 | 99 THROUGH | FY2028-202 | 9 | | | | | | | | | 7 - 7 - 7 - 7 - 7 - 7 - 7 - 7 - 7 - 7 - |
| | 2000 2000 | 4000 0000 | (FISCAL YI | | | | | | | | | | | | | |
| | 1998-1999 INTEREST | 1999-2000 | 2000-2001 INTEREST | 2001-2002 INTEREST | | INTEREST | 2004-2005 INTEREST | | 2006-2007 | 2007-2008 INTEREST | 2008-2009 | | | 2011-2012 | | INVESTMENT NOTES |
| MONTH | INCOME | INTEREST INCOME | INCOME | INCOME | INCOME | INCOME | INCOME | INCOME | INTEREST INCOME | | INTEREST | INCOME | INTEREST INCOME | INTEREST | INTEREST INCOME | 7 |
| NONTH | INCOME | INCOME | INCOME | INCOME | INCOME | INCOME | INCOME | INCOME_ | INCOME | INCOME | INCOME | INCOME | INCOME | INCOME | INCOME | To the Control Mandalone and the Control Action Control Contro |
| .Υ | \$ 40,033 | \$ 222.048 | \$ 368 153 | \$ 358,010 | \$ 305.241 | \$ 140 172 | \$ 196 148 | \$ 243.781 | \$ 461 664 | \$ 701,263 | \$ 204.842 | \$ 402.430 | \$ 179 110 | \$ 85,098 | \$ 75.834 | |
| | \$ 40,822 | , ,,,,,,,,,,,,,,,,,,,,,,,,,,,,,,,,,,,,, | | | \$ 185,752 | | | | | \$ 538,999 | | | | | | |
| TEMBER | | | \$ 341,505 | | | | | | | \$ 529,345 | | | | | \$ 65,711 | |
| TOBER | \$ 122,362 | \$ 207,185 | | | | | | | | \$ 625,174 | | | | | \$ 65,789 | |
| VEMBER | | | \$ 304,467 | | \$ 94,722 | \$ 58,053 | \$ 114,740 | \$ 118,025 | \$ 507,537 | \$ 492,260 | \$ 243,792 | \$ 124,760 | \$ 43,726 | \$ 82,628 | \$ 63,705 | |
| CEMBER | \$ 141,718 | \$ 215,380 | \$ 352,620 | \$ 151,224 | \$ 127,891 | \$ 54,809 | \$ 97,449 | \$ 228,291 | \$ 532,571 | \$ 567,031 | \$ 212,432 | \$ 134,619 | \$ 54,279 | \$ 79,449 | \$ 64,159 | |
| UARY | \$ 105,533 | | \$ 429,180 | \$ 360,919 | \$ 137,991 | \$ 141,015 | \$ 203,330 | \$ 414,156 | \$ 705,765 | \$ 579,396 | \$ 533,192 | \$ 102,634 | \$ 62,268 | \$ 80,597 | \$ 76,106 | |
| BRUARY | | | | | | | | | | \$ 449,692 | | | \$ 58,427 | | \$ 60,284 | |
| RCH | \$ 262,670 | | | | | | | | | \$ 452,570 | | | \$ 71,222 | | \$ 77,277 | |
| RIL. | \$ 246,601 | | | | | | | | | \$ 460,851 | | | \$ 80,533 | | \$ 82,568 | |
| Y | \$ 238,094 | | | | | | | | | \$ 293,126 | | | \$ 104,171 | | \$ 64,220 | 2000 |
| | \$ 227,644 | | | | | | | | | \$ 332,376 | | | \$ 82,991 | | \$ 60,919 | |
| ΓAL | \$ 1,786,350 | \$ 3,353,850 | \$ 4,360,862 | \$2,887,192 | \$ 1,822,137 | \$1,192,317 | \$ 1,999,613 | \$ 3,955,815 | \$ 7,430,214 | \$ 6,022,083 | \$ 2,853,517 | \$ 1,676,919 | \$ 904,062 | \$ 1,006,760 | \$ 828,523 | |
| | 2042.44 | 2044 2045 | 0045 0046 | 2045 2046 A | | | | | | ļ | | | | | | INCOTECTE NOTES |
| | 2013-14 INTEREST | 2014-2015 INTEREST | | BofA at No | nalysis Fees | | | | ļ | | | | | | ļ | INVESTMENT NOTES |
| MONTH | INCOME | INCOME | | as of 11/201 | | | | | | | | | | | | |
| MONTH. | INCOME | HOOME | HOOME | as OI 11/201 | | | | | | | | | | | | |
| | \$ 64.028 | \$ 54,357 | \$ 39 139 | \$ 12,247 | | | | | | | | | | | | |
| GUST | \$ 59,527 | | <u>-</u> | \$ 9,152 | | | | | | | | | | | | |
| PTEMBER | | | + 00,000 | V V 1.02 | | | | | | | | | | | | |
| TOBER | \$ 67,456 | | | | | | | | | | | | | | | |
| /EMBER | \$ 55,669 | | #* 1 A | | | | | | · · · · · · · · · · · · · · · · · · · | | | | | | | |
| EMBER | \$ 57,384 | \$ 42,051 | | | | | | | | | | | | | | |
| IUARY | \$ 68,566 | \$ 44,256 | | | | | | | | | | | | | | |
| | \$ 29,172 | | | | | | | | | | | | | | | |
| RCH | \$ 103,470 | | | | | | | | | | | | | | | |
| RIL | \$ 55,622 | | | | | | | | | | | | | | | |
| Υ | \$ 42,329 | | | | | | | | | | | | | | | |
| NE | \$ 58,214 | | | 4 0: | | | | | | | | | | | | |
| TAL | \$ 720,994 | \$ 517,285 | 3 75,104 | \$ 21,399 | \$ - | \$ - | \$ - | \$ - | \$ - | \$ - | \$ - | \$ - | \$ - | \$ - | \$ - | \$ |
| 0.44 An-1- | | e 426 200 00 | | | | | | | ļ | | | | | | <u> </u> | |
| 0-11 Analy 1-12 Analy | | \$ 136,208.00 \$ 220.625.00 | | | | | | | | | | | | | <u> </u> | |
| 2-13 Analy | | \$ 204,883.00 | | | | | | | ļ | | | | | | | |
| 4-15 Analy | | \$ 145,232.00 | | | | | | | | | | | | | | |
| 3-14 Analy | | \$ 145,232.00 | | | | | | | | | | | | | | |
| U- IT CIIQIY | 313 553 | Ψ ,-1,001.00 | | | | | | | <u> </u> | | | | | ļ | | |
| | haited by De | ada E. Badford | Montgomon | County Tructo | e. August 31. | 2015 | | | ļ | ļ | | ļ | | | | |

| | <u></u> | | | | | | | <u> </u> | | | | <u> </u> | | | | | | | |
|---------------|----------|----------------|-------------|---------------------------------------|--------------|------------------------|----------------------------|----------|------------------------|-------------|-------------------------|----------|---------------|------|---------------------------------------|----------|----------------|---------|-------------|
| | | COMP | AR | SISON (|)F | HOTEL | OCCUP | AN | ICY TAX | C | OLLEC | | ONS | | | ļ | | | |
| | | 1999 | | 2000 | | 2001 | 2002 | ļ | 2003 | | 2004 | | 2005 | | 2006 | <u> </u> | 2007 | | 2008 |
| <u>MONTH</u> | | | | | | | | | | | | | | | | | | | |
| JANUARY | _ | 27,098.84 | • | 30,533.18 | | 40.450.70 | #50.000.00 | | 05 000 40 | _ | | - | | _ | | | | <u></u> | |
| FEBRUARY | \$ | 29,909.16 | \$ \$ | · · · · · · · · · · · · · · · · · · · | \$ \$ | 48,458.76 47,751.41 | \$50,828.98 \$53,770.38 | \$ | 65,230.13 68,380.09 | \$ | 72,800.02 | _ | 78,874.92 | \$ | 63,103.00 | | 73,675.57 | | 80,603.0 |
| MARCH | \$ | 31,464.65 | | 32,987.23 | | 56,924.49 | \$54,806.34 | \$ | 93,121.20 | - | 91,527.44 103,994.62 | | 67,626.09 | \$ | 63,689.44 | | 71,126.97 | \$ | 78,321.88 |
| APRIL | \$ | 36,921.57 | | 39,278.27 | - | 64,682.11 | \$75,899.40 | \$ | 94,829.04 | - | | \$ | 70,053.21 | \$ | 65,063.08 | <u> </u> | 78,796.55 | \$ | 83,799.10 |
| MAY | <u> </u> | 45,431.12 | \$ | 40,659.75 | <u> </u> | 67,111.76 | \$71,882.71 | <u> </u> | 91,093.92 | \$ | | | | \$ | 99,137.03 | _ | 112,761.36 | \$ | 122,941.3 |
| JUNE | \$ | 41,300.90 | _ | | \$ | 67,033.52 | \$71,002.71 | \$ \$ | 84,186.25 | | 96,224.80 | \$ | 90,741.56 | | 85,506.62 | <u> </u> | 103,205.69 | | 90,117.49 |
| JULY | \$ \$ | 43,822.68 | _ | 43,848.22 | - | 71,259.56 | \$88,829.01 | <u> </u> | | \$ | 91,007.71 | \$ | | | 89,668.92 | _ | 135,081.86 | \$ | 106,604.47 |
| AUGUST | \$ | 51,914.05 | \$ | | \$ | 80,724.48 | \$103,831.95 | \$ \$ | 111,787.39 | \$ | 90,974.37 | \$ | | \$ | 94,808.25 | _ | 136,085.79 | \$ | 95,500.92 |
| SEPTEMBER | \$ | 45,085.51 | - | 77,573.12 | <u> </u> | 75,928.35 | \$71,760.72 | \$ | 89,163.84 | \$ | 114,839.93 | | | \$ | 99,007.81 | | 128,691.23 | \$ | 106,602.50 |
| OCTOBER | \$ | 62,586.96 | \$ \$ | 78,223.81 | \$ | 64,421.97 | \$67,912.08 | \$ | 71,058.32 | \$ | 88,227.22 | \$ | 103,528.65 | \$ | 93,998.21 | \$ | 122,277.00 | \$ | 94,452.48 |
| NOVEMBER | | | - | | <u> </u> | | \$68,664.15 | <u> </u> | | \$ | 85,219.87 | \$ | 103,329.13 | \$ | 120,964.50 | \$ | 115,299.73 | \$ | 83,620.66 |
| DECEMBER | \$ | 42,478.02 | \$ | 67,894.53 | \$ | 70,109.29 | | \$ | 77,700.65 | \$ | 90,975.56 | | 93,726.35 | \$ | 95,136.90 | \$ | 132,492.92 | \$ | 100,329.52 |
| DECEMBER | \$ | 37,644.94 | \$ | 54,665.88 | \$ | 64,491.24 | \$65,970.79 | \$ | 71,088.08 | \$ | 87,086.86 | \$ | 88,085.13 | \$ | 93,788.01 | \$ | 89,362.16 | \$ | 116,462.45 |
| YEARLY TOTAL | \$ | 495,658.40 | \$ | 619,366.27 | \$ | 778,896.94 | \$852,489.12 | \$ | 1,005,863.58 | \$ | 1,105,346.53 | \$ | 1,135,861.06 | \$ 1 | ,063,871.77 | \$ | 1,298,856.83 | \$1 | ,159,355.84 |
| | | 2009 | | 2010 | | 2011 | 2012 | | 2013 | | 2014 | | 2015 | | 2016 | | 2017 | | 2018 |
| JANUARY | \$ | 87,058.36 | \$ | 98,797.30 | \$ | 93,568.93 | \$ 122,959.56 | \$ | 101,963.52 | \$ | 106,908.64 | \$ | | | | | | | ·····. |
| FEBRUARY | \$ | 103,484.37 | \$ | 122,425.01 | \$ | 98,617.91 | \$ 130,592.70 | \$ | 84,950.58 | \$ | 111,395.05 | | 108,102.01 | | | | | | |
| MARCH | \$ | 106,133.80 | \$ | 97,223.36 | \$ | 123,655.30 | \$ 130,540.42 | \$ | 89,897.89 | \$ | 107,789.42 | \$ | 97,758.36 | | · · · · · · · · · · · · · · · · · · · | | | | |
| APRIL | \$ | 131,183.50 | \$ | 147,129.46 | _ | 141,216.66 | \$ 166,930.70 | \$ | 127,011.20 | | 172,086.66 | | | | | | | | |
| MAY | \$ | 124,347.50 | | 140,099.75 | | 148,155.80 | \$ 145,100.30 | \$ | 114,744.33 | \$ | 137,305.59 | | | | | | | | |
| JUNE | \$ | 128,926.73 | \$ | 156,904.04 | \$ | 165,434.81 | \$ 156,556.28 | \$ | 149,278.38 | \$ | 149,761.84 | \$ | | | - | | | | |
| JULY | \$ | 138,948.38 | | 155,002.42 | \$ | 166,721.40 | \$ 142,543.24 | \$ | 139,764.87 | \$ | 155,951.38 | \$ | 163,931.64 | | | | | | **** |
| AUGUST | \$ | 138,546.34 | \$ | 159,398.89 | \$ | 189,029.54 | \$ 144,944.86 | \$ | 138,508.95 | \$ | 141,828.40 | | | | | | 10 MARPHAN - A | | |
| SEPTEMBER | \$ | 110,943.01 | | 139,077.22 | | 183,172.65 | \$ 137,762.39 | \$ | 123,496.85 | \$ | 134,695.73 | | | | | | | | |
| OCTOBER | \$ | 103,998.14 | ******** | 106,852.14 | \$ | 150,626.03 | \$ 136,406.87 | \$ | 118,284.80 | <u></u> | 131,945.61 | • | | | | | | | |
| NOVEMBER | \$ | 117,095.86 | | 111,906.42 | \$ | 169,407.63 | \$ 139,934.80 | \$ | 133,540.36 | \$ | 159,367.06 | | | | | | - | | |
| DECEMBER | \$ | 107,900.37 | | 110,667.80 | \$ | 151,081.34 | \$ 112,969.35 | \$ | 124,889.36 | \$ | 120,067.79 | | | | | | | | |
| YEARLY TOTAL | \$ 1 | 1,398,566.36 | \$ 1 | 545,483.81 | \$ 1 | 1,780,688.00 | \$1,667,241.47 | \$ | 1,446,331.09 | \$ 1 | 1 629 103 17 | ¢. | 1,307,432.10 | \$ | | \$ | | \$ | |
| I LANET TOTAL | | , = = 5,500.00 | 7,, | - 10, 100.01 | ļ., " | ,, 00,000.00 | ψ 1,001,ET 1.71 | <u> </u> | | :- | | | Montgomery | | unty Truetoe | | | Ψ | - |
| - | | | | | | | | | | | 0/12/2015 | ıu, | , workgoniery | | unty mustet | | | | |
| - | | | | | - | | | | | - 1 | 01 12/2010 | | | | | | | | |

| | | MC | ONTGOMERY COUNTY TRUSTE | E'S OFFICE | | | | |
|------|---|---|--|---------------------------------|---|---|---|--|
| | INV | | | | | | | |
| | | TT | | | I | ·· · · · · · · · · · · · · · · · · · · | 1 | |
| | | \top | | - | | | | |
| FUND | ACCOUNT | a Cd | OF ANKNAME | INVESTMENT | ACCRUED | INTEREST | TOTAL INVEST | INVESTMENT INFORMATION |
| | | | | 1100007771177 | | | 1011111111111 | THE THE THE THE TENT OF THE TE |
| | | | | \$ 5,406,033,31 | | | \$ 5,408.03 | 2.42 |
| | | | | | | | | |
| | | | | | | | | |
| | | | | | | | | |
| | | | | | | | | |
| | | | | | | | | |
| | | | | | | | | 2.66 Open Account 5/15/2015 |
| | | | | | | | <u> </u> | |
| | | | | | | | | |
| | | | | | | | | |
| | | | | | | | | |
| | | | | | | | | |
| | | | | | | | | 0.55 CDARS purchase 5/16/13 |
| | | 100 | PERS BANKS A TANKS | | | | | |
| | | 003 | BANK DEAMERICA | | | | | |
| | | 003 | BANK OF AMERICA | | | | | |
| | | 003 | BANK OF AMERICA | | | | | |
| 101 | | 100 | STEPFENSING. | | | | | 3.79 Renewal of CD in June, 2015 change Interest payments to June and December. |
| 151 | | | | | | | | |
| 101 | | | | | | | · · · · · · · · · · · · · · · · · · · | |
| 151 | 11300-014 | | | | | | 1 | |
| ALL | 11300-015 | | | \$ 8,926,519.46 | \$ 2,067.09 | | \$ 8,928,58 | 6.55 |
| 101 | 11300-016 | | | \$ 11,137,507.59 | | | \$ 11,140,31 | 0.49 |
| 363 | 11300-017 | | | | | | \$ 22,89 | 6.59 |
| 151 | 11300-018 | | | \$ 211,380,33 | \$ 34.75 | | \$ 211,41 | 5.08 |
| 101 | 11300-019 | | | | | | \$ 46,47 | 1.99 |
| 204 | 11300-021 | | | \$ 421,651.24 | \$ 69.31 | | \$ 421,72 | 0.55 |
| 171 | 11300-024 | | | | | | \$ 2,580,78 | 4.33 |
| | | | | \$ 116,223,620.54 | \$ 31,544.95 | \$ - | \$ 116,255,16 | 5.49 |
| | | | TOTAL INTEREST REVENUE | • | | \$ 31,544.95 | | |
| | | \sqcap | | | | | | |
| | | \sqcap | | | Brenda E. Radford | d, Montgomery C | ounty Trustee | 11/2010 BofA New Banking Services Agreement Began. 11131 now non-interest bearing account. |
| | | 1 | | | | 10/26/2015 | | |
| | | \top | | `` | | | | |
| | | \sqcap | The second of th | | | | | |
| | | 1 1 | | | | | | |
| | | \top | PRODUCT SERVICE AND | | | - | | |
| | 151 101 151 ALL 101 363 151 101 204 | FUND ACCOUNT CODE NUMBER. 101 11130-003 101 11130-006 101 11130-008 101 11130-022 101 11130-023 171 11130-024 101 11300-001 151 11300-001 101 11300-002 101 11300-004 101 11300-005 ALL 11300-005 ALL 11300-006 101 11300-007 171 11300-018 151 11300-014 151 11300-014 151 11300-014 151 11300-014 151 11300-015 101 11300-014 151 11300-015 101 11300-016 363 11300-017 151 11300-018 101 11300-018 101 11300-019 204 11300-021 | INVES INVE | INVESTMENTS-SEPTEMBER, 2015 INT | ### FUND ACCOUNT ACC STANKNAME INVESTMENT | INVESTMENTS-SEPTEMBER, 2015 INTEREST REPORT | INVESTMENTS-SEPTEMBER, 2015 INTEREST REPORT | INVESTMENTS-SEPTEMBER, 2016 INTEREST REPORT |



| Project Name: Public Safety Retaining Wall Reinforcements | Architect/Engineer K&S Engineering | General Contractor: Neely Engr & Contracting |
|---|---------------------------------------|---|
| Project Status: Complete | Contract Date: 6/19/2015 | Contract Completion Date: 7/31/2015 |
| Budget: \$70,000 | Current Contract Amount: \$28,188 | Percent Complete: 100% |

Comments:

· Project has been completed.









| Project Name: RichEllen Park Phase 2 | Architect/Engineer: SSR | General Contractor: Alliance Corporation |
|---|---|---|
| Project Status: In Construction | Contract Date: 4/29/2014 | Contract Completion Date: 06/15/2015 |
| | Current Contract Amount: \$6,586,477 | Percent Complete: 98% |

Comments:

- Ribbon cutting was held on October 19th.
- Contractor still working to complete punch list items.
 Additional seeding operations will be completed next spring.












| Project Name: EMS St.21 Peachers Mill | Architect/Engineer: Violette Architecture | General Contractor: Carter Douglas |
|--|--|---------------------------------------|
| Project Status: In Construction | Contract Date: 1/29/2015 | Contract Completion Date: 10/03/2015 |
| Budget: \$464,890 | Current Contract Amount: \$408,700 | Percent Complete: 98% |

Comments:

- Contractor finalizing punch list work.
- Montgomery County updating phones, data, and additional painting.









| Project Name: EMS St.30 Int. Blvd. | Architect/Engineer: Violette Architecture | General Contractor: Southland Constructors |
|---------------------------------------|--|---|
| Project Status: In Construction | Contract Date: 1/8/2015 | Contract Completion Date: 10/30/2015 |
| Budget: \$1,400,000 (County) | Current Contract Amount: \$1,275,220 | Percent Complete: 95% |

Comments:

- Contractor finalizing work over the next few weeks.
- Quality of construction has been great.
- Plan to have opening ceremony toward the beginning of December.













| Project Name: Public Safety HVAC Renov | Architect/Engineer: WBW Engineering | General Contractor: Morton Mechanical |
|---|--|--|
| Project Status: Construction | Contract Date: 9/29/2015 | Contract Completion Date: 1/9/2016 |
| Budget: \$800,000 | Current Contract Amount: \$ 547,987 | Percent Complete: 10% |

- · Construction will be ongoing from Sept thru January.
- · Currently working on 3rd floor and will be moving throughout the building replacing HVAC systems.









| Project Name: Jail Roof Replacement | Architect/Engineer: Lyle Cook Martin | General Contractor: Modern Heating, Cooling, Roofing |
|--|---|---|
| | | |
| Project Status: Post-Bid | Contract Date: 10/23/2015 | Contract Completion Date: TBD |
| | Current Contract Amount: \$ 431,000 | Percent Complete: |

- Construction work will begin in March of 2016. Bidding contractors were not able to start work this year.
 Coordinating construction and access with the timing of the Jail Parking Garage repairs.







| Project Name: Jail Parking Garage | Architect/Engineer: BWSC | General Contractor: TBD |
|--------------------------------------|-----------------------------|---|
| Project Status: Design | Contract Date: | Contract Completion Date: Sumer 2016 |
| Budget: \$1,800,000.00 | Current Contract Amount: | Percent Complete: 95% |

Comments:

- · Concrete Deck Renovation design is being finalized.
- Project to be bid early 2016 to be ready for spring construction temperatures.





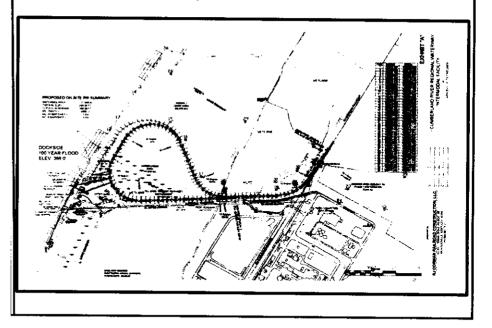




| Project Name: Cumberland River Port | Architect/Engineer: | General Contractor; R.J. Corman |
|--|--------------------------|------------------------------------|
| Project Status: Environmental/Contract | Contract Date: | Contract Completion Date: |
| Budget: \$6 mil grant + \$1.5 mil private | Current Contract Amount: | Percent Complete: 85% |

Comments:

- Leasing agreement between MCG, Corman, and Nyrstar still to be finalized.
- RJ Corman is progressing with Environmental Phase under their own cost. Environmental approvals expected around Feb 2016.
- · Construction commencement date currently unknown.






| Project Name: | Architect/Engineer: | General Contractor: |
|------------------------|--------------------------------|---------------------------|
| Lafayette Road | Gresham, Smith & Partners | TBD |
| Project Status: | Contract Date: | Contract Completion Date: |
| Environmental | TBD | N/A |
| Budget: \$1,397,000 | Current Contract Amount: \$ | Percent Complete: 90% |

Comments:


- Environmental reports have been sent to TDOT for review and approval.
- · Awaiting official approval of additional FLAP Grant funding.



| Project Name: Oakland Road | Architect/Engineer: Neel Schaffer | General Contractor: TBD |
|------------------------------------|--------------------------------------|----------------------------------|
| Project Status: ROW Acquisition | Contract Date: TBD | Contract Completion Date: TBD |
| Budget: \$3,825,000 | Current Contract Amount: | Percent Complete: 10% |

Comments:

- ROW acquisition is to commence as soon as land appraisals have been approved by TDOT.
- Construction to possibly begin next summer pending ROW acquisition phase.

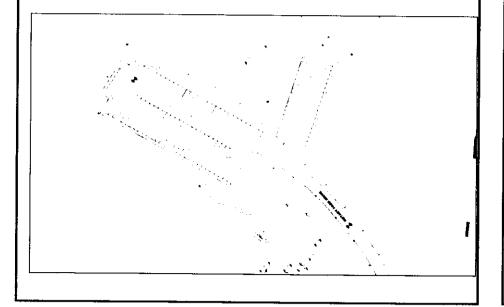




| Project Name: | Architect/Engineer: | General Contractor: |
|---------------------|--------------------------|---------------------------|
| Rotary Park Parking | Moore Design | TBD |
| Improvements | | |
| Project Status: | Contract Date: | Contract Completion Date: |
| Design | TBD | N/A |
| Budget: | Current Contract Amount: | Percent Complete: |
| Design Only | \$ | 30% |

Comments:

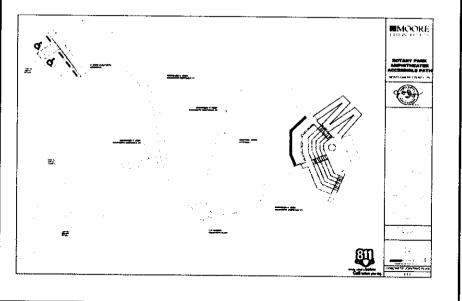
- Designing parking lot and roadway improvements for increased user demand.
- Increases capacity parkwide to approximately 200 marked spaces from the current 80 +/- unmarked paved spaces.



| Architect/Engineer: | General Contractor: |
|--------------------------|----------------------------------|
| Moore Design | TBD |
| Contract Date: | Contract Completion Date: |
| TBD | TBD |
| Current Contract Amount: | Percent Complete: 100% |
| | Moore Design Contract Date: TBD |

Comments

- Project is ready to bid in early Spring 2016.
- · Completes ADA requirements to reopen Ampitheater.





| Project Name: EMS Station 31 | Architect/Engineer: Violette Architecture | General Contractor: TBD |
|----------------------------------|---|-------------------------------|
| Project Status: Survey/Design | Contract Date: TBD | Contract Completion Date: N/A |
| Budget: \$115,000 (Design) | Current Contract Amount: | Percent Complete: 10% |

· Schematic floorplan and elevation layouts have been approved and moving forward with design plans.

| Project Name: | Architect/Engineer: | General Contractor: |
|-------------------------------|--------------------------|---------------------------|
| Greenway - Phase I | Clarks & Associates | TBD |
| Project Status: | Contract Date: | Contract Completion Date: |
| Survey/Design | TBD | TBD |
| Budget: \$110,000 (Design) | Current Contract Amount: | Percent Complete: 5% |

Comments:

- · Survey work is complete.
- · Schematic Master Planning design has started.

| Project Name: | Architect/Engineer: | General Contractor: |
|---------------------------------|--------------------------|---------------------------|
| I.T. / Flex Space Renovation at | Lyle Cook Martin | TBD |
| Veterans Plaza | | |
| Project Status: | Contract Date: | Contract Completion Date: |
| Schematic Design | TBD | N/A |
| Budget: | Current Contract Amount: | Percent Complete: |
| \$725,000.00 | \$ | 10% |
| | | |

Comments:

Architect working on proposed layouts for I.T. space and flex space in Old Career Center.

| Project Name: | Architect/Engineer: | General Contractor: |
|-------------------------------|--------------------------------|---------------------------|
| Courts Center Renovation | Rufus Johnson | TBD |
| Project Status: | Contract Date: | Contract Completion Date: |
| Needs Assessment | TBD | TBD |
| Budget: \$200,000 (Design) | Current Contract Amount: \$ | Percent Complete: 85% |

- Designer and County Staff have reviewed the existing conditions and current use of the entire Courts Complex and have evaluated areas that can be reprogrammed or optomized. Meetings have been held with each department for discussion and imput. Final meetings are to be held with departments to formalize a proposed plan.
- Design work will proceed after Needs Assessment has been finalized. Roof and window leak issues are to be addressed within the design plans.

TO THE HONORABLE MEMBERS

OF THE BOARD OF COUNTY COMMISSIONERS

ASSEMBLED

THIS, THE NINTH DAY OF NOVEMBER, 2015

THIS REPORT COVERS WORK DONE IN JULY, AUGUST, AND SEPTEMBER, THE FIRST QUARTER OF THE FISCAL YEAR.

GRADE & DRAINAGE - NEW CONSTRUCTION

None this quarter

BRIDGES & CULVERTS

Louise Creek Road Budds Creek Road Cooper Creek Road

Installed metal pipes on the following roads:

| Cumberland Heights Rd. | 20'-15" | Pipe |
|------------------------|------------------|-------|
| | | |
| River Road | 40'-36" | Pipe |
| Brown Cem. Rd. | 20'-18" | Ding. |
| Drown Cem. Ru. | 20 -10 | Pipe |
| Sango Rd. | 10'-15" | Pipe |
| 01111 40 | 5. 10. | n. |
| Old Hwy 48 | 7' -18'' | Pipe |
| Lake Road | 5'-15" | Pipe |
| | | |
| Ramery Rd | 7'-18" | Pipe |
| Malkowski Rd | 20'-30" | Pipe |
| Walkowski Ku | 20 -30 | Tipe |
| N. Hinton Rd | 20'-15" | Pipe |
| | 20'-15" | |
| Shelton Ferry Rd | 20'-15" | Pipe |
| XX | 5) 159 | m: |
| Hutcheson Lane | 5'-15" | Pipe |
| Old Clarksville Pike | 20'-15 6'-15" | Pipe |
| Old Clarksville Tike | 0 10 | |
| Sango Road/Maxshire Ct | 4'-24" | Pipe |
| | 4'-18" | |
| Old Dover Road | 4'-18" | Pipe |
| Shady Grove Rd | 20'-15" | Pipe |
| Sidely Oroto Itu | 20'-15" | |
| Bridgewood Rd | 6'-15" | Pipe |
| | 0. 10. | n. |
| Johnson Rd | 8'-18" | Pipe |

GUARDRAILS:

None This Quarter

PROJECTS:

None This Quarter

ROADS HOT MIXED:

Twelve and thirty-seven hundredths (12.37) miles of the following county roads were hot mixed.

| Kay Rd. | .26 Mile |
|-------------------------|------------|
| Martin Rd. | .54 Mile |
| Benton Ridge Rd. | .32 Mile |
| Tarsus Road | .08 Mile |
| Tarsus church Rd. | .84 Mile |
| Elmwood Rd. | .24 Mile |
| Old Marion Rd. | .30 Mile |
| West Elmwood Rd. | .13 Mile |
| Huggins Lane | .37 Mile |
| Huggins Road | .68 Mile |
| Neblett Road | .03 Mile |
| Seven Mile Ferry Rd. | 1 .87 Mile |
| Brown Cem. Rd. | .20 Mile |
| Edwards Lane | .09 Mile |
| Edwards Road | .54 Mile |
| Laurelwood Ct. | .04 Mile |
| McGregor Road State Aid | 2.61 Mile |
| Palmyra Road State Aid | 3.23 Mile |
| | |

ROADS OILED & CHIPPED:

None This Quarter.

TRAFFIC CONTROL:

| 51 |
|----------------|
| 40 |
| 16 |
| 2 |
| 15 |
| 1 |
| 6 |
| 3 |
| 2 |
| 3 |
| 1 |
| $\overline{2}$ |
| 1 |
| 2 |
| |

• ROADS STRIPED:

Thirty-seven and seventy-nine hundredths (37.79) miles of the following county road were striped;

| Seven Mile Ferry Road | 1.78 |
|-----------------------|------|
| McGregor Rd. | 3.70 |
| Palmyra Rd | 3.02 |
| Vernon Creek Rd. | 4.80 |
| Dean Rd. | 1.60 |
| Elmwood Rd. | .25 |
| Huggins Rd. | .77 |
| Louise Creek Rd. | 3.30 |
| Cunningham View Rd. | .50 |
| Tarsus Church Rd. | .70 |
| N. Liberty Church Rd. | 1.56 |
| S. Liberty Church Rd. | 2.10 |
| Tommy Oliver Rd. | .91 |
| Guthrie Rd. | 5.47 |
| Kirkwood Rd. | 4.08 |
| Dudley Rd. | 1.15 |
| Buck Rd. | 2.10 |
| | |

Two thousand, one hundred eighty (2,180) gallons yellow, two thousand one hundred eighty (2,180) gallons white, and 18,000 lbs. beads were used in striping the above roads.

ASPHALT PURCHASED:

| Hot Mix | 8,949.89 | Tons |
|--|----------|------|
| Mcgregor Rd. SA-63027 (2) State Aid | 2,568.57 | Tons |
| Palmyra Rd. SA-63039 (4) State Aid | 4,174.02 | Tons |
| SS-1 State Aid | 1579.693 | Gal. |
| RS-2 | 5334.120 | Gal. |
| SS-1 | 2491.145 | Gal. |

CRUSHED STONE:

Two thousand two hundred thirty-two and eighty-eight hundredths (2,232.88) tons of crushed stone were hauled and placed on the county roads.

ROADS

| 8/18 | Shelton Ferry Rd. | 21.67 |
|------|----------------------|-------|
| | Guthrie Rd. | 12.70 |
| 8/18 | Dunbar Rd. | 10.41 |
| 8/18 | Old Clarksville Pike | 54.29 |
| 8/11 | Sugar Creek Rd. | 9.93 |

CRUSHED STONE(CONT)

| 8/11 | Glenraven Dr. | 10.36 |
|------|--------------------------|---------|
| 8/11 | Devers Road | 6.59 |
| 7/31 | Berkley Hills | 21.37 |
| 7/31 | Makowski Rd. | 12.09 |
| 7/31 | McAdoo Creek Rd. | 10.29 |
| 7/28 | General Roads | 9.64 |
| 7/28 | Farmers Rd. | 6.57 |
| 7/28 | Kendall Dr. | 5.99 |
| 7/14 | River Rd. | 142.15 |
| 7/14 | Cumberland Heights Rd. | 10.85 |
| 7/21 | Brown Cem. Rd. | 10.03 |
| 7/21 | Old Dover Rd. | 5.74 |
| 7/21 | River Rd. | 40.59 |
| 8/31 | Garwood Road | 10.30 |
| 8/28 | Jarrell Ridge Rd. | 18.32 |
| 9/8 | Wonderboy Court | 9.81 |
| 9/15 | McGregor Rd. (State Aid) | 1005.96 |
| 9/22 | McGregor Rd. | 10.02 |
| 9/22 | Corporate Parkway Blvd | 30.91 |
| 9/22 | McGregor Rd. (State Aid) | 46.47 |
| 9/15 | Palmyra Road (State Aid) | 699.83 |

TOTAL TONS 2232.88

Crushed stone is placed as needed on county roads; right-of way maintenance and patching continues daily.

Respectfully submitted,

MONTGOMERY COUNTY HIGHWAY DEPARTMENT

Highway Supervisor

MF:ka

TO THE HONORABLE COURT OF MONTGOMERY COUNTY

AMENDMENT

. .

CLARKSVILLE, TENNESSEE

I RESPECTFULLY SUBMIT THE FOLLOWING REPORT SHOWING THE RECEIPTS AND DISBURSEMENTS OF THE GENERAL ROAD FUNDS FOR THE QUARTER ENDING 30-Sep-15

BEGINNING BANK BALANCE

\$ 3,998,367.90

| | | JULY | AUGUST | SE | PTEMBER | TOTAL |
|--------|--------------------------|------------------|------------------|----|------------|------------------|
| 40110 | CURRENT PROPERTY TAX | | | | | \$ - |
| 40110- | 2 PUBLIC UTILITIES | | | | | |
| 40120 | TRUSTEE COL. PR. YEAR | | \$ 16,037.94 | \$ | 20,131.58 | \$ 36,169.52 |
| 40125 | TRUSTEES BANKRUPT | | \$ 250.40 | \$ | 261.91 | \$ 512.31 |
| 40140- | 3 TRUSTEE-INT. & PENALTY | \$ 2,853.20 | \$ 3,469.30 | \$ | 5,213.61 | \$ 11,536.11 |
| 40150 | PICKUP TAXES | | | | | |
| 40270 | BUSINESS TAX | | \$ 3,221.32 | \$ | 2,799.91 | \$ 6,021.23 |
| 40280 | SERVANCE TAX | | | | | |
| 40320 | BANK EXCISE TAX | | | | | |
| 43380 | VENDING MACHINE COM | | | | | |
| 44135 | SALE OF GASOLINE | | \$ 1,486.30 | \$ | 1,601.28 | \$ 3,087.58 |
| 44170 | MISCELLANEOUS | | \$ 306.80 | \$ | 477.80 | \$ 784.60 |
| 44145 | SALE OF RECYCL MAT. | | | | | |
| 44530 | SALE OF EQUIPMENT | | | | | |
| 46410 | BRIDGE PROGRAM | | | | | |
| 46420 | STATE AID PROGRAM | | | | | |
| 46920 | GASOLINE TAX | | \$ 274,894.30 | \$ | 253,377.44 | \$ 528,271.74 |
| 46930 | GASOLINE INSPECTION FEE | | \$ 10,362.04 | \$ | 10,362.04 | \$ 20,724.08 |
| 47590 | FEDERAL THRU STATE | | | | | |
| 44990 | OTHER LOCAL REVENUE | | | | | |
| 44520 | INSURANCE RECOVERY | | | | | |
| 47230 | DISASTER RELIEF | | | | | |
| 48120 | PAVING AND MAINTENANCE | | | | | \$ - |
| 49700 | INSURANCE RECOVERY | | \$ 924.19 | | | |
| 11410 | ACCOUNTS RECEIVABLES | \$ 352,973.02 | \$ 962.62 | | | \$ 353,935.64 |
| тот | TAL REVENUE | \$ 355,826.22 | \$ 311,915.21 | \$ | 294,225.57 | \$ 961,967.00 |

EXPENDATURES: JULY, AUGUST, AND SEPT., 2015

| GENERAL ADMINISTRATION - 61000 | | JULY | , | AUGUST | SE | PTEMBER | | TOTALS |
|---|----------------------|---|--|---|------------------------------|--|---|--|
| 101 COUNTY OFFICIAL | \$ | 8,567.60 | \$ | 8,567.60 | \$ | 8,567.60 | \$ | 25,702.80 |
| 103 ASSISTANT | \$ | 5,303.22 | \$ | 5,096.88 | \$ | 5,053.09 | \$ | 15,453.19 |
| 119 ACCOUNTANT/BOOKKEEPER | \$ | 3,490.37 | \$ | 3,355.81 | \$ | 3,326.41 | \$ | 10,172.59 |
| 161 SECRETARY | \$ | 2,873.02 | \$ | 2,761.40 | \$ | 2,737.60 | \$ | 8,372.02 |
| 162 PURCHASING CLERK | \$ | 2,867.94 | \$ | 2,756.60 | \$ | 2,732.80 | \$ | 8,357.34 |
| 187 OVERTIME | \$ | 30.87 | \$ | 31.51 | \$ | 12.83 900.00 | \$ | 75.21 900.00 |
| 191 COMMISSIONERS | ø | 1 277 17 | Φ | 1,326.81 | \$ \$ | 1,365.44 | \$ \$ | 4,069.72 |
| 201 SOICIAL SECURITY 204 STATE RETIREMENT | \$ \$ | 1,377.47 3,196.99 | \$ \$ | 3,119.15 | φ \$ | 3,099.88 | \$ | 9,416.02 |
| 204 STATE RETIREMENT 206 LIFE INSURANCE | \$ | 22.00 | \$ | 22.00 | \$ | 22.00 | \$ | 66.00 |
| 207 MEDICAL INSURANCE | \$ | 4,362.72 | \$ | 4,362.72 | \$ | 4,362.72 | \$ | 13,088.16 |
| 212 EMPLOYER MEDICARE | \$ | 322.16 | \$ | 310.29 | \$ | 319.35 | \$ | 951.80 |
| 320 DUES & MEMBERSHIP | \$ | 3,800.00 | \$ | 150.00 | | | \$ | 3,950.00 |
| 331 LEGAL SERVICES | | | | | | | \$ | - |
| 336 R & M SERVICE EQUIPT. | | | | | | | \$ | - |
| 337 R & M SERV-OFFICE EQUIPMENT | | | | | | | \$ | - |
| 347 PEST CONTROL | | | | | | | \$ | - |
| 348 POSTAL CHARGES | | | | | | | \$ | - |
| 349 PRINTING STAT. FORMS | \$ | 196.30 | \$ | 196.30 | \$ | 416.30 | э \$ | 808.90 |
| 351 RENTALS 355 TRAVEL | Ф | 190.30 | Ψ | 190.50 | Ψ | 410.50 | \$ | - |
| 356 TUITION | | | | | | | \$ | |
| 399 OTHER CONTRACTED SERV. | \$ | 179.50 | | | \$ | 181.95 | \$ | 361.45 |
| 410 CUSTODIAN SUPPLIES | • | | | | | | \$ | - |
| 411 DATA PROCESSING SUPPLIES | | | | | | | \$ | - |
| 413 DRUGS & MEDICAL SUPPLIES | \$ | 122.71 | \$ | 151.91 | \$ | 164.03 | \$ | 438.65 |
| 414 DUPLICATING SUPPLIES | | | | | | | \$ | - |
| 422 FOOD SUPPLIES | | | | | | | \$ | - |
| 432 LIBRARY BOOKS | | | • | 0.40.00 | | | \$ | |
| 435 OFFICE SUPPLIES | | | \$ \$ | 249.88 | ¢ | 223.36 | \$ \$ | 249.88 521.64 |
| 499 OTHER SUPPLIES & MATERIALS | | | Ċ | 298.28 | \$ | | | |
| TOTAL 61000 | \$ | 36,712.87 | \$ | 32,757.14 | \$ | 33,485.36 | \$ | 102,955.37 |
| HIGHWAY BRIDGE MAINTENANCE - 62000 | | | | | | | | • |
| 141 FOREMEN | \$ | 37,507.65 | \$ | 35,050.69 | \$ | 34,991.57 | \$ | 107,549.91 |
| 142 MECHANICS | \$ | 9,007.47 | \$ | 8,656.60 | \$ | 8,582.40 | \$ | 26,246.47 |
| 144 EQUIPMENT OP. HEAVY | \$ | 39,452.80 | \$ | 37,884.20 | \$ | 37,560.00 | \$ | 114,897.00 |
| 145 EQUIPMENT OP. LIGHT | \$ | 15,096.10 | \$ | 14,508.61 | • | 44 204 00 | - | 43,988.73 |
| 147 TRUCK DRIVERS | • | 10,000.10 | Ψ | 14,000.01 | \$ | 14,384.02 | \$ | , |
| 149 LABORERS | \$ | 38,667.22 | \$ | 35,236.59 | \$ | 36,760.01 | \$ | 110,663.82 |
| 168 PART TIME | \$ | 38,667.22 8,478.30 | \$ | 35,236.59 8,123.67 | \$ \$ | 36,760.01 8,025.24 | \$ | 110,663.82 24,627.21 |
| | \$ \$ | 38,667.22 8,478.30 5,601.58 | \$ \$ \$ | 35,236.59 8,123.67 5,097.71 | \$ \$ | 36,760.01 8,025.24 4,913.50 | \$ \$ \$ | 110,663.82 24,627.21 15,612.79 |
| 187 OVERTIME | \$ \$ \$ | 38,667.22 8,478.30 5,601.58 813.62 | \$ \$ \$ \$ | 35,236.59 8,123.67 5,097.71 738.29 | \$ \$ \$ \$ | 36,760.01 8,025.24 4,913.50 714.30 | \$ \$ \$ | 110,663.82 24,627.21 15,612.79 2,266.21 |
| 201 SOCIAL SECURITY | \$ \$ \$ | 38,667.22 8,478.30 5,601.58 813.62 9,244.59 | \$ \$ \$ \$ \$ | 35,236.59 8,123.67 5,097.71 738.29 8,405.31 | \$ \$ \$ \$ | 36,760.01 8,025.24 4,913.50 714.30 8,446.68 | \$ \$ \$ \$ \$ | 110,663.82 24,627.21 15,612.79 2,266.21 26,096.58 |
| 201 SOCIAL SECURITY 204 STATE RETIREMENT | \$ \$ \$ \$ \$ | 38,667.22 8,478.30 5,601.58 813.62 9,244.59 20,278.31 | \$ \$ \$ \$ \$ \$ | 35,236.59 8,123.67 5,097.71 738.29 8,405.31 19,075.94 | \$ \$ \$ \$ \$ | 36,760.01 8,025.24 4,913.50 714.30 8,446.68 18,955.79 | \$ \$ \$ \$ \$ \$ | 110,663.82 24,627.21 15,612.79 2,266.21 26,096.58 58,310.04 |
| 201 SOCIAL SECURITY 204 STATE RETIREMENT 206 LIFE INSURANCE | \$ \$ \$ \$ \$ | 38,667.22 8,478.30 5,601.58 813.62 9,244.59 20,278.31 218.90 | \$ \$ \$ \$ \$ \$ \$ | 35,236.59 8,123.67 5,097.71 738.29 8,405.31 19,075.94 220.55 | \$ \$ \$ \$ \$ \$ \$ | 36,760.01 8,025.24 4,913.50 714.30 8,446.68 18,955.79 219.23 | \$ \$ \$ \$ \$ \$ \$ | 110,663.82 24,627.21 15,612.79 2,266.21 26,096.58 58,310.04 658.68 |
| 201 SOCIAL SECURITY 204 STATE RETIREMENT 206 LIFE INSURANCE 207 MEDIAL INSURANCE | \$ \$ \$ \$ \$ | 38,667.22 8,478.30 5,601.58 813.62 9,244.59 20,278.31 218.90 38,404.36 | \$ \$ \$ \$ \$ \$ \$ \$ \$ | 35,236.59 8,123.67 5,097.71 738.29 8,405.31 19,075.94 220.55 37,712.39 | \$ \$ \$ \$ \$ \$ \$ \$ \$ | 36,760.01 8,025.24 4,913.50 714.30 8,446.68 18,955.79 219.23 37,764.99 | \$ \$ \$ \$ \$ \$ \$ \$ \$ | 110,663.82 24,627.21 15,612.79 2,266.21 26,096.58 58,310.04 658.68 113,881.74 |
| 201 SOCIAL SECURITY 204 STATE RETIREMENT 206 LIFE INSURANCE 207 MEDIAL INSURANCE 212 EMPLOYER MEDICARE | \$ \$ \$ \$ \$ \$ \$ | 38,667.22 8,478.30 5,601.58 813.62 9,244.59 20,278.31 218.90 | \$ \$ \$ \$ \$ \$ \$ \$ \$ | 35,236.59 8,123.67 5,097.71 738.29 8,405.31 19,075.94 220.55 | \$ \$ \$ \$ \$ \$ \$ \$ \$ | 36,760.01 8,025.24 4,913.50 714.30 8,446.68 18,955.79 219.23 37,764.99 | \$ \$ \$ \$ \$ \$ \$ | 110,663.82 24,627.21 15,612.79 2,266.21 26,096.58 58,310.04 658.68 |
| 201 SOCIAL SECURITY 204 STATE RETIREMENT 206 LIFE INSURANCE 207 MEDIAL INSURANCE | \$ \$ \$ \$ \$ \$ \$ | 38,667.22 8,478.30 5,601.58 813.62 9,244.59 20,278.31 218.90 38,404.36 | \$ \$ \$ \$ \$ \$ \$ \$ \$ | 35,236.59 8,123.67 5,097.71 738.29 8,405.31 19,075.94 220.55 37,712.39 | \$ \$ \$ \$ \$ \$ \$ \$ \$ | 36,760.01 8,025.24 4,913.50 714.30 8,446.68 18,955.79 219.23 37,764.99 | *** | 110,663.82 24,627.21 15,612.79 2,266.21 26,096.58 58,310.04 658.68 113,881.74 |
| 201 SOCIAL SECURITY 204 STATE RETIREMENT 206 LIFE INSURANCE 207 MEDIAL INSURANCE 212 EMPLOYER MEDICARE 322 DRUG TESTING | \$ \$ \$ \$ \$ \$ \$ | 38,667.22 8,478.30 5,601.58 813.62 9,244.59 20,278.31 218.90 38,404.36 | \$ \$ \$ \$ \$ \$ \$ \$ \$ | 35,236.59 8,123.67 5,097.71 738.29 8,405.31 19,075.94 220.55 37,712.39 | \$ \$ \$ \$ \$ \$ \$ \$ \$ | 36,760.01 8,025.24 4,913.50 714.30 8,446.68 18,955.79 219.23 37,764.99 | *** | 110,663.82 24,627.21 15,612.79 2,266.21 26,096.58 58,310.04 658.68 113,881.74 |
| 201 SOCIAL SECURITY 204 STATE RETIREMENT 206 LIFE INSURANCE 207 MEDIAL INSURANCE 212 EMPLOYER MEDICARE 322 DRUG TESTING 340 MEDICAL & DENTAL SERV. 351 RENTALS 356 TUITION | * * * * * * * * | 38,667.22 8,478.30 5,601.58 813.62 9,244.59 20,278.31 218.90 38,404.36 2,162.13 | \$ \$ \$ \$ \$ \$ \$ \$ \$ \$ | 35,236.59 8,123.67 5,097.71 738.29 8,405.31 19,075.94 220.55 37,712.39 1,965.75 | \$ \$ \$ \$ \$ \$ \$ \$ \$ | 36,760.01 8,025.24 4,913.50 714.30 8,446.68 18,955.79 219.23 37,764.99 1,975.45 | *** | 110,663.82 24,627.21 15,612.79 2,266.21 26,096.58 58,310.04 658.68 113,881.74 6,103.33 |
| 201 SOCIAL SECURITY 204 STATE RETIREMENT 206 LIFE INSURANCE 207 MEDIAL INSURANCE 212 EMPLOYER MEDICARE 322 DRUG TESTING 340 MEDICAL & DENTAL SERV. 351 RENTALS 356 TUITION 399 OTHER CONTRACTED SERVICES | *** | 38,667.22 8,478.30 5,601.58 813.62 9,244.59 20,278.31 218.90 38,404.36 2,162.13 | \$ \$ \$ \$ \$ \$ \$ \$ \$ \$ \$ \$ | 35,236.59 8,123.67 5,097.71 738.29 8,405.31 19,075.94 220.55 37,712.39 1,965.75 | \$\$\$\$\$\$\$\$\$\$ | 36,760.01 8,025.24 4,913.50 714.30 8,446.68 18,955.79 219.23 37,764.99 1,975.45 | *** | 110,663.82 24,627.21 15,612.79 2,266.21 26,096.58 58,310.04 658.68 113,881.74 6,103.33 |
| 201 SOCIAL SECURITY 204 STATE RETIREMENT 206 LIFE INSURANCE 207 MEDIAL INSURANCE 212 EMPLOYER MEDICARE 322 DRUG TESTING 340 MEDICAL & DENTAL SERV. 351 RENTALS 356 TUITION 399 OTHER CONTRACTED SERVICES 404 ASPHALT HOT MIX | * * * * * * * * | 38,667.22 8,478.30 5,601.58 813.62 9,244.59 20,278.31 218.90 38,404.36 2,162.13 | \$ \$ \$ \$ \$ \$ \$ \$ \$ \$ | 35,236.59 8,123.67 5,097.71 738.29 8,405.31 19,075.94 220.55 37,712.39 1,965.75 | \$\$\$\$\$\$\$\$\$ | 36,760.01 8,025.24 4,913.50 714.30 8,446.68 18,955.79 219.23 37,764.99 1,975.45 | * | 110,663.82 24,627.21 15,612.79 2,266.21 26,096.58 58,310.04 658.68 113,881.74 6,103.33 |
| 201 SOCIAL SECURITY 204 STATE RETIREMENT 206 LIFE INSURANCE 207 MEDIAL INSURANCE 212 EMPLOYER MEDICARE 322 DRUG TESTING 340 MEDICAL & DENTAL SERV. 351 RENTALS 356 TUITION 399 OTHER CONTRACTED SERVICES 404 ASPHALT HOT MIX 405 ASPHALT LIQUID | *** | 38,667.22 8,478.30 5,601.58 813.62 9,244.59 20,278.31 218.90 38,404.36 2,162.13 | \$ \$ \$ \$ \$ \$ \$ \$ \$ \$ \$ \$ | 35,236.59 8,123.67 5,097.71 738.29 8,405.31 19,075.94 220.55 37,712.39 1,965.75 | \$\$\$\$\$\$\$\$\$ \$\$\$ | 36,760.01 8,025.24 4,913.50 714.30 8,446.68 18,955.79 219.23 37,764.99 1,975.45 | **** | 110,663.82 24,627.21 15,612.79 2,266.21 26,096.58 58,310.04 658.68 113,881.74 6,103.33 |
| 201 SOCIAL SECURITY 204 STATE RETIREMENT 206 LIFE INSURANCE 207 MEDIAL INSURANCE 212 EMPLOYER MEDICARE 322 DRUG TESTING 340 MEDICAL & DENTAL SERV. 351 RENTALS 356 TUITION 399 OTHER CONTRACTED SERVICES 404 ASPHALT HOT MIX 405 ASPHALT LIQUID 408 CONCRETE | *** | 38,667.22 8,478.30 5,601.58 813.62 9,244.59 20,278.31 218.90 38,404.36 2,162.13 | \$ | 35,236.59 8,123.67 5,097.71 738.29 8,405.31 19,075.94 220.55 37,712.39 1,965.75 310.00 291,652.99 2,484.52 | \$\$\$\$\$\$\$\$ \$\$\$ | 36,760.01 8,025.24 4,913.50 714.30 8,446.68 18,955.79 219.23 37,764.99 1,975.45 140.00 82,783.10 8,008.27 | **** | 110,663.82 24,627.21 15,612.79 2,266.21 26,096.58 58,310.04 658.68 113,881.74 6,103.33 |
| 201 SOCIAL SECURITY 204 STATE RETIREMENT 206 LIFE INSURANCE 207 MEDIAL INSURANCE 212 EMPLOYER MEDICARE 322 DRUG TESTING 340 MEDICAL & DENTAL SERV. 351 RENTALS 356 TUITION 399 OTHER CONTRACTED SERVICES 404 ASPHALT HOT MIX 405 ASPHALT LIQUID 408 CONCRETE 409 CRUSHED STONE | *** | 38,667.22 8,478.30 5,601.58 813.62 9,244.59 20,278.31 218.90 38,404.36 2,162.13 | \$ | 35,236.59 8,123.67 5,097.71 738.29 8,405.31 19,075.94 220.55 37,712.39 1,965.75 | \$\$\$\$\$\$\$\$ \$\$\$ | 36,760.01 8,025.24 4,913.50 714.30 8,446.68 18,955.79 219.23 37,764.99 1,975.45 140.00 82,783.10 8,008.27 | **************** | 110,663.82 24,627.21 15,612.79 2,266.21 26,096.58 58,310.04 658.68 113,881.74 6,103.33 |
| 201 SOCIAL SECURITY 204 STATE RETIREMENT 206 LIFE INSURANCE 207 MEDIAL INSURANCE 212 EMPLOYER MEDICARE 322 DRUG TESTING 340 MEDICAL & DENTAL SERV. 351 RENTALS 356 TUITION 399 OTHER CONTRACTED SERVICES 404 ASPHALT HOT MIX 405 ASPHALT LIQUID 408 CONCRETE 409 CRUSHED STONE 419 EXPLOSIVES & DRILLING SUPPLIES | *** | 38,667.22 8,478.30 5,601.58 813.62 9,244.59 20,278.31 218.90 38,404.36 2,162.13 | *** | 35,236.59 8,123.67 5,097.71 738.29 8,405.31 19,075.94 220.55 37,712.39 1,965.75 310.00 291,652.99 2,484.52 | **** | 36,760.01 8,025.24 4,913.50 714.30 8,446.68 18,955.79 219.23 37,764.99 1,975.45 140.00 82,783.10 8,008.27 300.32 | **************** | 110,663.82 24,627.21 15,612.79 2,266.21 26,096.58 58,310.04 658.68 113,881.74 6,103.33 - - 525.00 399,734.10 8,008.27 2,484.52 3,436.16 |
| 201 SOCIAL SECURITY 204 STATE RETIREMENT 206 LIFE INSURANCE 207 MEDIAL INSURANCE 212 EMPLOYER MEDICARE 322 DRUG TESTING 340 MEDICAL & DENTAL SERV. 351 RENTALS 356 TUITION 399 OTHER CONTRACTED SERVICES 404 ASPHALT HOT MIX 405 ASPHALT LIQUID 408 CONCRETE 409 CRUSHED STONE | *** | 38,667.22 8,478.30 5,601.58 813.62 9,244.59 20,278.31 218.90 38,404.36 2,162.13 | \$ | 35,236.59 8,123.67 5,097.71 738.29 8,405.31 19,075.94 220.55 37,712.39 1,965.75 310.00 291,652.99 2,484.52 1,564.70 | **** | 36,760.01 8,025.24 4,913.50 714.30 8,446.68 18,955.79 219.23 37,764.99 1,975.45 140.00 82,783.10 8,008.27 300.32 800.00 | ϕ | 110,663.82 24,627.21 15,612.79 2,266.21 26,096.58 58,310.04 658.68 113,881.74 6,103.33 - - 525.00 399,734.10 8,008.27 2,484.52 |
| 201 SOCIAL SECURITY 204 STATE RETIREMENT 206 LIFE INSURANCE 207 MEDIAL INSURANCE 212 EMPLOYER MEDICARE 322 DRUG TESTING 340 MEDICAL & DENTAL SERV. 351 RENTALS 356 TUITION 399 OTHER CONTRACTED SERVICES 404 ASPHALT HOT MIX 405 ASPHALT LIQUID 408 CONCRETE 409 CRUSHED STONE 419 EXPLOSIVES & DRILLING SUPPLIES 420 FERTILIZER, LIME, CHEM., SEED | *** | 38,667.22 8,478.30 5,601.58 813.62 9,244.59 20,278.31 218.90 38,404.36 2,162.13 75.00 25,298.01 1,571.14 | \$ | 35,236.59 8,123.67 5,097.71 738.29 8,405.31 19,075.94 220.55 37,712.39 1,965.75 310.00 291,652.99 2,484.52 1,564.70 | **** | 36,760.01 8,025.24 4,913.50 714.30 8,446.68 18,955.79 219.23 37,764.99 1,975.45 140.00 82,783.10 8,008.27 300.32 800.00 | ϕ | 110,663.82 24,627.21 15,612.79 2,266.21 26,096.58 58,310.04 658.68 113,881.74 6,103.33 - - 525.00 399,734.10 8,008.27 2,484.52 3,436.16 |

| 445 SAND 446 SMALL TOOLS 447 STRUCTURAL STEEL 455 WOOD PRODUCTS 499 OTHER SUPPLIES & MATERIALS TOTAL 62000 | \$ | 252,975.42 | \$ \$ | 605.91 510,895.88 | • | 71.29 306,996.96 | \$ \$ \$ \$ \$ \$ \$ \$ | - - - - 677.20 1,070,868.26 |
|---|-------------------|---|----------------------------|--|---------------------------|---|-------------------------|---|
| | | • | · | | Ť | , | • | 1,010,000.20 |
| OPERATION/MAINTENANCE OF EQUIPT 63100 | | | | | | | | |
| 141 FOREMEN 142 MECHANICS 147 TRUCK DRIVERS 162 CLERICAL 187 OVERTIME 201 SOCIAL SECURITY 204 STATE RETIREMENT 206 LIFE INSURANCE 207 MEDICAL INSURANCE 212 EMPLOYER MEDICARE 322 EVALUATION & TESTING 335 R & M SERVBLDG. 336 R & M SERVVEHICLES 338 R & M SERVVEHICLES 351 RENTALS 399 OTHER CONTRACTED SERVICES 410 CUSTODIAN SUPPLIES 411 DATA PROCESSING SUPPLIES 412 DIESEL 418 EQUIPMENT & MACHINERY PARTS 422 FOOD SUPPLIES 424 GARAGE SUPPLIES 425 GASOLINE 427 ICE 433 LUBRICANTS 435 OFFICE SUPPLIES 446 SMALL TOOLS 450 TIRES & TUBES | **** | 2,866.17 12,984.59 2,452.42 2,686.46 31.68 1,238.78 2,691.81 30.80 6,376.86 289.71 159.99 80.00 11,300.33 15,559.99 216.00 370.98 1,450.00 | *** | 4,373.91 13,166.40 2,355.60 2,582.40 0.32 1,276.63 3,106.56 30.71 6,357.81 298.56 1,467.17 375.00 156.00 12,383.98 15,654.37 | **** | 15,126.41 2,336.00 2,560.00 32.00 1,361.01 3,329.74 34.87 7,463.49 318.29 844.00 699.80 582.50 11,388.89 9,441.55 722.37 11,888.60 6,749.38 1,357.46 | **** | 11,279.37 41,277.40 7,144.02 7,828.86 64.00 3,876.42 9,128.11 96.38 20,198.16 906.56 |
| 453 VEHICLE PARTS 499 OTHER SUPPLIES & MATERIALS | \$ \$ | 1,607.94 1,389.22 | | 7,769.56 10,961.09 | \$ | 7,270.34 | \$ | 12,403.46 19,839.37 |
| TOTAL 63100 | \$ | 63,783.73 | · | 1,496.08 86,057.05 | | 2,033.49 92,763.38 | \$ | 4,918.79 242,604.16 |
| TRAFFIC CONTROL - 63600 | | | | | | | | |
| 141 FOREMEN 144 HVY. EQUIPT. OPERATORS 149 TRAFFIC CONTROL OPERATORS 187 OVERTIME 201 SOCIAL SECURITY 204 STATE RETIREMENT 206 LIFE INSURANCE 207 MEDICAL INSURANCE 212 EMPLOYER MEDICARE 320 DUES & MEMBERSHIP 322 DRUG TESTING 330 OPERATING LEASE PAYMENT 336 R & M SERVEQUIPMENT 349 PRINTING STATIONERY FORMS 356 TUITION 399 OTHER CONTRACTED SERVICES 415 ELECTRICITY | * * * * * * * * * | 4,521.88 5,634.11 4,743.71 38.92 902.13 2,064.53 22.00 2,618.98 210.98 | \$ \$ \$ \$ \$ \$ \$ \$ \$ | 4,345.90 5,414.20 4,520.95 0.29 845.88 1,973.68 22.00 2,618.98 197.84 | \$\$ \$\$\$\$\$ \$ | 5,368.00 4,644.00 848.48 1,979.10 22.00 2,618.98 198.44 395.00 | \$ \$ \$ \$ \$ \$ | 13,176.36 16,416.31 13,908.66 39.21 2,596.49 6,017.31 66.00 7,856.94 607.26 |
| 429 INSTRUCTIONAL MATERIALS 443 ROAD SIGNS 446 SMALL TOOLS | | | \$ | 2,629.66 679.00 | \$ \$ \$ | | \$ \$ \$ | 5,071.92 - 4,106.00 109.43 |

| 451 UNIFORMS 499 OTHER SUPPLIES & MATERIALS | \$ | 164.31 | \$ | 732.19 | \$ | 332.87 | \$ \$ | - 1,229.37 |
|---|-----------------|---|-------------------------------|---|-------------------|--|--|---|
| TOTAL 63600 | \$ | 20,921.55 | \$ | 23,980.57 | \$ | 26,694.14 | \$ | 71,596.26 |
| OTHER CHARGES - 65000 | | | | | | | | |
| 307 COMMUNICATIONS | \$ | 11.10 | \$ | 697.52 | \$ | 262.79 | \$ | 971.41 |
| 333 LICENSES 399 OTHER CONTRACTED SERVICES | \$ | 6.95 | | | \$ | 6.95 | \$ | - 13.90 |
| 415 ELECTRICITY 434 NATURAL GAS | \$ | 1,520.03 | \$ \$ | 247.45 23.52 | \$ | 1,916.26 28.44 | \$ \$ | 3,683.74 51.96 |
| 454 WATER & SEWER | | | \$ | 487.53 | \$ | 496.04 | \$ | 983.57 |
| 502 BLDG. & CONTENTS INSURANCE 504 INDIRECT COSTS | | | \$ \$ | 220,851.26 2,692.98 | | | \$ \$ | 220,851.26 2,692.98 |
| 506 LIABILITY INSURANCE 508 PREM. CORPORATE SURETY BONDS | | | | | | | \$ \$ | - |
| 510 TRUSTEES COMMISSION 513 WORKMANS COMP. INSURANCE | \$ | 3,726.61 | \$ | 3,284.47 | \$ | 3,177.88 | \$ \$ | 10,188.96 - |
| 515 LIABILITY CLAIMS | | | | | | | \$ | |
| TOTAL - 65000 | \$ | 5,264.69 | \$ | 228,284.73 | \$ | 5,888.36 | \$ | 239,437.78 |
| | | | | | | | | |
| EMPLOYEE BENEFITS - 66000 | | | | | | | | |
| 207 HEALTH INSURANCE 399 OTHER CONTRACTED SERVICES | \$ | 47.02 | \$ | 47.02 | \$ | 3,918.35 | \$ \$ | 4,012.39 - |
| 210 UNEMPLOYMENT COMPENSATION | | | | | | | \$ | - |
| TOTAL 66000 | \$ | 47.02 | \$ | 47.02 | \$ | 3,918.35 | \$ | 4,012.39 |
| CAPITAL OUTLAY - 68000 | | | | | | | | |
| 321 ENGINEERING SERVICES | | | | | | | \$ | - |
| 330 LEASE PURCHASES 399 OTHER CONTRACTED SERVICES | | | | | | | \$ \$ | - |
| 705 BRIDGE CONSTRUCTION 706 BUILDING CONSTRUCTION | | | \$ | 3,476.00 | | | \$ \$ | 3,476.00 - |
| 707 BUILDING IMPROVEMENTS 708 COMMUNICATION EQUIPMENT | | | \$ | 1,711.50 | | | \$ \$ | 1,711.50 - |
| 709 DATA PROCESSING EQUIPT. 711 FURNITURE & FIXTURES | | | \$ | 328.19 | \$ | 694.62 | \$ | 694.62 328.19 |
| 712 HEATING & AIR COND. EQUIPT. 713 HIGHWAY CONSTRUCTION | | | Ψ | 020.10 | | | \$ | - |
| 713 HIGHWAY CONSTRUCTION 714 HIGHWAY EQUIPMENT | | | Φ | 2 220 02 | | | | 2 220 02 |
| | | | \$ | 2,238.02 | | | \$ \$ | 2,238.02 - |
| 718 MOTOR VEHICLES 719 OFFICE EQUIPMENT | | | \$ | 2,238.02 | | | \$ \$ \$ | 2,238.02 - - - |
| 718 MOTOR VEHICLES | | | \$ | 2,238.02 | \$ | 222,528.03 | \$ \$ \$ \$ | 2,238.02 - - - - - 222,528.03 |
| 718 MOTOR VEHICLES 719 OFFICE EQUIPMENT 723 RIGHT OF WAY | \$ | 620.55 | \$ | 2,238.02 2,267.51 | \$ | • | \$ \$ \$ \$ | - - - |
| 718 MOTOR VEHICLES 719 OFFICE EQUIPMENT 723 RIGHT OF WAY 726 STATE AID PROJECTS | \$ \$ | | | 2,267.51 | \$ | • | \$ \$ \$ \$ \$ \$ \$ \$ | - - - - 222,528.03 |
| 718 MOTOR VEHICLES 719 OFFICE EQUIPMENT 723 RIGHT OF WAY 726 STATE AID PROJECTS 790 OTHER EQUIPMENT TOTAL 68000 21100 ACCCOUNTS PAYABLE | | | \$ \$ | 2,267.51 | \$ | 2,494.00 | \$\$\$\$\$\$\$\$\$\$\$\$\$ | - - - 222,528.03 5,382.06 |
| 718 MOTOR VEHICLES 719 OFFICE EQUIPMENT 723 RIGHT OF WAY 726 STATE AID PROJECTS 790 OTHER EQUIPMENT TOTAL 68000 21100 ACCCOUNTS PAYABLE 21200 ACCRUED PAYROLL 21410 CONTRACTS PAYABLE | \$ | 620.55 150,056.62 | \$ \$ | 2,267.51 10,021.22 2,134.24 | \$ | 2,494.00 | \$ \$ \$ \$ \$ \$ \$ \$ \$ | 222,528.03 5,382.06 236,358.42 152,190.86 |
| 718 MOTOR VEHICLES 719 OFFICE EQUIPMENT 723 RIGHT OF WAY 726 STATE AID PROJECTS 790 OTHER EQUIPMENT TOTAL 68000 21100 ACCCOUNTS PAYABLE 21200 ACCRUED PAYROLL | \$ | 620.55 | \$ \$ | 2,267.51 10,021.22 | \$ | 2,494.00 | \$\$\$\$\$\$\$\$\$\$\$\$\$ | 222,528.03 5,382.06 236,358.42 |
| 718 MOTOR VEHICLES 719 OFFICE EQUIPMENT 723 RIGHT OF WAY 726 STATE AID PROJECTS 790 OTHER EQUIPMENT TOTAL 68000 21100 ACCCOUNTS PAYABLE 21200 ACCRUED PAYROLL 21410 CONTRACTS PAYABLE | \$ | 620.55 150,056.62 | \$ \$ | 2,267.51 10,021.22 2,134.24 | \$ | 2,494.00 | \$\$\$\$\$\$\$\$\$\$\$\$\$ | 222,528.03 5,382.06 236,358.42 152,190.86 |
| 718 MOTOR VEHICLES 719 OFFICE EQUIPMENT 723 RIGHT OF WAY 726 STATE AID PROJECTS 790 OTHER EQUIPMENT TOTAL 68000 21100 ACCCOUNTS PAYABLE 21200 ACCRUED PAYROLL 21410 CONTRACTS PAYABLE TOTAL ACCRUALS 21310 INCOME TAX | \$ \$ | 620.55 150,056.62 150,056.62 (32,288.59) | \$ \$ \$ | 2,267.51 10,021.22 2,134.24 2,134.24 (21,752.87) | \$ \$ \$ | 2,494.00 225,716.65 - (21,801.37) | \$\$\$\$\$\$\$\$\$\$\$\$\$\$\$\$\$\$ | 222,528.03 5,382.06 236,358.42 152,190.86 |
| 718 MOTOR VEHICLES 719 OFFICE EQUIPMENT 723 RIGHT OF WAY 726 STATE AID PROJECTS 790 OTHER EQUIPMENT TOTAL 68000 21100 ACCCOUNTS PAYABLE 21200 ACCRUED PAYROLL 21410 CONTRACTS PAYABLE TOTAL ACCRUALS | \$ \$ | 620.55 150,056.62 150,056.62 | \$ \$ \$ \$ \$ \$ \$ \$ \$ \$ | 2,267.51 10,021.22 2,134.24 2,134.24 (21,752.87) (11,854.63) (2,772.44) | \$ \$ \$\$ | 2,494.00 225,716.65 - (21,801.37) (12,021.61) | \$ | 222,528.03 5,382.06 236,358.42 152,190.86 - 152,190.86 (75,842.83) (41,648.70) (9,740.53) |

| TOTAL PAID TOTAL EXPENDITURES | \$ \$ | 79,778.91 526,300.01 | | 59,462.71 891,468.77 | | 59,935.12 692,695.63 | | • |
|--|----------|-------------------------|----|-------------------------|----|-------------------------|----------|-----------------------|
| 21349 CLARKSVILLE ATHLETIC CLUB | \$ | 80.00 | | 80.00 | \$ | 80.00 | \$ | 240.00 |
| 21391 ON SITE MEDICAL | _ | | | | | | | |
| 21349-196 TSAC-FSA | \$ | 250.00 | \$ | 250.00 | \$ | 250.00 | \$ | 750.00 |
| 21390-268 UNIFORMS | \$ | 470.31 | | 349.00 | - | 380.80 | \$ | 1,200.11 |
| 21390-096 CHRISTMAS CLUB | | | | | | | \$ | - |
| 21390 UNITED WAY | \$ | 60.00 | \$ | 40.00 | \$ | 40.00 | \$ | 140.00 |
| 21360 GARNISHMENTS | \$ | 4,603.76 | | 3,211.15 | \$ | 3,211.15 | | 11,026.06 |
| 21353 PRINCIPAL | \$ | 105.00 | | 70.00 | \$ | 70.00 | \$ | 245.00 |
| 21353 GREAT WEST | | | | | | | \$ | - |
| 21352 PRINCIPAL | \$ | 2,896.67 | \$ | 2,131.60 | - | | \$ | 7,144.91 |
| 21352 GREAT WEST | \$ | 503.34 | | 360.56 | \$ | 385.56 | \$ | 1,249.46 |
| 21351 PEBSCO | | | | | - | | \$ | |
| 21349-246 VISION | \$ | 427.90 | \$ | 431.44 | | | | 1,301.90 |
| 21349-035 LEGAL SHIELD | \$ | 103.60 | \$ | 103.60 | - | 103.60 | | 310.80 |
| 21348 RELIANCE | | 40.50 | \$ | 40.50 | | 34.50 | | 115.50 |
| 21347 VOLUNTEER | \$ \$ | 1,819.00 | \$ | 1,565.90 | | 1,439.86 | | 4,824.76 |
| 21346 DENTAL | \$ | 2,797.44 | | 2,935.08 | | 3,027.60 | - | 8,760.12 |
| 21345 COLONIAL LIFE | \$ | 2,097.86 | \$ | 2,367.66 | \$ | 2,367.66 | \$ | 6,833.18 |
| 21344 LIFE INSURANCE | | | | | | | \$ | - |
| 21343 CANCER INSURANCE | | | | | | | э \$ | <u>-</u> |
| 21342 ACCIDENT INSURANCE | Ψ | 0,000.82 | Ψ | J, 140.20 | Ψ | ə,JJU.00 | \$ | ∠1,0UZ.ŏŏ |
| 21341 HEALTH INSURANCE | \$ | 9,305.92 | | 9,146.28 | | | Э \$ | 9,740.53 27,802.88 |
| 21325 MEDICARE | \$ \$ | 4,156.56 | | | | 12,021.61 2,811.53 | \$ \$ | 41,648.70 |
| 21320 SOCIAL SECURITY | \$ \$ | 32,288.59 17,772.46 | | | | 21,801.37 | | 75,842.83 |
| 21310 INCOME TAX | æ | 22 200 50 | æ | 24 750 07 | • | 04.004.07 | _ | 75 040 00 |
| PAID | | | | | | | | |
| TOTAL ACCRUALS | \$ | (83,861.35) | \$ | (62,171.79) | \$ | (62,702.69) | \$ | (208,735.83) |
| 21349 CLARKSVILLE ATHLETIC CLUB | \$ | (80.00) | \$ | (80.00) | \$ | (80.00) | \$ | (240.00) |
| 21391 ON SITE MEDICAL | | | | | | · | \$ | - |
| 21349-196 TSAC-FSA | \$ | (250.00) | \$ | (250.00) | \$ | | | (750.00) |
| 21390-268 UNIFORMS | \$ | (517.75) | \$ | (368.08) | | , | | (1,264.20) |
| 21390-096 CHRISTMAS CLUB | \$ | (4,035.00) | | (2,690.00) | | • | | (9,495.00) |
| 21390 UNITED WAY | \$ | (60.00) | | (40.00) | | • • • | | (140.00) |
| 21360 GARNISHMENTS | \$ | (4,603.76) | | (3,211.15) | | | | (11,026.06) |
| 21353 PRINCIPAL | \$ | (105.00) | \$ | (70.00) | \$ | (70.00) | • | (245.00) |
| 21353 GREAT WEST | • | (=,===.,, | • | (2,101.00) | ۳ | (2,110.04) | \$ | (1,144.51) |
| 21352 PRINCIPAL | \$ | (2,896.67) | | (2,131.60) | | , , | | (7,144.91) |
| 21352 GREAT WEST | \$ | (503.34) | \$ | (360.56) | \$ | (385.56) | \$ | - (1,249.46) |
| 21351 PEBSCO | Ψ | (427.90) | Φ | (431.44) | Φ | (442.56) | _ | (1,301.90) |
| 21349-246 VISION | \$ \$ | (103.60) (427.90) | | (103.60) (431.44) | | (103.60) | | (310.80) |
| 21348 RELIANCE 21349-035 LEGAL SHIELD | \$ \$ | (40.50) | | (40.50) | | , , | | (115.50) |
| 21347 VOLUNTEER 21348 RELIANCE | \$ | (1,819.00) | | (1,565.90) | | , , , | | (4,824.76) |
| 21346 DENTAL | \$ | (2,797.44) | | (2,935.08) | | • • • | | (8,760.12) |
| 21345 COLONIAL LIFE | \$ | (2,097.86) | | (2,367.66) | | , , | | (6,833.18) |
| 21344 LIFE INSURANCE | _ | /A AA | | . | _ | | \$ | - |
| 21343 CANCER INSURANCE | | | | | | | \$ | - |
| 21342 ACCIDENT INSURANCE | | | | | | | \$ | - |
| 24242 ACCIDENT INCLIDANCE | | | | | | | | |

\$2,849,870.49

BANK BALANCE AS OF SEPTEMBER 30, 2015

TO THE HONORABLE COURT OF MONTGOMERY COUNTY

CLARKSVILLE, TENNESSEE

I RESPECTFULLY SUBMIT THE FOLLOWING REPORT SHOWING THE RECEIPTS AND DISBURSEMENTS OF THE ROAD DAMAGE FUND FOR THE QUARTER ENDING SEPT, 30,2015

| BEGINNING BANK BALANCE | | | | | | |
|---|------------------------------------|------------|--|--|--|--|
| DEPOSITS Jul-15 | | | | | | |
| BRIAN TAYLOR JIM THOMAS CONST. | \$515.00 \$250.00 | | | | | |
| DUNCAN & DUNCAN CONST. BRIAN PROCTOR PAUL KRUECKEBERG | \$250.00 \$250.00 \$500.00 | | | | | |
| NORCO CHRIS BLACKWELL | \$500.00 \$500.00 | | | | | |
| LAKE WILLIAMS CONST. MARTY DARNELL STEPHEN BAILEY | \$500.00 \$250.00 \$250.00 | | | | | |
| REDA HOME BUILDERS DON DUNCAN | \$250.00 \$250.00 | | | | | |
| CHRIS BLACKWELL LARRY MCINTOSH MIKE ATKINS | \$500.00 \$500.00 \$500.00 | | | | | |
| CHRIS BLACKWELL CHAD CHOATE | \$250.00 \$500.00 | | | | | |
| JAKE WELCH MAYNARD CONST. JIM THOMAS CONST. | \$750.00 \$750.00 \$250.00 | | | | | |
| HALLIDAY BUILDERS HAWKINS HOMES | \$250.00 \$515.00 | | | | | |
| TOTAL DEPOSITS JULY 2015 | | \$9,030.00 | | | | |
| DEPOSITS Aug-15 | | | | | | |
| REDA HOME BUILDERS BILL MACE | \$250.00 \$250.00 | | | | | |
| ERIC BLACKWELL CHRIS BLACKWELL CRABBE CONST. | \$250.00 \$1,000.00 \$250.00 | | | | | |
| McCALL CONTRACTING MARTY DARNELL | \$250.00 \$500.00 | | | | | |
| PAUL CARTER REDA HOME BUILDERS RANDY ALBERT | \$250.00 \$750.00 \$500.00 | | | | | |
| PRECISION CONST. ROSS CREEK BUILDERS | \$250.00 \$250.00 | | | | | |
| DOUG NAIL CHRIS BLACKWELL REDA HOME BUILDERS | \$250.00 \$1,250.00 \$500.00 | | | | | |
| JAMIE P MILAM HAWKINS HOMES | \$500.00 \$250.00 | | | | | |
| CHRIS TRAVIS PAUL KRUECKEBERG VICTOR MINOR | \$250.00 \$250.00 \$250.00 | | | | | |
| TISH MANNING TRAVIS CARDWELL | \$250.00 \$250.00 | | | | | |

\$8,750.00

TOTOL DEPOSITS AUGUST 2015

DEPOSITS SEPTEMBER 2015

| BIRCHWOOD CONST | \$500.00 |
|------------------------------------|------------------------|
| PELHAM CONST. | \$250.00 |
| DUNCAN & DUNCAN | \$250.00 |
| REX HAWKINS | \$250.00 |
| ROSS CREEK BUILDERS | \$500.00 |
| MARGARET TOTIN | \$500.00 |
| HERALD & PHILLIPS | \$750.00 |
| CHRIS BLACKWELL | \$250.00 |
| REDA HOME BUILDERS | \$500.00 |
| PROVIDENCE BUILDERS | \$250.00 |
| MARTY DARNELL | \$250.00 |
| CHRIS BLACKWELL | \$500.00 |
| JIM THOMAS | \$750.00 |
| BRICE SMITH | \$515.00 |
| CRABBE CONST. | \$250.00 |
| | |
| | |
| REDA HOME BUILDERS CHRIS BLACKWELL | \$250.00 \$1,000.00 |

TOTAL DEPOSITS SEPTEMBER 2015

\$10,515.00

REFUNDS Jul-15

| KATHRYN MINNIEHEM | \$500.00 |
|------------------------|------------|
| ARCHER CENTURION | \$250.00 |
| CLIFFORD WEST | \$250.00 |
| NORCO | \$750.00 |
| BLACKPATCH DEVELOPMENT | \$250.00 |
| PAUL KRUECKEBERG | \$250.00 |
| CRABBE CONST. | \$2,000.00 |
| ERIC BLACKWELL | \$250.00 |
| CHRIS BLACKWELL | \$2,015.00 |
| MARCO HERNANDEZ | \$250.00 |
| JAMES PELHAM | \$250.00 |
| ROBERT TOMLINSON | \$250.00 |
| REDA HOME BUILDERS | \$1,500.00 |
| BRUCE SAUNDERS | \$515.00 |
| MAYNARD CONST. | \$1,750.00 |
| | • • • |

TOTAL REFUNDS JULY 2015

\$11,030.00

REFUNDS AUGUST 2015

| REX HAWKINS \$250.00 HALLIDAY BUILDERS \$500.00 QUALITY BUILDERS \$500.00 JIM THOMAS CONST. \$750.00 THE HALLIDAY COMPANY \$1,000.00 MARVIN HERALD \$1,000.00 MIKE ATKINS \$500.00 MOORE CONST. \$500.00 BUILDING SOLUTIONS BY \$250.00 CAMCOR HOMES \$250.00 EDWARD C BURCHETT \$500.00 RICKY REDA \$250.00 STEVE GAMBILL \$515.00 CHRIS BLACKWELL \$1,250.00 CRAIG GALLIVAN \$500.00 ANTHONY DALEY \$250.00 | | |
|---|---------------------------------------|---------------------------------------|
| QUALITY BUILDERS \$500.00 JIM THOMAS CONST. \$750.00 THE HALLIDAY COMPANY \$1,000.00 MARVIN HERALD \$1,000.00 MIKE ATKINS \$500.00 MOORE CONST. \$500.00 BUILDING SOLUTIONS BY \$250.00 CAMCOR HOMES \$250.00 EDWARD C BURCHETT \$500.00 RICKY REDA \$250.00 STEVE GAMBILL \$515.00 CHRIS BLACKWELL \$1,250.00 CRAIG GALLIVAN \$500.00 | REX HAWKINS | \$250.00 |
| JIM THOMAS CONST. \$750.00 THE HALLIDAY COMPANY \$1,000.00 MARVIN HERALD \$1,000.00 MIKE ATKINS \$500.00 MOORE CONST. \$500.00 BUILDING SOLUTIONS BY \$250.00 CAMCOR HOMES \$250.00 EDWARD C BURCHETT \$500.00 RICKY REDA \$250.00 STEVE GAMBILL \$515.00 CHRIS BLACKWELL \$1,250.00 CRAIG GALLIVAN \$500.00 | HALLIDAY BUILDERS | \$500.00 |
| THE HALLIDAY COMPANY \$1,000.00 MARVIN HERALD \$1,000.00 MIKE ATKINS \$500.00 MOORE CONST. \$500.00 BUILDING SOLUTIONS BY \$250.00 CAMCOR HOMES \$250.00 EDWARD C BURCHETT \$500.00 RICKY REDA \$250.00 STEVE GAMBILL \$515.00 CHRIS BLACKWELL \$1,250.00 CRAIG GALLIVAN \$500.00 | QUALITY BUILDERS | \$500.00 |
| THE HALLIDAY COMPANY \$1,000.00 MARVIN HERALD \$1,000.00 MIKE ATKINS \$500.00 MOORE CONST. \$500.00 BUILDING SOLUTIONS BY \$250.00 CAMCOR HOMES \$250.00 EDWARD C BURCHETT \$500.00 RICKY REDA \$250.00 STEVE GAMBILL \$515.00 CHRIS BLACKWELL \$1,250.00 CRAIG GALLIVAN \$500.00 | JIM THOMAS CONST. | \$750.00 |
| MARVIN HERALD \$1,000.00 MIKE ATKINS \$500.00 MOORE CONST. \$500.00 BUILDING SOLUTIONS BY \$250.00 CAMCOR HOMES \$250.00 EDWARD C BURCHETT \$500.00 RICKY REDA \$250.00 STEVE GAMBILL \$515.00 CHRIS BLACKWELL \$1,250.00 CRAIG GALLIVAN \$500.00 | THE HALLIDAY COMPANY | |
| MIKE ATKINS \$500.00 MOORE CONST. \$500.00 BUILDING SOLUTIONS BY \$250.00 CAMCOR HOMES \$250.00 EDWARD C BURCHETT \$500.00 RICKY REDA \$250.00 STEVE GAMBILL \$515.00 CHRIS BLACKWELL \$1,250.00 CRAIG GALLIVAN \$500.00 | MARVIN HERALD | · • |
| MOORE CONST. \$500.00 BUILDING SOLUTIONS BY \$250.00 CAMCOR HOMES \$250.00 EDWARD C BURCHETT \$500.00 RICKY REDA \$250.00 STEVE GAMBILL \$515.00 CHRIS BLACKWELL \$1,250.00 CRAIG GALLIVAN \$500.00 | MIKE ATKINS | · · · · · · · · · · · · · · · · · · · |
| BUILDING SOLUTIONS BY \$250.00 CAMCOR HOMES \$250.00 EDWARD C BURCHETT \$500.00 RICKY REDA \$250.00 STEVE GAMBILL \$515.00 CHRIS BLACKWELL \$1,250.00 CRAIG GALLIVAN \$500.00 | MOORE CONST. | , |
| CAMCOR HOMES \$250.00 EDWARD C BURCHETT \$500.00 RICKY REDA \$250.00 STEVE GAMBILL \$515.00 CHRIS BLACKWELL \$1,250.00 CRAIG GALLIVAN \$500.00 | BUILDING SOLUTIONS BY | • |
| EDWARD C BURCHETT \$500.00 RICKY REDA \$250.00 STEVE GAMBILL \$515.00 CHRIS BLACKWELL \$1,250.00 CRAIG GALLIVAN \$500.00 | | • • |
| RICKY REDA \$250.00 STEVE GAMBILL \$515.00 CHRIS BLACKWELL \$1,250.00 CRAIG GALLIVAN \$500.00 | EDWARD C BURCHETT | · |
| STEVE GAMBILL \$515.00 CHRIS BLACKWELL \$1,250.00 CRAIG GALLIVAN \$500.00 | | ****** |
| CHRIS BLACKWELL \$1,250.00 CRAIG GALLIVAN \$500.00 | STEVE GAMBILI | |
| CRAIG GALLIVAN \$500.00 | | • |
| \$300.00 | · · · · · · · · · · · · · · · · · · · | · · · · · · · · · · · · · · · · · · · |
| ANTHUNT DALEY \$250.00 | | • |
| | ANTHUNT DALEY | \$250.00 |

REFUNDS SEPTEMBER 2015

| DON DUNCAN | \$750.00 |
|-------------------|------------|
| RICKY REDA | \$250.00 |
| ERIC BLACKWELL | \$250.00 |
| JOHNNY HOGG | \$250.00 |
| PAUL KRUECEBERG | \$250.00 |
| DONNIE MITCHELL | \$250.00 |
| JAMES PELHAM | \$250.00 |
| HERALD & PHILLIPS | \$250.00 |
| BIRCHWOOD CONST. | \$500.00 |
| ROBERT REYNOLDS | \$550.00 |
| KEVIN GRIFFEY | \$250.00 |
| JERRY HARWELL | \$250.00 |
| BRM HOMES | \$250.00 |
| HAWKINS HOMES | \$500.00 |
| BLAINE THOMPSON | \$250.00 |
| JERRY G AKINS | \$515.00 |
| ERIC HUNEYCUTT | \$750.00 |
| CHRIS BLACKWELL | \$3,000.00 |
| | |

TOTAL REFUNDS SEPTEMBER 2015

\$9,315.00

ENDING BANK BALANCE SEPTEMBER 30, 2015

\$87,005.00

NOVEMBER 9, 2015

MONTGOMERY COUNTY BOARD OF HEALTH

Deferred until December - still waiting on nominations from the state boards

COUNTY MAYOR NOMINATIONS

NOVEMBER 9, 2015

COMMUNITY CORRECTIONS ADVISORY BOARD

2 & 3-yr terms

Commissioner Garland Johnson has been filling an unexpired term and is now eligible to serve his first full three-year term to expire November, 2018.

Debbie Vance (State Parole Officer) is nominated to serve another two-year term to expire November, 2017.

Mary Davila (non-profit agency for Montgomery County), is nominated to serve another two-year term to expire November, 2017.

Gary Kenney (non-profit agency for Montgomery County), is nominated to serve another two-year term to expire November, 2017.

Tony Eldridge (private citizen for Montgomery County), is nominated to serve another two-year term to expire November, 2017.

Patrice Hannah (private citizen for Montgomery County), is nominated to serve another two-year term to expire November, 2017.

Beka Murdock (private citizen for Robertson County), is nominated to serve another twoyear term to expire November, 2017.

E911 EMERGENCY COMMUNICATION DISTRICT BOARD

4-yr term

Deferred until December

JUDICIAL COMMISSIONER

1-yr term

John Dennis Bushnell nominated to replace Alesia Gladden for a one-year term to expire November, 2016.

VETERANS SERVICE ORGANIZATION

4-yr term

Commissioner Robert Nichols nominated to serve another four-year term to expire November, 2019.

Commissioner John Genis nominated to serve another four-year term to expire November, 2019.

Mayor Nominations

On Motion to Adopt by Commissioner Gannon, seconded by Commissioner Butts, the foregoing Mayor Nominations were Approved by the following roll call vote:

| District | Commissioner | Vote | District | Commissioner | Vote | District | Commissioner | Vote |
|----------|----------------|------|----------|-----------------|------|----------|---------------------|------|
| 1 | John M. Gannon | Y | 8 | Ron J. Sokol | Y | 15 | David Harper | Y |
| 2 | Charles Keene | Y | 9 | John M. Genis | A | 16 | Wallace Redd | Y |
| 3 | Ed Baggett | Y | 10 | Martha Brockman | Y | 17 | Jason A. Hodges | Y |
| 4 | Mark Riggins | Y | 11 | Joe L. Creek | Y | 18 | Monroe Gildersleeve | Y |
| 5 | Robert Gibbs | Y | 12 | Robert Nichols | A | 19 | Garland Johnson | Y |
| 6 | Arnold Hodges | Y | 13 | Audrey Tooley | Y | 20 | Jerry Allbert | Y |
| 7 | Brandon Butts | Y | 14 | Tommy Vallejos | Y | 21 | Larry Rocconi | Y |

Ayes - 19 Abstentions - 2 Noes - 0

ABSENT: None